	1	Deleted:
·		
SBC MIDWEST PERFORMANCE MEASUREMENT USER GUIDE		
	- , }	Deleted: 0d
Version 2.5	-/- +	Formatted [1]
-		
Redlined Version 2.0d for 2005 6MR Agreed-To Changes Implemented	_ ,{	Formatted [2]
Thru February 2005.	<i>/</i>	Formatted [3]
		Style Definition [4]

Table of Contents

Pro Ordonino	/Ordering	5	Deleted: 12
11	Average Response Time for Manual Loop Make-Up Information		Deleted: 14
1.3	Accuracy of Actual Loop Makeup Information Provided for DSL Orders.		Deleted: 20
1.3 2	Percent Pre-Ordering Responses Received within "X" seconds		,′ /
<u>2. </u>	OSS Interface Availability.	13 //	Deleted: 22
5	Percent Firm Order Confirmations (FOCs) Returned Within "X" Hours/Days	15 //	Deleted: 23
7.1	Percent Mechanized Completions Sent/Made Available Within One Day Of Work Completion	22	/ Deleted: 26
9.	Percent Rejects		Deleted: 27
10.	Percent Rejects Returned Within "X" Hours	25 / /	Deleted: 29
12.	Mechanized Provisioning Accuracy	28	Deleted: 29
13.	Order Process Percent Flow Through	29 / /	Deleted: 30
13.1	Total Order Process Percent Flow Through	31,	Deleted: 34
MI 2.	Percentage of Orders Given Jeopardy Notices Within 24 Hours of the Due Date	32,	Deleted: 36
MI 11.	Average Interface Outage Notification		/
MI 13.	Percent Mechanized Line Loss Notifications Returned Within One Day Of Work Completion		Deleted: 40
CLEC WI 1	Average Delay in Original FOCs Due Dates Due to Delay Notices (Issue F)		Deleted: 41
CLEC WI 6	FMOD Process: Percent Form A Received Within the Interval Ordered by the Commission		Deleted: 42
CLEC WI 7	FMOD Process: Percent Forms B, C, D, and E Received Within 72 Hours of Form A		Deleted: 43
CLEC WI 8	FMOD Process: Form B - Percent FOC with New Due Date Returned Within 24 Hours		
CLEC WI 9	FMOD Process: Percent Form C Quote Returned Within the Interval Ordered by the Commission	<u>46,</u>	Deleted: 44
***		4-	Deleted: 45
lling			Deleted: 45
15.	Percent of Accurate and Complete Formatted Mechanized Bills Via EDI or BDT		Deleted: 46
16.	Percent of Usage Records Transmitted Correctly		
17	Billing Completeness		Deleted: 47
17.1	Post to Bill Notification Timeliness		- Deleted: 48
18.	Billing Timeliness (Wholesale Bill)	52,	- Deleted: 49
<u>19.</u>	Daily Usage Feed Timeliness		Deleted: 50
126.	Bill Accuracy		
CLEC BLG-3	Percent of Billing Claim Resolution Notifications Sent/Made Available within 30 Business Days	394	Deleted: 53
:	a Administrative	61	Deleted: 56
	s Administrative		- Deleted: 58
21.1 22.	Average Time Placed on Hold at LSC		Deleted: 58
<u>22.</u> 22.1	Mechanized Customer Production Support Center (MCPSC) Grade Of Service (GOS)		Deleted: 59
24.1 24.1	Average Time Placed on Hold at LOC	64	
24.1 25	Local Operations Center (LOC) Grade Of Service (GOS)	65	Deleted: 60
<u>4J.</u>	Local Operations Center (LOC) Grade Of Service (GOS)	03	Deleted: 61
			Deleted: 62

March 17, 2006 Page 1 of 216

			,	Deleted:
			/	
	V	`		
	CDC AUDWECT DED CODA (ANCE ME A CLID EMENT LIGED, CLUD E			
	SBC MIDWEST PERFORMANCE MEASUREMENT USER GUIDE			
		41		Formatted [5]
	Version 2. <u>5</u>			Deleted: 0d
	Redlined Version 2.0d for 2005 6MR Agreed-To Changes Implemented		. ,	Formatted [6]
	Thru February 2005		/-	Formatted [7]
				Deleted: 63
			,	Deleted: 65
Posalo POTS	and UNE Loop and Port Combinations - Provisioning	66	1/	
			11/	Deleted: 67
<u>29.</u> 30.	Percent SBC Midwest Caused Missed Due Dates	<u>68</u> 5/	//	Deleted: 69
35.	Percent Trouble Reports Within 30 Days (I-30) of Installation		/ ,	Deleted: 72
<u>55.</u>	Telectic Frederic Reports Within 50 Days (1 50 for instantation		1	Deleted: 72
Resale POTS	and UNE Loop and Port Combinations - Maintenance	76 .	//	Deleted: 74
37.1	Trouble Report Rate Net of Installation and Repeat Reports		//	Deleted: 76
38.	Percent Missed Repair Commitments		//	Deleted: 78
39.	Receipt To Clear Duration		11	
<u>40.</u>	Percent Out Of Service (OOS) < 24 Hours	82,	//	Deleted: 79
41.	Percent Repeat Reports		1	Deleted: 81
CLEC WI 5	Percentage of protectors not moved after technician visit (Issue O)	<u>86</u> _/	1	Deleted: 82
Dagala Casai	ale and UNE I can and Dout Combinations combined by CDC Midwest (cucled as		/	Deleted: 82
	als and UNE Loop and Port Combinations combined by SBC Midwest (excludes	07	11	Deleted: 84
	ers) - Provisioning		11	Deleted: 86
43.	Average Installation Interval Percent Specials Installations Completed Within Customer Requested Due Date	<u>87</u> _/	11	Deleted: 88
44. 45.	Percent SBC Midwest Caused Missed Due Dates	<u>89</u> 7 	//	
46.	Percent Trouble Reports Within 30 Days (I-30) of Installation	93	11	Deleted: 90
47.	Percent SBC Midwest Missed Due Dates Due To Lack Of Facilities		//	Deleted: 92
<u>49.</u>	Average Delay Days For SBC Midwest Caused Missed Due Dates	97 , .	//	Deleted: 94
<u>50.</u>	Percent SBC Midwest Caused Missed Due Dates > 30 days	99 _¶ _/		Deleted: 96
			, '	Deleted: 96
	als & UNE Loop and Port Combinations combined by SBC Midwest (excludes "Ac		11	Deleted: 98
orders) - Mai	ntenance		12	Deleted: 100
<u>52.</u>	Mean Time To Restore		11	Deleted: 102
53.	Percent Repeat Reports		//;	
54.1	Trouble Report Rate Net of Installation and Repeat Reports	103	/:	Deleted: 102
Unbundled N	letwork Elements (UNEs) - Provisioning	107	//,	Deleted: 106
			//,	Deleted: 108
<u>55.</u> 55.2	Average Installation Interval Average Installation Interval for Loop With LNP	107 _{**} _/	11	Deleted: 111
<u>55.2</u> 56.	Percent Installations Completed Within Customer Requested Due Date	111 y /	//	Deleted: 113
56.1	Percent Installations Completed Within the Customer Requested Due Date for Loop With LNP		14	Deleted: 116
58.	Percent SBC Midwest Caused Missed Due Dates	118.	11	Deleted: 119
59.	Percent Trouble Reports Within 30 Days (I-30) of Installation,		11	
60.	Percent SBC Midwest Missed Due Dates Due To Lack Of Facilities		1	Deleted: 122
62. 63.	Average Delay Days For SBC Midwest Caused Missed Due Dates Percent SBC Midwest Caused Missed Due Dates > 30 days		1	Deleted: 125
05.	FEIGHT SDC WILLWEST CAUSED WIISSED DUE D'AIES > 30 days	<u>13U</u> _	Ć.,	Deleted: 128

Deleted: 128

Deleted: 129

Deleted: 131

Deleted: 132

133

134

March 17, 2006 Page 2 of 216

Percent No Access – UNE Loops Provisioning Percent Facility Modification Orders

WI 1

WI 9

<u>IN 1</u>

CLEC WI 11

			Deleted:	
			/	
	t			
	SBC MIDWEST PERFORMANCE MEASUREMENT USER GUIDE			
	BBC INID WEST TERM ORGANIZATED MEMBERST COER COIDE		Formatted	[8]
	Varion 2.5	4 ~ *	Deleted: 0d	([0]
	Version 2. <mark>5,</mark>		, Polotoui va	
			Formatted	
	Redlined Version 2.0d for 2005 6MR Agreed-To Changes Implemented	* -	Formatted	[9]
	Thru February 2005		Formatted	[[10]
Timberedi.	ad Naturals Elements (UNEs) Maintenance	120	Deleted: 133	
	ed Network Elements (UNEs) - Maintenance		/	
65.1 66.	Trouble Report Rate Net of Installation and Repeat Reports		Deleted: 133	
67.	Mean Time To Restore		Deleted: 136	
68.	Percent Out Of Service (OOS) < "24" Hours	146.	Deleted: 138	
69.	Percent Repeat Reports	147.	Deleted: 141	
WI 2	Percent No Access (Percent of Trouble Reports with No Access) – UNE Loops	150,	Deleted: 142	
_		`.	Deleted: 145	
	nection Trunks		Deleted: 146	
<u>70.</u>	Percentage of Trunk Blockage (Call Blockage)	151,		
70.1	Trunk Blockage Exclusions		Deleted: 146	
71. 73.	Common Transport Trunk Group Blockage	<u> 154</u> 155	Deleted: 148	
75.	Percentage SBC Midwest Caused Missed Due Dates > 30 Days – Interconnection Trunks		Deleted: 149	
76.	Average Trunk Restoration Interval – Interconnection Trunks		Deleted: 150	,
<u>78.</u>	Average Interconnection Trunk Installation Interval	<u> 161, ``</u> ``\	Deleted: 153	
		``	Deleted: 154	
<u>Local Nu</u>	mber Portability (LNP)		Deleted: 156	
91.	Percentage of LNP Only Orders within the Customer Requested Due Date		Deleted: 157	
<u>96.</u>	Percentage Pre-Mature Disconnects for LNP Orders		` \	
97. 98.	Percentage of Time SBC Midwest Applies the 10-digit Trigger Prior to the LNP Order Due Date Percentage LNP Trouble Reports within 30 Days of Installation		Deleted: 157	
99.	Average Delay Days for SBC Midwest Missed Due Dates (For Stand-Alone LNP lines)	168	Deleted: 159	
101.	Percent Out of Service < 60 minutes		Deleted: 160	
		-\	Deleted: 161	
911		. 170 <u>,</u>	Deleted: 162	
102.	Average Time To Clear Errors		Deleted: 163	
<u>104.</u>	Percent of 911 Updates Processed Within the Established Timeline (Facility Based Providers)	<u> 172 </u>	Deleted: 164	
Dolon Co	adult and Dights of Way	174	Deleted: 164	
	anduit and Rights of Way		Deleted: 166	
<u>105.</u>	Percentage of Field Survey Requests Processed Within X Business Days	174	Deleted: 168	
Collocatio	on	178	Deleted: 168	
			>	
107. 109.	Percentage Missed Collocation Due Dates Percent of Requests Processed Within the Established Timelines	<u> 1 / 8</u>	Deleted: 172	
107.	1 cross of requests 110ccosed within the Established Timelines	101 ₄	Deleted: 172	
Directory	Assistance Database	183	Deleted: 174	
110.	Percentage of Updates Completed into the DA Database within 72 Hours for Facility-Based CLECs		Deleted: 176	
112.	Percentage DA Database Accuracy For Manual Updates for Facility-Based CLECs		Deleted: 176	
113	Percentage of Electronic Undates that Flow Through the Undate Process Without Manual Intervention		Dolotod, 170	$\overline{}$

Deleted: 179

Deleted: 181

March 17, 2006 Page 3 of 216

Coordinated Conversions....

Sent/Made Available Within One Day Of Work Completion . 20¶ (... [11]

... [11]

March 17, 2006 Page 4 of 216

SBC MIDWEST PERFORMANCE MEASUREMENT USER GUIDE

Version 2.5

Formatted: Indent: Left: 228 pt, First line: 24 pt, Space After: 0 pt

Deleted: 0d

Formatted: Font: 14 pt, Bold

Formatted: Indent: Left: 108 pt, Space After: 0 pt

Redlined Version 2.0d for 2005 6MR Agreed-To Changes Implemented Thru February 2005

Pre-Ordering/Ordering

1.1 Average Response Time for Manual Loop Make-Up Information

Definition:

The average time required to provide manual loop qualification for DSL capable loops measured in business days.

Exclusions:

- Manual request for loop makeup information not initiated by the CLEC
- Weekends and Holidays,

Business Rules:

The time starts when a request is received from the CLEC and ends when the information on the loop qualification has been made available to the CLEC.

Levels of Disaggregation:

• None

Calculation:

 Σ (Date and Time the Loop Qualification is made available to CLEC – Date and Time the CLEC request is received) \div Total loop qualifications

Report Structure:

Reported for -

- CLEC
- All CLECs
- SBC Midwest Affiliate

Measurement Type:

IL/IN/MI/WI OH
Tier 1 Remedied Low
Tier 2 Remedied Med

Benchmark:

• 2 Business Days

Deleted: . However, manual loop makeup requests initiated by the LSC as part of the ordering process when no mechanized loop qualification data is available will be included.

Deleted: ¶

For Manual requests for Loop Makeup Information initiated by the LSC as part of the ordering process, the start date and time is the receipt date and time of the good LSR. The end date and time is when the loop makeup information is available in the Loop Qual system.

March 17, 2006 Page 5 of 216

1.3 Accuracy of Actual Loop Makeup Information Provided for DSL Orders

Definition:

The percent of DSL orders provisioned based upon accurate information from an SBC Midwest loop qualification response for four categories: loop length, bridge, load, repeaters. Note that the only Loop Qualification restriction on YZP/AS IS orders is Loop Length. Therefore, the YZP/AS IS Level of Disaggregation below will only measure the accuracy of LMU for Loop Length. The other three categories will be reported for Diagnostic purposes. Identification of incorrect loop qualification response will be described in the Business Rule section below.

Exclusions:

• None

Business Rules:

This measure assesses whether SBC Midwest is able to provide a loop in response to a CLEC order that, based upon the loop qualification information provided by SBC Midwest in response to the CLEC request, correctly reflects the specifications communicated on the Loop Qualification response.

Outlined below is what will count as an inaccurate record in each criteria:

Loop Length:

o YZP/AS IS:

If Loop Makeup information says that the loop length is within YZP parameters (<17.5 kft), however the Loop is discovered to be outside of the parameters, SBC will count this Loop Makeup as inaccurate.

Standard Ordering (Non YZP/AS IS):

When there is a published Loop Length specification as it pertains to either SPEC code or product availability, if the inaccurate record shows loop length within the published specification, when in reality they are not, SBC will consider this an inaccurate LMU.

• Bridge/Load/Repeater:

o YZP/AS IS:

If, during the YZP/AS IS trouble process, Load or Repeaters are discovered that were not accurately reflected in Loop Qualification at that time, SBC will consider such record inaccurate. If, during the YZP/AS IS trouble process, Bridge Tap is found to be excessive that was not Excessive in Loop Makeup at that time, SBC will consider such record inaccurate.

Deleted: Circuits that require conditioning if originally ordered YZP or 'AS IS' based on accurate loop makeup information.¶

Space After: 0 pt

From the Reject Message disaggregation exclude orders that receive an FMOD Form B or Form C.

March 17, 2006 Page 6 of 216

SBC MIDWEST PERFORMANCE MEASUREMENT USER GUIDE

Version 2.5

Redlined Version 2.0d for 2005 6MR Agreed-To Changes Implemented

Formatted: Indent: Left: 228 pt, First line: 24 pt, Space After: 0 pt

Deleted: 0d

Formatted: Font: 14 pt, Bold

Formatted: Indent: Left: 108 pt, Space After: 0 pt

Thru February 2005

o Standard Ordering (Non YZP/AS IS):

If Loop Qualification either shows a Load or Repeater exists when it does not, causing CLEC to update SPEC code, SBC will consider such record inaccurate. If order completes, effect would be CLEC opens trouble ticket. If Loop Qualification either shows a Load or Repeater does not exists when it does, causing CLEC to update SPEC code. If order completes, CLEC would open trouble ticket.

Three activities will identify when an incorrect Loop Makeup was provided to the CLEC that inhibited provisioning of a DSL order:

- 1) A specific jeopardy will be sent (identifying the need for the CLEC to adjust the SPEC code to reflect the LMU of the loop actually available for provisioning),
- 2) An Installation trouble report will be opened (to remedy one of the four categories of loop qualification described above), or
- 3) A subsequent conditioning-only order was required for bridge, load or repeaters.

Included in the denominator are all DSL loop orders completed within the report period, along with all cancelled DSL loop orders for which a jeopardy is returned to CLECs indicating that specifications of the loop available for provisioning does not match the specifications provided on the Loop Qualification response. The numerator will include only those orders that complete without a jeopardy (as described above) being issued, without an installation trouble report (within 30 calendar days of service order completion) requiring conditioning to be added, and without a subsequent conditioning only order being required within 30 calendar days of service order completion.

The disaggregation for DSL orders that received a Reject message for fiber to the curb or PAIR GAIN/DLC found will be measured as follows: The denominator will be DSL orders completed in the reporting month and the numerator will be the DSL orders that were rejected for one of the two reasons noted above.

Levels of Disaggregation:

DSL actual Loop Makeup Information provided:

- Manually
 - Standard Ordering (Non YZP/AS IS)
 - o YZP/AS IS Loop length only
 - o YZP/AS IS-bridge/load/repeaters (Diagnostic only)
- Electronically
 - o Standard Ordering (Non YZP/AS IS)
 - YZP/AS IS Loop length only
 - o YZP/AS IS-bridge/load/repeaters (Diagnostic only)
- DSL Orders that received a Reject Message

March 17, 2006 Page 7 of 216

SBC MIDWEST PERFORMANCE MEASUREMENT USER GUIDE

Version 2.5

Redlined Version 2.0d for 2005 6MR Agreed-To Changes Implemented
Thru February 2005

Thru February 2005

Deleted:

Formatted: Indent: Left: 228 pt,
First line: 24 pt, Space After: 0 pt

Deleted: 0d

Formatted: Formatted: Indent: Left: 108 pt,
Space After: 0 pt

Calculation:

(Number of DSL Loop orders installed without a related installation trouble report requiring conditioning, without a subsequent conditioning-only order, and without issuance of a jeopardy for loop qual data issue and the loop was not found to be too long) \div (Total DSL loop orders completed and DSL loop orders cancelled due to jeopardy for loop qual data) * 100

Report Structure:

Reported for -

- CLEC,
- All CLECs
- SBC Midwest Affiliate

Measurement Type:

	IL/IN/MI/WI	ОН
Tier 1	Remedied	Low
Tier 2	Remedied	Med

Benchmark:

- YZP/AS IS: Parity with SBC Midwest DSL Affiliate
- Standard Ordering (Non-YZP/AS IS): 95% Benchmark
- Tier 1/Tier 2 Diagnostic for the YZP/AS IS-bridge/load/repeater disaggregation.
- % Completed DSL Orders that received a Reject Message: Diagnostic

March 17, 2006 Page 8 of 216

2. Percent Pre-Ordering Responses Received within "X" seconds

Definition:

The percent of responses completed in "X" seconds for pre-order interfaces (WebVerigate, EDI and CORBA).

Exclusions:

None

Business Rules:

Timestamps for the interfaces (WebVerigate, EDI and CORBA) are taken at the SBC Pre-Order Adapter and do not include transmission time through the xRAF or protocol translation times. The clock starts on the date/time when the query is received by the SBC Pre-Order Adapter and stops at the date/time the SBC Pre-Order Adapter passes the response back to the interfacing application (WebVerigate, EDI pre-order or CORBA).

The Time Searched Parameters for the pre-order transactions can be accessed in the following manner:

[1) Go to CLEC Online, 2) Select CLEC handbook, 3) <u>Select Handbook for Illinois, Indiana, Michigan, Ohio, Wisconsin</u>

4) Select OSS, 5) Select Operating Support Systems, 6) Select IL, IN, MI, OH, WI 7) Select Time Searched Parameters.]

The response time is measured only within the published hours of interface availability as posted on the CLEC Online website. This information can be accessed in the following manner:

[1) Go to CLEC Online, 2) Select CLEC Handbook, 3) Select Handbook for Illinois, Indiana, Michigan, Ohio, Wisconsin, 4) Select OSS, 5) Select Operating Hours, 6) Select OSS hours of Operation. (The spreadsheet will show both scheduled availability by Preorder Interfaces and Regional Pre-order functionally (Backend). The hours of operation are the Hours of scheduled availability within the pre-order functionality)].

For the protocol translation response times, interface input times start at the time the interface receives the pre-order query request from the CLEC and the end time is when the connection is made to the SBC Pre-Order Adapter for processing. Interface output times start when the interface receives the response message back from SBC Pre-Order Adapter and the end time is when the message is sent to the CLEC.

Where CLEC accesses SBC Midwest – LEC's systems using a non-SBC required Service Bureau Provider, the measurement of SBC Midwest – LEC's performance shall not include Service Bureau Provider processing, availability or response time.

Deleted:

Deleted: by function

Deleted: Choose a Midwest State

Deleted: 6

Deleted: Choose a Midwest State, 4) Select OSS, 5) Select Operating Hours. (The spreadsheet portion shows the interface hours while the footnote will show the processing hours for each region.)]

March 17, 2006 Page 9 of 216

SBC MIDWEST PERFORMANCE MEASUREMENT USER GUIDE

Version 2.5

Redlined Version 2.0d for 2005 6MR Agreed-To Changes Implemented

Formatted: Indent: Left: 228 pt, First line: 24 pt, Space After: 0 pt

Deleted: 0d

Formatted: Font: 14 pt, Bold

Formatted: Indent: Left: 108 pt, Space After: 0 pt

Levels of Disaggregation:

- Address Verification
- Telephone Number Assignment (includes inquiry, reservation, confirmation and cancellation transactions)
- Customer Service Inquiry (CSI) < = 30 WTNs (Also broken down for Lines as required for DIDs).
- Customer Service Inquiry (CSI) > 30 WTNs/lines

Thru February 2005

- Service Availability
- Service Appointment Scheduling (Due Date)
- Dispatch Required
- PIC
- Actual Loop Makeup Information requested (5 or less loops searched)
- Actual Loop Makeup Information requested (greater than 5 loops searched)
- Design Loop Makeup Information requested (includes Pre-Qual transactions)
- Protocol translation time EDI (includes input and output times) where the message size is less than or equal to 65K
- Protocol translation time EDI (includes input and output times) where the message size is greater than 65K.
- Protocol translation time CORBA (includes input and output times)
- Protocol translation time Web Verigate (includes input and output times)

Calculation:

(# of responses within each time interval ÷ total responses) * 100

Report Structure:

Reported for -

- CLEC
- All CLECs
- SBC Midwest Affiliate where applicable (or SBC Midwest acting on behalf of its' Affiliate).

Measurement Type:

	IL/IN/MI/WI	ОН
Tier 1	Remedied	Low
Tier 2	Remedied	Med
Subject	to a Can	

Subject to a Cap

Benchmark:

- No remedies will apply to Customer Service Inquiry (CSI) greater than 30 WTNs/lines
- No remedies will apply to Actual Loop Makeup Information requested (greater than 5

Deleted: a

Deleted:, by interface

Deleted: <#>No damages will apply to the Protocol Translation Times for Web Verigate.¶ <#>No damages apply to the disaggregation for CSIs with greater than 30 WTNs/lines. Critical z-value does not apply. ¶

<#>No damages will apply to the Protocol Translation Times for EDI (includes input and output times) where the message size is greater than 65K.¶ <#>Actual Loop Makeup Information requested (greater than 5 loops searched) is Diagnostic¶

March 17, 2006 Page 10 of 216

SBC MIDWEST PERFORMANCE MEASUREMENT USER GUIDE

Version 2.5

Redlined Version 2.0d for 2005 6MR Agreed-To Changes Implemented
Thru February 2005

Thru February 2005

Deleted:

Formatted: Indent: Left: 228 pt,
First line: 24 pt, Space After: 0 pt

Deleted: 0d

Formatted: Font: 14 pt, Bold

Formatted: Indent: Left: 108 pt,
Space After: 0 pt

loops searched)

 No remedies will apply to Protocol Translation Times for EDI (includes input and output times) where the message size is greater than 65K.

 No remedies will apply to Protocol Translation Times for Web Verigate (includes input and output)

• Critical z-value does not apply.

	Measurement	Web Verigate, EDI and CORBA	
	Address Verification	95% in <= <u>2</u> 0 seconds	Deleted: 1
j	Telephone Number Assignment (includes inquiry, reservation, confirmation and cancellation transactions)	95% in <= 10 seconds	
(Customer Service Inquiry < or = 30 WTNs/lines	95% in <= 15 seconds	
	Customer Service Inquiry > 30 WTNs/lines	95% in <= 60 seconds	
1	Service Availability	95% in <= 13 seconds	
-	Service Appointment Scheduling (Due Date)	95% in <= 5 seconds	1
	Dispatch Required	95% in <= 19 seconds	
	PIC	95% in <= 25 seconds	
	Actual Loop Makeup Information requested (5 or less loops searched)	95% in <= 30 seconds	
	Actual Loop Makeup Information requested (greater than 5 loops searched)	95% in <= 60 seconds	Deleted: Diagnostic
	Design Loop Makeup Information requested (includes Pre-Qual transactions)	95% in <= 15 seconds	

March 17, 2006 Page 11 of 216

SBC MIDWEST PERFORMANCE MEASUREMENT USER GUIDE

Version 2.5

Redlined Version 2.0d for 2005 6MR Agreed-To Changes Implemented
Thru February 2005

Thru February 2005

Deleted:

Formatted: Indent: Left: 228 pt,
First line: 24 pt, Space After: 0 pt

Deleted: 0d

Formatted: Font: 14 pt, Bold
Formatted: Indent: Left: 108 pt,
Space After: 0 pt

Deleted: Diagnostic

Protocol Translation Time – EDI (includes input and output times) where message size is less than or equal to 65K	95% in <= 4 seconds
Protocol Translation Time – EDI (includes input and output times) where the message size is greater than 65K.	95% in <= 4 seconds
Protocol Translation Time – CORBA (input and output)	95% in <= 1 seconds
Protocol Translation Time – Web Verigate (input and output)	95% in <= 1 second

March 17, 2006 Page 12 of 216

4. OSS Interface Availability

Definition:

Percent of time OSS interface is available compared to scheduled availability.

Exclusions:

 Where CLEC accesses SBC Midwest – LEC's systems using a Service Bureau Provider, the measurement of SBC Midwest – LEC's performance shall not include Service Bureau Provider processing, availability or response time.

Business Rules:

The total "number of hours functionality to be available" is the cumulative number of hours (by date and time on a 24 hour clock) over which SBC Midwest plans to offer and support CLEC access to SBC Midwest's operational support systems (OSS) functionality during the reporting period. "Hours Functionality is Available" is the actual number of hours, during scheduled available time, that the SBC Midwest interface is capable of accepting or receiving CLEC transactions or data files for processing through the interface and supporting operational support systems (OSS). The actual time available is divided by the scheduled time available and then multiplied by 100 to produce the "Percent System Availability" measure. (SBC Midwest will not schedule normal system maintenance during normal business hours (8:00 a.m. to 5:30 p.m. central time, Monday through Friday)).

When interfaces experience partial unavailability, an availability factor is applied to the calculation of downtime. This factor is stated as a percentage and represents the impact to the CLEC. Determination of the availability factor is governed by SBC Midwest's Availability Team on a case by case basis. Disputes related to application of the availability factor may be presented to the Commission. Whenever an interface experiences complete unavailability, the full duration of the unavailability will be counted, to the nearest minute, and no availability factor will be applied. SBC Midwest shall calculate the availability time rounded to the nearest minute.

Levels of Disaggregation:

- EBTA
- EBTA GUI
- BOP-GUI (as it is implemented in the SBC Midwest region)
- Web LEX
- EDI Ordering Protocols
- EDI VAN
- EDI SSL3
- NDM

March 17, 2006 Page 13 of 216

- Web Verigate
- Web Toolbar
- ARAF
- EDI Pre-order
- CORBA Pre-order

Calculation:

[(Hours functionality is available during the scheduled available hours) \div Scheduled system available hours] * 100

Report Structure:

• Reported on a total wholesale basis across the SBC Midwest region (Company level reporting).

Measurement Type:

	1L/1N/N11/VV1	OH
Tier 1	None	None
Tier 2	Remedied	High
Subject to	a per measure limit	

Benchmark:

99.5%. The critical-z allowance does not apply on this measurement.

March 17, 2006 Page 14 of 216

5. Percent Firm Order Confirmations (FOCs) Returned Within "X" Hours/Days

Definition:

Percent of FOCs returned within a specified time frame from receipt of a complete and accurate service request to return of confirmation to CLEC.

Exclusions:

- Rejected (manual and electronic) service requests.
- SBC Midwest retail disconnect orders in conjunction with wholesale migrations.
- Service requests involving major Projects mutually agreed upon by CLECs and SBC Midwest or as defined as Projects on the CLEC Online website.

[The steps for access to the above Project information are: 1) Go to CLEC Online, 2) Select CLEC Handbook, 3) Choose a Midwest State, 4) Select Ordering, 5) Select Due Date Matrix, 6) Select Resale matrix or UNE matrix.]

- Where CLEC accesses SBC Midwest LEC's systems using a non-SBC required Service Bureau Provider, the measurement of SBC Midwest LEC's performance shall not include Service Bureau Provider processing, availability or response time.
- DSL orders rejected for incomplete or incorrect LSR.
- DSL orders denied for pair gain.
- Weekends and Holidays for <u>FOCs reported in Manual Intervention disaggregations</u>; Non-System Processing Hours <u>for FOCs reported in Electronic/Electronic</u> disaggregations..

Business Rules:

Orders are measured according to how the <u>LSR is processed by SBC Midwest (i.e.,</u> electronically or manually).

FOC business rules are established to reflect the Local Service Center (LSC) normal hours of operation, as posted on the Internet. If the receipt time is outside of normal business hours, then the start date/time is set to the beginning of the next business day.

Electronically Submitted Requests:

FOC business rules are established to reflect the electronic normal hours of operation, as posted on the Internet. For electronically processed service requests, the start date and time is the receive date and time that is automatically populated by the interface. The end date and time is recorded by the interface and reflects the date and time the FOC is sent/made available to the CLEC.

Deleted: service order was submitted to

Deleted: for

Deleted: and are included in these disaggregations regardless of how they are processed.

Deleted: SBC Midwest will measure unsolicited FOCs as jeopardies.

March 17, 2006 Page 15 of 216

Formatted: Indent: Left: 108 pt,

Space After: 0 pt

 LSRs Received and Processed Electronically: Hours used in the calculation are the hours of system availability. Time outside of the published hours of availability is excluded from the calculation.

- If the LSR is received during scheduled system down time, the clock starts at the first scheduled time of system availability subsequent to the receipt date/time of the LSR.
- If the FOC is sent during a scheduled system down time, the clock stops at the first scheduled time of system availability subsequent to the date/time the FOC was sent/made available to the CLEC.
- o If both the LSR is received and the FOC is sent within a continuous uninterrupted down-time period and entirely outside the published hours of availability, the receipt to FOC interval will be one minute.

Manually Submitted and/or Manually Processed Requests:

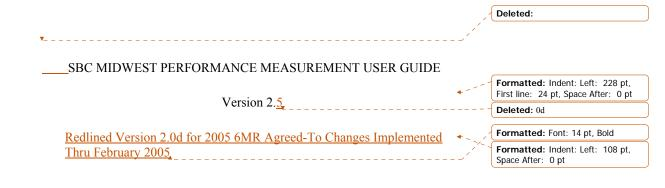
Thru February 2005.

Manual requests are those initiated via the CLEC by fax. Manually processed requests include those manually submitted plus those electronically submitted that require manual intervention. The receive date and times are recorded and input on each request in the ordering system for each FOC opportunity. The end times are the dates and times the FOCs are sent back to the CLEC.

- Hours used in the calculation are the Local Service Center (LSC) hours of operation.
 - o Where If a request is received Monday through Friday between 7:00 a.m. to 5:00 p.m., the valid start time will be the actual receipt time.
 - o If the request is received Monday through Thursday after 5:00 p.m. and before. 7:00 a.m. the next day, the valid start time will be the next business day at 7:00 a.m.
 - o If the request is received Friday after 5:00 p.m. and before 7:00 a.m. Monday, the valid start time will be at 7:00 a.m. Monday.
 - If the request is received on a holiday (anytime), the valid start time will be the next business day at 7:00 a.m.
 - The returned confirmation to the CLEC will establish the end date/time. Where disaggregations reflect "clock hours" a 24-hour rolling clock will be used between 12:00 a.m. Monday and 11:59 p.m. Friday. Where disaggregations reflect "business hours" the time will be measured from 7:00 a.m. to 5:00 p.m. Monday through Friday CST.

When related LSR's are submitted the FOC clock will start with the receipt of the last related LSR (date/time), and will be based on the disaggregation with the longest FOC duration for any of the related LSR's. When a Related LSR is rejected the FOC clock for all Related LSRs will start with receipt of the SUP or last related LSR, whichever is later.

March 17, 2006 Page 16 of 216



Deleted: ACIS

Orders for the Broadband Service product are included in the disaggregated measures.

For a manual request that requires an associated loop qualification, the Start date and time is when the loop qualification is completed by OSP Engineering and is made available in the Loop Qual system. The End date and time is when the fax is sent back to the CLEC.

For orders where FOC times are negotiated with the CLEC, the entry on the service order is used in the calculation. The request type is determined from the order class and order type tables to report the various levels of disaggregation.

For DSL orders that require manual loop makeup information after the receipt of the LSR (CLEC did not request manual loop makeup information), the Start time for the FOC is the date and time the loop makeup information is available in the Loop Qual system. The End date and time is automatically recorded by the interface and reflects the date and time the FOC is sent/made available to the CLEC.

Manually and Electronically Submitted Requests:

For Interconnection Trunk Orders, SBC Midwest will attempt to contact CLEC with questions on interconnection trunk orders at least 2 days prior to FOC due date. This process will be in place until SBC Midwest institutes a reject process for these type orders.

Levels of Disaggregation:

Electronic/Electronic (Received and processed without Manual intervention)

- All electronic/electronic
- Resale (residential and simple business combined)
- UNE-P (POTS loop/port combinations)
- UNE loop (excluding DSL loops), with or without LNP
- DSL capable loops (including standalone loops, and line sharing)
- LNP only
- All other

Manual Intervention (Required Manual processing, regardless how received)

- Resale (residential and simple business combined)
- UNE-P (POTS loop/port combinations)
- UNE loop (excluding DSL loops), with or without LNP
- DSL capable loops (including standalone loops, and line sharing)
- LNP only

March 17, 2006 Page 17 of 216

SBC MIDWEST PERFORMANCE MEASUREMENT USER GUIDE

Version 2.5

Formatted: Indent: Left: 228 pt. First line: 24 pt, Space After: 0 pt

Deleted: 0d

Formatted: Font: 14 pt, Bold

Formatted: Indent: Left: 108 pt,

Space After: 0 pt

Redlined Version 2.0d for 2005 6MR Agreed-To Changes Implemented Thru February 2005

All Other (Includes order types that require manual submission)

Calculation:

(# of FOCs returned within "X" hours/days ÷ total FOCs sent) * 100

Report Structure:

Reported for -

- CLEC
- All CLECs
- SBC Midwest Affiliate

Measurement Type:

IL/IN/MI/WI OH Tier 1 Remedied Low Tier 2 Remedied Med Subject to a Cap.

- All electronic-electronic disaggregations are combined to a summary level for remedy calculations.
- Individual electronic/electronic disaggregations are diagnostic and remedies do not apply.

Benchmark:

Electronic -

- 95% within 1 hour for LSRs that were not subject to "reflow/held in queue" processing
- 95% within 3 hours for LSRs that were subject to "reflow/held in queue" processing

Manual Intervention - 95% within the benchmarks defined below -

- Within 5 Hours for the following service types:
 - o UNE Loop (1-49 Loops)
 - o Simple Res. And Bus.
 - Switch Ports
 - o UNE P Simple Res and Bus
 - o LNP Only Simple Residence and Business (1-19 Lines)
 - o LNP with Loop (1-19 Loops)
- Within 6 Hours for the following service types:
 - o Line Sharing (1-49 Loops)
 - o UNE xDSL Capable Loop (1-19 Loops)

Note 1: Tails will be displayed for all levels of disaggregations but remedies only apply to the Manual Intervention disaggregations at the Tier 1 Level.¶

NOTE 2: Orders are measured according to how the Service Order was received via SBC Midwest (i.e. electronically or manually) and are included in these disaggregations regardless of how they are processed. SBC Midwest will measure unsolicited FOCs as jeopardizes.

Deleted: ¶

Tail remedies will be paid at the Tier 1 level only.¶ Tail remedies do not apply to the electronic-electronic disaggregations.¶ Orders that were included in the tail calculation, but met the FOC benchmark, shall not be included as occurrences subject to tail remedies.

March 17, 2006 Page 18 of 216

Formatted: Font: 14 pt, Bold

Formatted: Indent: Left: 108 pt,

Deleted: 0d

Space After: 0 pt

Version 2.5

Redlined Version 2.0d for 2005 6MR Agreed-To Changes Implemented Thru February 2005.

• Within 14 Hours for the following service types:

- o UNE xDSL Capable Loop (> 19 Loops)
- o Line Sharing (>49 Loops)

• Within 24 Hours for the following service types:

- o Complex Business (1-200 Lines)
- o Simple Res. And Bus. Manually Submitted
- o UNE Loop (1-49 Loops) Manually Submitted
- Switch Ports Manually Submitted
- o CIA Centrex (1-200 Lines)
- o UNE P Simple Res and Bus Manually Submitted
- o UNE P Complex Business (1-200 Lines)
- o UNE xDSL Capable Loop (1-49 Loops)
- o Line Sharing (1-49 Loops) Manually Submitted
- o LNP Only Simple Residence and Business (1-19 Lines) Manually Submitted
- o LNP with Loop (1-19 Loops) Manually Submitted
- o LNP Complex Business (1-19 Lines)
- o Complex Business (1-200 Lines)
- o UNE P Complex Business (1-200 Lines)
- o EELs

• Within 48 Hours for the following service types:

- o Complex Business (>200 Lines)
- o UNE Loop (>49 Loops)
- o CIA Centrex (>200 Lines)
- o UNE P Complex Business (>200 Lines)
- o UNE xDSL Capable Loop (> 49 Loops) Manually Submitted
- o Line Sharing (>49 Loops) Manually Submitted
- o LNP Only Simple Residence and Business (>19 Lines)
- o LNP with Loop (>19 Loops)
- o LNP Complex Business (>19 Lines)
- o UNE Loop (>49 Loops)
- o UNE P Complex Business (>200 Lines)
- o LNP Only Simple Residence and Business (>19 Lines)
- o LNP with Loop (>19 Loops)
- o LNP Complex Business (>19 Lines)

March 17, 2006 Page 19 of 216

SBC MIDWEST PERFORMANCE MEASUREMENT USER GUIDE

Version 2.5

Redlined Version 2.0d for 2005 6MR Agreed-To Changes Implemented
Thru February 2005

Thru February 2005

Deleted:

Formatted: Indent: Left: 228 pt,
First line: 24 pt, Space After: 0 pt

Deleted: 0d

Formatted: Font: 14 pt, Bold

Formatted: Indent: Left: 108 pt,
Space After: 0 pt

• Within 1 Day for the following service types:

o Unbundled Local (Dedicated) Transport-DS1 < 1 Business Day

- <u>Within 5 Days</u> for the following service types:
 - o Unbundled Local (Dedicated) Transport-DS3 < 5 Business Days
- Within 6 Days for the following service types:
 - o Interconnection Trunks (< 5 DS1) < 6 days
- Within 8 Days for the following service types:
 - Interconnection Trunks (>= 5 DS1) and all orders identified as part of a project < 8 days

March 17, 2006 Page 20 of 216

Deleted:

SBC MIDWEST PERFORMANCE MEASUREMENT USER GUIDE

Version 2.5.

Formatted: Indent: Left: 228 pt, First line: 24 pt, Space After: 0 pt

Deleted: 0d

Formatted: Font: 14 pt, Bold

Formatted: Indent: Left: 108 pt, Space After: 0 pt

Redlined Version 2.0d for 2005 6MR Agreed-To Changes Implemented Thru February 2005

Deleted: 5.2 Percentage of Unsolicited FOCs by Reason Code¶

Definition:¶

The number of Unsolicited FOCs sent to the CLECs generally categorized by reason codes identified in the levels of disaggregations, divided by Total Unsolicited FOCs \P

Exclusions:¶
<#>CLEC Caused Errors ¶

Business Rules:¶

This measure reports on the breakdown, by general Reason Code category, of the various Unsolicited FOCs that are sent to the CLEC. ¶

Levels of Disaggregation:

<#>Cancel Customer Order¶

<#>Add Service Order Number and or Line¶

<#>Service Order Due Date Change¶

<#>Service Order Line Change¶

Calculation:¶
(Total Number of Unsolicited FOCs per general category ÷ Total # of Unsolicited

FOCs) * 100¶ Report Structure:¶

Reported for - ¶
<#>CLEC¶

<#>All CLECs¶ <#>SBC Midwest Affiliate¶

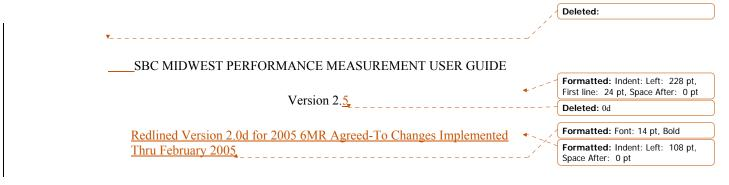
Measurement Type:¶

Tier 1 – None ¶
Tier 2 – None ¶

Benchmark:¶

Diagnostic

March 17, 2006 Page 21 of 216



7.1 Percent Mechanized Completions Sent/Made Available Within One Day Of Work Completion

Definition:

Percent mechanized completions sent/made available within one day.

Exclusions:

- Where CLEC accesses SBC Midwest LEC's systems using a non-SBC required Service Bureau Provider, the measurement of SBC Midwest LEC's performance shall not include Service Bureau Provider processing, availability or response time.
- CLEC-caused misses and delays

Business Rules:

Days are calculated by subtracting the date the completion notification was sent/made available to the CLEC minus the work completion date for LSR orders. The calculation is based on LSC business days. This information can be found as follows:

1) Go to CLEC Online, 2) Select CLEC Handbook, 3) Choose a Midwest State, 4) Select OSS, 5) Select Operating Hours. (The spreadsheet portion shows the interface hours while the footnote will show the processing hours for each region.)

Levels of Disaggregation:

- All (The total of the 5 disaggregations below.)
- Resale
- UNEs
- UNE-P
- LNP Only
- Other

Calculation:

(# of mechanized completions sent/made available to the CLEC within 1 day of work completion ÷ total mechanized completions) * 100

Report Structure:

Reported for -

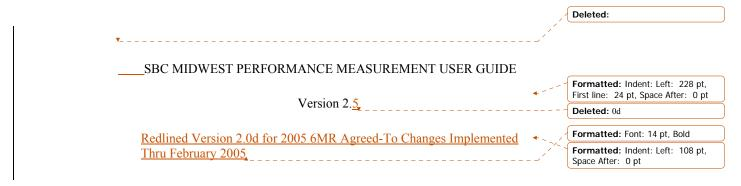
- CLEC
- All CLECs
- SBC Midwest Affiliate

Measurement Type:

T T

	IL/IN/MI/WI	ОН
ier 1	Remedied	Low
ier 2	None	None

March 17, 2006 Page 22 of 216



Subject to a Remedy Cap

Benchmark:

- 97% for the aggregate of all disaggregations. Remedies paid on the aggregate only in each State.
- Individual disaggregations are diagnostic and remedies do not apply.

March 17, 2006 Page 23 of 216

9. Percent Rejects

Definition:

The number of rejects compared to the issued orders for orders submitted via the electronic interfaces

Exclusions:

- Where CLEC accesses SBC Midwest LEC's systems using a non-SBC required Service Bureau Provider, the measurement of SBC Midwest – LEC's performance shall not include Service Bureau Provider processing, availability or response time.
- Service requests involving major projects mutually agreed upon by CLECs and SBC Midwest or as defined as Projects on the CLEC Online website.

[The steps for access to the above Project information are: 1) Go to CLEC Online, 2) Select CLEC Handbook, 3) Choose a Midwest State, 4) Select Ordering, 5) Select Due Date Matrix, 6) Select Resale matrix or UNE matrix.]

Business Rules:

A rejected order does not pass edit checks or other edits prior to the order being distributed. This measure includes all orders that are submitted through an electronic interface, regardless of whether the order was processed electronically or manually.

Levels of Disaggregation:

- CLEC Caused Reject
- SBC Midwest Caused Rejects (Re-flowed Orders)

Calculation:

(# of rejects ÷ total unique orders and supplements for electronic interfaces) * 100

Report Structure:

Reported for -

- CLEC
- All CLECs
- SBC Midwest Affiliate

Measurement Type:

Tier 1 - None

Tier 2 - None

Benchmark:

• Diagnostic

March 17, 2006 Page 24 of 216

SBC MIDWEST PERFORMANCE MEASUREMENT USER GUIDE

Version 2.5

Redlined Version 2.0d for 2005 6MR Agreed-To Changes Implemented
Thru February 2005

Thru February 2005

Deleted:

Formatted: Indent: Left: 228 pt, First line: 24 pt, Space After: 0 pt

Deleted: 0d

Formatted: Font: 14 pt, Bold

Formatted: Indent: Left: 108 pt, Space After: 0 pt

10. Percent Rejects Returned Within "X" Hours

Definition:

Percent rejects returned within "X" Hours.

Exclusions:

- Where CLEC accesses SBC Midwest LEC's systems using a non-SBC required Service Bureau Provider, the measurement of SBC Midwest – LEC's Performance shall not include Service Bureau Provider processing, availability or response time.
- Service requests involving major projects mutually agreed upon by CLECs and SBC Midwest or as defined as Projects on the CLEC Online website.

[The steps for access to the above Project information are: 1) Go to CLEC Online, 2) Select CLEC Handbook, 3) Choose a Midwest State, 4) Select Ordering, 5) Select Due Date Matrix, 6) Select Resale matrix or UNE matrix.

Business Rules:

The start time used is the date and time the LSR is received. The end time is the date and time the reject notice is sent/made available to the CLEC. This measure includes all rejects regardless of how the order was initially submitted or processed (i.e., electronically or manually). The calculation is based on system processing hours for auto/auto and LSC processing hours for auto/manual and manual/manual.

When a Related LSR is rejected, and a SUP is not received in four business hours, the remaining related LSRs will be rejected. The Reject start time for the remaining Related LSRs is the Reject time of the initial Rejected LSR plus four business hours.

Levels of Disaggregation:

- Mechanized Rejects (A/A)
- Manual Rejects Received Electronically (A/M)
- Manual Rejects Received Manually (M/M)

Calculation:

(# of rejects sent/made available within "X" Hours ÷ total rejects) * 100

Report Structure:

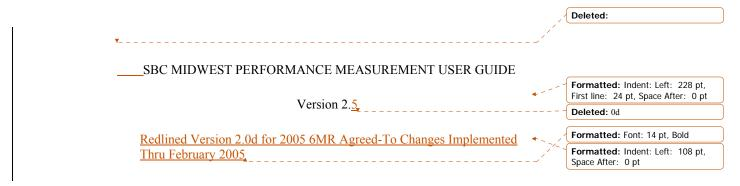
Reported for -

- CLEC
- All CLECs
- SBC Midwest Affiliate

Measurement Type:

IL/IN/MI/WI OH
Tier 1 Remedied Med

March 17, 2006 Page 25 of 216



Tier 2 None None Subject to a Remedy Cap

Benchmark:

- 95% Mechanized Rejects within 2 Business Hours
- 95% Manual Rejects Received Electronically within 8 Business Hours
- 95% Manual Rejects Received Manually within 24 Clock Hours

March 17, 2006 Page 26 of 216

Deleted:

SBC MIDWEST PERFORMANCE MEASUREMENT USER GUIDE

Version 2.5

Formatted: Indent: Left: 228 pt, First line: 24 pt, Space After: 0 pt

Deleted: 0d

Formatted: Font: 14 pt, Bold

Formatted: Indent: Left: 108 pt,

Space After: 0 pt

Redlined Version 2.0d for 2005 6MR Agreed-To Changes Implemented Thru February 2005

Deleted: 10.4 . Percentage of Orders Given Jeopardy Notices \P

Definition:¶

Percentage of orders given jeopardy notices measures the number of orders for which jeopardy notices are sent to customers as a percentage of the total number of orders due in the calendar month.

Exclusions:¶

<#>CLEC End User-Initiated Jeopardy Codes.¶

<#>Service orders that fall into, or are
completed thru, the FMOD process.¶
<#>Orders that are received from a
CLEC with a same-day due date.¶
Business Rules:¶

An 870 is a jeopardy notice that is sent to the CLEC to notify them that an LSR order's confirmed due date is in jeopardy of being missed. Unsolicited FOCs will be counted as Jeopardies. The calculation is based on 870 notices sent during system processing hours. System processing hours can be found on the CLEC Online website. This information can be accessed in the following manner: ¶

") Go to CLEC Online, 2) Select CLEC Handbook, 3) Choose a Midwest State, 4) Select OSS, 5) Select Operating Hours. (The spreadsheet portion shows the interface hours while the footnote will show the processing hours for each region "!"

region.)¶

Levels of Disaggregation:¶

Resale POTS¶

<#>Field Work (FW) ¶

<#>Non-Field Work (NFW) ¶

Resale Specials¶

<#>Field Work (FW) ¶

<#>Non-Field Work (NFW) ¶

Unbundled Loops¶

<#>Field Work (FW) ¶

<#>Field Work (FW) ¶

<#>Non-Field Work (FW) ¶

UNE-P¶

... [12]

March 17, 2006 Page 27 of 216

12. Mechanized Provisioning Accuracy

Definition:

Percent of mechanized orders completed as ordered.

Exclusions:

 Where CLEC accesses SBC Midwest – LEC's systems using a non-SBC required Service Bureau Provider, the measurement of SBC Midwest – LEC's performance shall not include Service Bureau Provider processing, availability or response time.

Business Rules:

This measurement compares the USOCs ordered on a mechanized order, to the copy of the order which updates the customer billing database.

Levels of Disaggregation:

• None

Calculation:

(# of orders completed as ordered ÷ total orders) * 100

Report Structure:

Reported for -

- CLEC
- All CLECs
- SBC Midwest
- SBC Midwest Affiliate

Measurement Type:

IL/IN/MI/WI OH
Tier 1 Remedied Low
Tier 2 Remedied Low
Subject to a Remedy Cap

Benchmark:

• Parity

March 17, 2006 Page 28 of 216

SBC MIDWEST PERFORMANCE MEASUREMENT USER GUIDE

Version 2.5

Redlined Version 2.0d for 2005 6MR Agreed-To Changes Implemented
Thru February 2005

Thru February 2005

Deleted:

Formatted: Indent: Left: 228 pt,
First line: 24 pt, Space After: 0 pt

Deleted: 0d

Formatted: Font: 14 pt, Bold

Formatted: Indent: Left: 108 pt,
Space After: 0 pt

13. Order Process Percent Flow Through

Definition:

Percent of orders from receipt to distribution that progress mechanically through to SBC Midwest provisioning systems.

Exclusions:

- Orders both electronically generated and rejected.
- Manually received orders
- Where CLEC accesses SBC Midwest LEC's systems using a non-SBC required Service Bureau Provider, the measurement of SBC Midwest LEC's performance shall not include Service Bureau Provider processing, availability or response time.

Business Rules:

The number of eligible orders, that flow through SBC Midwest's ordering systems without manual intervention, divided by the total number of eligible electronically generated orders within the reporting period. Manually intervened orders that are electronically generated are considered failed pass-through. Orders that fall out after receipt, but are not rejected back to CLEC due to CLEC caused errors, will be included as failed pass-through occurrences. This measure is based on orders designed to flow through.

Levels of Disaggregation:

- UNE Loops (includes Loop with LNP, LNP, and LSNP with all other UNE Loops)
- UNE-P
- Other (Resale, Line Sharing and any other products not reported in UNE Loops and UNE-P)

Calculation:

(# of orders that flow through ÷ total eligible electronic orders) * 100

Report Structure:

Reported for -

- CLEC
- All CLECs
- SBC Midwest
- SBC Midwest Affiliate

Measurement Type:

IL/IN/MI/WI OH
Tier 1 Remedied Low
Tier 2 Remedied High
Subject to a Remedy Cap

March 17, 2006 Page 29 of 216

SBC MIDWEST PERFORMANCE MEASUREMENT USER GUIDE

Version 2.5

Redlined Version 2.0d for 2005 6MR Agreed-To Changes Implemented
Thru February 2005

Thru February 2005

Deleted:

Formatted: Indent: Left: 228 pt,
First line: 24 pt, Space After: 0 pt

Deleted: 0d

Formatted: Font: 14 pt, Bold

Formatted: Indent: Left: 108 pt,
Space After: 0 pt

Benchmark:

- 95% for UNE Loops
- 95% for UNE-P
- 90% for All Other

March 17, 2006 Page 30 of 216

SBC MIDWEST PERFORMANCE MEASUREMENT USER GUIDE

Version 2.5

Redlined Version 2.0d for 2005 6MR Agreed-To Changes Implemented
Thru February 2005

Thru February 2005

Deleted:

Formatted: Indent: Left: 228 pt,
First line: 24 pt, Space After: 0 pt

Deleted:

Formatted: Indent: Left: 108 pt,
Space After: 0 pt

13.1 Total Order Process Percent Flow Through

Definition:

Percent of EDI orders from entry to distribution that progress through SBC Midwest ordering systems without manual intervention.

Exclusions:

- Excludes rejected orders.
- Where CLEC accesses SBC Midwest LEC's systems using a non-SBC required Service Bureau Provider, the measurement of SBC Midwest LEC's performance shall not include Service Bureau Provider processing, availability or response time.

Business Rules:

The number of orders that flow through SBC Midwest's ordering systems and are distributed in the Service Order System without manual intervention, divided by the total number of orders submitted via EDI within the reporting period.

Levels of Disaggregation:

- Resale
- UNE Loops
- LNP
- LSNP
- UNE-P
- Line Sharing

Calculation:

(# of orders that flow through ÷ total orders) * 100

Report Structure:

Reported by -

- CLEC
- All CLECs
- SBC Midwest Affiliate

Measurement Type:

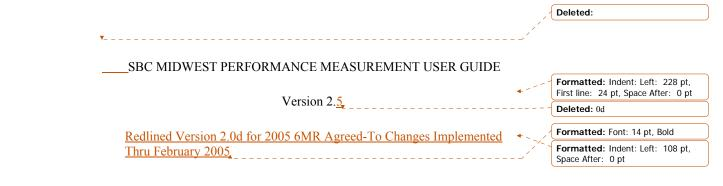
Tier 1 - None

Tier 2 – None

Benchmark:

• Diagnostic

March 17, 2006 Page 31 of 216



Formatted: Bullets and Numbering

MI 2. Percentage of Orders Given Jeopardy Notices Within 24 Hours of the Due Date

Definition:

Percentage of Orders Given Jeopardy Notices within 24 hours of the Due Date measures the percentage of 870s sent less than 24 hours (1 day) prior to the due date.

Exclusions:

- CLEC/End User Initiated Jeopardy Codes.
- Weekends and Holidays
- Orders that fall into, or are completed thru, the FMOD process
- Orders received from CLEC and due on same day from the numerator.
- Jeopardy Notices sent on or after the due date.
- Earlier offered due dates for NFW orders only.

Business Rules:

An 870 is a jeopardy notice that is sent to the CLEC to notify them that an order's due date is in jeopardy of being missed. Consider "24 hours" as 1 day. The measure is calculated using business days only (i.e., Monday-Friday). Unsolicited FOCs will be counted as Jeopardies. The calculation is based on 870 notices sent during system processing hours. The response time is measured only within the published hours of interface availability as posted on the CLEC Online website.

[This information can be accessed in the following manner:

1) Go to CLEC Online, 2) Select CLEC Handbook, 3) Choose a SBC Midwest State, 4) Select OSS, 5) Select Operating Hours. (The spreadsheet portion shows the interface hours while the footnote will show the processing hours for each region.)]

Any jeopardy notification that cannot be definitively determined as not being sent prior to 24 hours before the due date, on or between, or after the due date, is included in the numerator.

Levels of Disaggregation:

- Resale POTS
 - o Field Work (FW)
 - o Non-Field Work (NFW)
- Resale Specials
 - o Field Work (FW)
 - o Non-Field Work (NFW)
- Unbundled Loops

March 17, 2006 Page 32 of 216

SBC MIDWEST PERFORMANCE MEASUREMENT USER GUIDE

Version 2.5

Redlined Version 2.0d for 2005 6MR Agreed-To Changes Implemented
Thru February 2005

Thru February 2005

Deleted:

Formatted: Indent: Left: 228 pt,
First line: 24 pt, Space After: 0 pt

Deleted: 0d

Formatted: Formatted: Formatted: Indent: Left: 108 pt,
Space After: 0 pt

Deleted: ¶

- o Field Work (FW)
- o Non-Field Work (NFW)
- UNE-P
 - o Field Work (FW)
 - o Non-Field Work (NFW)

Calculation:

[(# of orders receiving an 870 within 24 hours of the order due date) \div (Total orders receiving an 870 in the report month)] * 100

Report Structure:

Reported for -

- CLEC
- All CLECs
- SBC Midwest Affiliate.

Measurement Type:

IL/IN/MI/WI OH
Tier 1 Remedied Low
Tier 2 None None

Benchmark:

• Less than or equal to 5% orders given jeopardy notices with 24 hours of the due date

March 17, 2006 Page 33 of 216

Deleted: SBC MIDWEST PERFORMANCE MEASUREMENT USER GUIDE Formatted: Indent: Left: 228 pt, First line: 24 pt, Space After: 0 pt Version 2.5. Deleted: 0d Formatted: Font: 14 pt, Bold Redlined Version 2.0d for 2005 6MR Agreed-To Changes Implemented Formatted: Indent: Left: 108 pt, Space After: 0 pt Thru February 2005 Deleted: MI 9. Percentage Missing FOCs¶ <#>Definition:¶
<#>Percentage of FOCs that are not sent as compared to the total number of orders completed.¶ <#>Exclusions:¶
<#>None¶
<#>Business Rules:¶ Total number of responses not sent as compared to the total number of orders completed. FOC responses not sent are identified by using a report that compares to completed orders that do not show FOC response in the Local Service Request (LSR) processing systems.

##DLevels of Disaggregation: <#>Resale¶
<#>UNE (Loops, LNP, and LSNP)¶ <#>UNE-Calculation:¶
<#>(#) of missing FOC responses ÷ total
orders completed) * 100¶ <#>Report Structure:¶ <#>Report Structure:¶
<#>Reported for - ¶
<#>CLEC ¶
<#>All CLECs¶
<#>SBC Midwest Affiliate ¶

#>Be Nation
#>Measurement Type:¶

#>Tier 1 - None ¶

#>Tier 2 - None ¶

#>Benchmark:¶

Diagnostic

March 17, 2006 Page 34 of 216

	Deleted:
CDC MIDWEST BEDEODMANGE MEASUREMENT LISER CHIDE	
SBC MIDWEST PERFORMANCE MEASUREMENT USER GUIDE	Formatted: Indent: Left: 228 pt, First line: 24 pt, Space After: 0 pt
Version 2. <u>5</u> ,	Deleted: 0d
Redlined Version 2.0d for 2005 6MR Agreed-To Changes Implemented	Formatted: Font: 14 pt, Bold
Thru February 2005	Formatted: Indent: Left: 108 pt, Space After: 0 pt
	Deleted: MI 10. Percent Time-out Transactions {**} {**Definition:¶ {**Percentage of Time-out messages received as compared to valid system responses {***Exclusions:¶ {**None} {**Business Rules:¶ {**A count of the time-out messages, by interface, as compared to total number of queries processed. (time-outs and valid responses).¶ {**Levels of Disaggregation:¶ {**Delephone Number Assignment¶ {**Delustomer Service Inquiry (CSI)<=30 lines¶ {**Service Availability¶ {**Dispatch Required ¶ {**PPIC¶ {**Design Loop Makeup Information¶ {**Service Appointment Scheduling (Due Date)¶ {**Calculation:¶ {**Calculation:¶ {**Equation:¶ {**Calculation:¶ {**Equation:¶ {**Seport Structure:¶ {**Peport Structure:¶ {**Peport Structure:¶ {**Seport Structure:¶ {**Peport Structure:¶ {**Seport Structure:¶ {**Peport Structure:

March 17, 2006 Page 35 of 216

SBC MIDWEST PERFORMANCE MEASUREMENT USER GUIDE

Version 2.5

Redlined Version 2.0d for 2005 6MR Agreed-To Changes Implemented
Thru February 2005

Thru February 2005

Deleted:

Formatted: Indent: Left: 228 pt,
First line: 24 pt, Space After: 0 pt

Deleted: 0d

Formatted: Font: 14 pt, Bold

Formatted: Indent: Left: 108 pt,
Space After: 0 pt

MI 11. Average Interface Outage Notification

Definition:

The average time from the identification of an interface outage, to the initial notification to the CLECs.

Exclusions:

• None

Business Rules:

The time from the identification of an interface outage to the time that initial email notification (to email distribution list) is sent by SBC Midwest. One minute is the minimum duration that will be counted for any individual notification.

Levels of Disaggregation:

• None

Calculation:

 \sum ((Time initial e-mail notification is given) - (Page time to Subject Matter Experts))/Total interface outage notifications in a period

Report Structure:

 Reported on a total wholesale basis across the SBC Midwest region (Company level reporting).

Measurement Type:

Tier 1 – None

Tier 2 - None

Benchmark:

Diagnostic

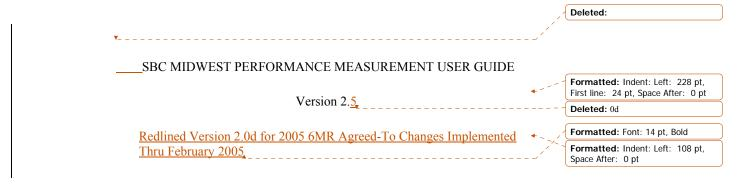
March 17, 2006 Page 36 of 216

Deleted: SBC MIDWEST PERFORMANCE MEASUREMENT USER GUIDE Formatted: Indent: Left: 228 pt, First line: 24 pt, Space After: 0 pt Version 2.5 Deleted: 0d Formatted: Font: 14 pt, Bold Redlined Version 2.0d for 2005 6MR Agreed-To Changes Implemented Formatted: Indent: Left: 108 pt, Space After: 0 pt Thru February 2005 Deleted: MI 12. Average Time to Clear Service Order Errors¶ <#>¶ <#>Definition:¶
<#>The average time to clear service order errors (3E)¶ <#>Exclusions:¶ calculated by totaling the duration from the date that an order went into the error condition to the date that the error was cleared.¶
<#>Levels of Disaggregation:¶ <#>Resale¶
<#>UNE P¶ <#>Calculation:¶ <#>(Date that an order went into error) condition – The date that the error was cleared)/Total number of errors cleared \P <#>Report Structure:¶
<#>Reported for - ¶
<#>CLEC¶ <#>All CLECs¶

<#>SBC Midwest¶
<#>SBC Midwest Affiliate¶
<#>SBC Midwest Affiliate¶
<#>Measurement Type:¶
<#>Tier 1 - None ¶
<#>Tier 2 - None¶
<#>Benchmark:¶

Parity

March 17, 2006 Page 37 of 216



MI 13. Percent Mechanized Line Loss Notifications Returned Within One Day Of Work Completion

Definition:

Percent mechanized line loss notifications returned within one business day of the completion of work.

Exclusions:

 Line Loss Notifications that are delayed due to a CLEC cause that prevents SBC Midwest from completing the order and thus sending the line loss notification.

Rusiness Rules

Days are calculated by subtracting the date the line loss notification was sent/made available to the losing CLEC from the work completion date. The date that the last service order associated with the winning carrier's service request is provisioned is the work completion date. The calculation is based on business days, using a full 24-hour day.

This measure includes all product/ordering scenarios for which loss notifications are to be sent according to the information documented on the CLEC OnLine website, including retail winbacks.

Where CLEC accesses SBC Midwest – LEC's systems using a non-SBC required Service Bureau Provider, the measurement of SBC Midwest – LEC's performance shall not include Service Bureau Provider processing, availability or response times.

Levels of Disaggregation:

- All (combination of two disaggregations below)
- SBC Winback (SBC Retail is the "winning" carrier, CLEC is losing carrier)
- CLEC-to-CLEC (CLEC A is "winning" carrier, CLEC B is "losing" carrier)

Calculation:

(# of mechanized line loss notifications returned to the losing CLEC within 1 day of work completion \div total line loss notifications) * 100

Report Structure:

Reported for -

- CLEC
- All CLECs
- SBC Midwest Affiliate

Measurement Type:

IL/IN/MI/WI OH

March 17, 2006 Page 38 of 216

Tier 1 Remedied Low Tier 2 Remedied Low

Benchmark:

- 97%
- Remedies apply only to the "All" disaggregation. SBC Winback and CLEC to-CLEC results are not separately subject to remedies

March 17, 2006 Page 39 of 216

\mathbf{r}	_	et	٠.	ᆈ	

SBC MIDWEST PERFORMANCE MEASUREMENT USER GUIDE

Version 2.<u>5</u>

Formatted: Indent: Left: 228 pt, First line: 24 pt, Space After: 0 pt

Deleted: 0d

Formatted: Font: 14 pt, Bold

Formatted: Indent: Left: 108 pt,

Space After: 0 pt

Redlined Version 2.0d for 2005 6MR Agreed-To Changes Implemented Thru February 2005

Deleted: MI 13.1 . Average Delay Days For Mechanized Line Loss Notifications¶

<#>¶

<#>Definition:

<#>Average business days from completion of work to the date the line loss notification was sent/made available to the CLEC for line loss notifications that miss the standard of one business day.¶

<#>Exclusions:¶

<#>Line Loss Notifications that are delayed due to a CLEC cause that prevents SBC Midwest from completing the order and thus sending the line loss notification¶

<#>Business Rules:¶

<#>Days are calculated by subtracting the date the line loss notification was sent/made available to the losing CLEC from the work completion date. The date that the last service order associated with the winning carrier's service request is provisioned is the work completion date. The calculation is based on business days, using a full 24-hour day. Only those notifications that were sent/made available outside the one business day standard are included in this measure.¶ <#>This measure includes all product/ordering scenarios for which loss notifications are to be sent according to the business rules documented on CLEC OnLine website, including retail winbacks.¶

<#>Where CLEC accesses SBC Midwest - LEC's systems using a non-SBC required Service Bureau Provider, the measurement of SBC Midwest - LEC's performance shall not include Service Bureau Provider processing, availability or response time.

<#>Levels of Disaggregation:¶

<#>All (combination of two

disaggregations below)¶ <#>SBC Winback (SBC Retail is ... [13])

March 17, 2006 Page 40 of 216

Deleted: SBC MIDWEST PERFORMANCE MEASUREMENT USER GUIDE Formatted: Indent: Left: 228 pt, First line: 24 pt, Space After: 0 pt Version 2.5 Deleted: 0d Formatted: Font: 14 pt, Bold Redlined Version 2.0d for 2005 6MR Agreed-To Changes Implemented Formatted: Indent: Left: 108 pt, Thru February 2005 Space After: 0 pt Deleted: MI 16 Percentage Rejected Query Notices ¶ <#>¶ <#>Definition:¶ <#>Percentage of queries requested that are returned as rejected for reasons other than that the input data is incorrect or inaccurate. These rejected query notices indicate a problem with the interface other than timed out transactions (measured separately).¶ <#>Exclusions:¶ <#>None¶ <#>Business Rules:¶
<#>Total number of Rejected Query Notices sent as compared to the total number of Queries processed. ¶

<#>Levels of Disaggregation:¶
<#>Address Verification¶
<#>Telephone Number Assignment¶
<#>Customer Service Inquiry (CSI)<=30</pre>

<#>Actual Loop Makeup Information¶

<#>Design Loop Makeup Information¶
<#>Service Appointment Scheduling
(Due Date) ¶

<#>Calculation:¶

<#>Calculation:¶

<#>Education:¶

<#>Peport Structure:¶

<#>Report Structure:¶

<#>CLEC¶

<#>All CLECs,¶

<#>SBC Midwest Affiliate.¶

<#>Measurement Type:¶

<#>Tier 1 – None ¶

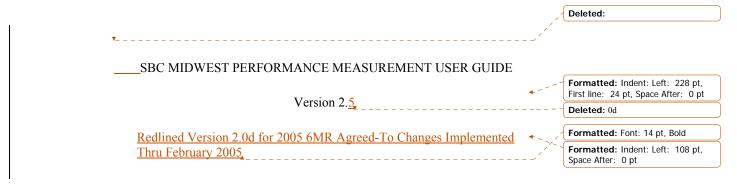
<#>Tier 2 – None¶

<#>Benchmark:¶

Diagnostic

lines¶
<#>Service Availability ¶
<#>Dispatch Required¶
<#>PIC¶

March 17, 2006 Page 41 of 216



CLEC WI 1 Average Delay in Original FOCs Due Dates Due to Delay Notices (Issue F)

Definition:

Measures average amount of delay from original FOC due dates to the date of actual completion for all orders that receive delay notices.

Exclusions:

- Weekends and Holidays
- The portion of the delay caused by the CLEC (i.e. waiting for the CLEC response.) This is time from when SBC sends Form C to the CLEC until the CLEC responds.

Business Rules:

Average Delay is measured from original FOC due date to the actual completion date.

Levels of Disaggregation:

• None

Calculation:

 Σ (Actual completion date – original FOC due date) \div (Total number of orders with delay notices)

Report Structure:

Reported for -

- CLEC
- All CLECs
- SBC Midwest Affiliate

Measurement Type:

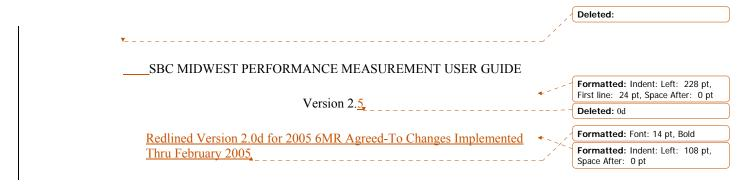
Tier 1 - None

Tier 2 - None

Benchmark:

• Diagnostic

March 17, 2006 Page 42 of 216



CLEC WI 6 FMOD Process: Percent Form A Received Within the Interval Ordered by the Commission.

Definition:

Measures the percentage of FMOD orders where Form A is issued within the interval ordered by the Commission.

Exclusions:

- Weekends and Holidays
- Loop Qualified Orders requiring modification

Business Rules:

Under the revised FMOD policy issued 10/27, the FMOD process commences with Form A being issued by SBC Midwest. Form A must be received by the CLEC within the interval ordered by the Commission. Measured from date and time of initial FOC to send time of Form A. Calculation reflects a 24-hour rolling clock, hours between 12:00 a.m. Monday and 11:59 p.m. Friday.

(DSL with Lineshare orders do not utilize the FMOD process.)

Levels of Disaggregation:

 All products combined (8.0 dB Loops Without Test Access, BRI Loop Without Test Access, DS1 Loop Without Test Access, Dedicated Transport, DS1, DS3, Dark Fiber)

Calculation:

(# of FMOD orders where Form A issued within 24 hours ÷ Total # FMOD orders) * 100

Report Structure:

Reported for -

- CLEC
- All CLECs
- SBC Midwest Affiliate

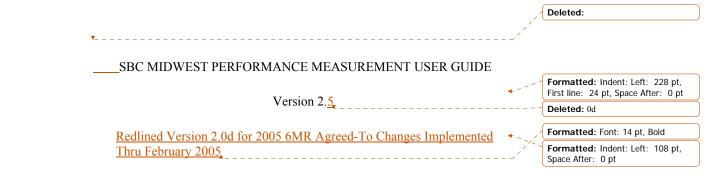
Measurement Type:

IL/IN/MI/WI OH
Tier 1 Remedied High
Tier 2 Remedied High

Benchmark:

• 95 %

March 17, 2006 Page 43 of 216



CLEC WI 7 FMOD Process: Percent Forms B, C, D, and E Received Within 72 Hours of Form A

Definition:

Measures the percentage of FMOD orders where Forms B, C, D, and/or E are issued within 72 hours of Form A.

Exclusions:

- Weekends and Holidays
- Loop Qualified Orders requiring modification.

Business Rules:

Measured from issuance of form A to receipt of Form B, C, D, and/or E. Calculation reflects a 24-hour rolling clock, hours between 12:00 a.m. Monday and 11:59 p.m. Friday. (DSL with Lineshare orders do not utilize the FMOD process.)

Levels of Disaggregation:

• All products combined (8.0 dB Loops Without Test Access, BRI Loop Without Test Access, DS1 Loop Without Test Access, Dedicated Transport, DS1, DS3, Dark Fiber)

Calculation:

(# of FMOD orders where Form B, C, D, E issued within 72 hours ÷ Total # FMOD orders) * 100

Report Structure:

Reported for -

- CLEC,
- All CLECs
- SBC Midwest Affiliate

Measurement Type:

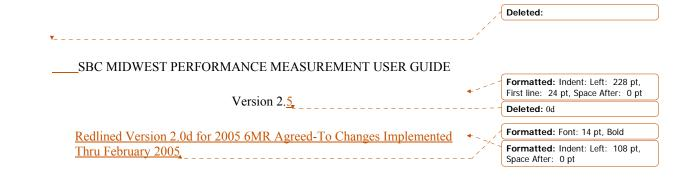
IL/IN/MI/WI OH
Tier 1 Remedied High
Tier 2 Remedied High

Benchmark:

Reported for -

- CLEC
- All CLECs
- SBC Midwest Affiliate

March 17, 2006 Page 44 of 216



CLEC WI 8 FMOD Process: Form B - Percent FOC with New Due Date Returned Within 24 Hours

Definition:

Form B is for Complex modifications. This measures the percent of time SBC Midwest issues the FOC with the new due date within:

- (a) 24 hours of SBC Midwest's receipt of the CLEC authorization of the complex modification charges; or
- (b) if no confirmation of Form B is required from the CLEC, within 24 hours of Form B being sent.

Exclusions:

- FMOD orders resulting in Forms C, D, and E.
- Loop Qualified Orders requiring modification
- Weekends and Holidays

Business Rules:

Measured from the time that SBC Midwest receives the authorization of charges by the CLEC via Form B. Calculation reflects a 24-hour rolling clock, hours between 12:00 a.m. Monday and 11:59 p.m. Friday.

(DSL with Lineshare orders do not utilize the FMOD process.)

Levels of Disaggregation:

 All products combined (8.0 dB LoopsWithout Test Access, BRI Loop Without Test Access, DS1 Loop Without Test Access, Dedicated Transport, DS1, DS3, Dark Fiber)

Calculation:

(# of FMOD orders where Form B, issued and FOC with new due date returned within 24 hours ÷ Total # FMOD orders where form B issued) * 100

Report Structure:

Reported for -

- CLEC
- All CLECs
- SBC Midwest Affiliate

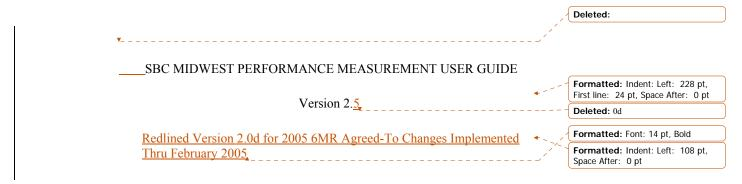
Measurement Type:

IL/IN/MI/WI OH
Tier 1 Remedied Low
Tier 2 Remedied Med

Benchmark:

• 95%

March 17, 2006 Page 45 of 216



CLEC WI 9 FMOD Process: Percent Form C Quote Returned Within the Interval Ordered by the Commission

Definition:

Form C involves orders where provisioning is through ILDC or RSU. This measures the percentage of orders involving Form C where SBC Midwest returns the quote for the work within the interval ordered by the Commission.

Exclusions:

• FMOD orders resulting in Forms B, D or E.

Business Rules:

Measured from the time Form C is accepted. For loop qualified orders requiring modification. (DSL with Lineshare orders do not utilize the FMOD process.)

Levels of Disaggregation:

 All products combined (8.0 dB Loops Without Test Access, BRI Loop Without Test Access, DS1 Loop Without Test Access, Dedicated Transport, DS1, DS3, Dark Fiber)

Calculation:

(# of FMOD orders where Form C accepted and quote issued within 30 calendar days ÷ Total # FMOD orders where form C accepted) * 100

Report Structure:

Reported for -

- CLEC
- All CLECs
- SBC Midwest Affiliate

Measurement Type:

IL/IN/MI/WI OH
Tier 1 Remedied High
Tier 2 Remedied High

Benchmark:

• 95%

March 17, 2006 Page 46 of 216

Billing

15. Percent of Accurate and Complete Formatted Mechanized Bills Via EDI or BDT

Definition:

The percent of monthly bills sent to the CLECs via the mechanized process that are accurate and complete.

Exclusions:

• None

Business Rules:

Billing accuracy is based upon many factors including: totaling, formatting, content and syntax. The EDI disaggregation includes all mechanized bills that are not BDT.

Levels of Disaggregation:

- EDI
- BDT

Calculation:

(# of accurate and complete formatted bills ÷ total bills) * 100

Report Structure:

Reported for -

- CLEC
- All CLECs
- SBC Midwest Affiliate

Measurement Type:

IL/IN/MI/WI OH
Tier 1 Remedied Low
Tier 2 Remedied High
Subject to a Remedy Cap

Benchmark:

• 99%

March 17, 2006 Page 47 of 216

16. Percent of Usage Records Transmitted Correctly

Definition:

The percent of usage records transmitted correctly on the Daily Usage extract feed.

Exclusions:

• CLEC-caused errors.

Business Rules:

Controls and edits within the billing process uncover certain types of errors that are likely to appear on the usage records. When these errors are uncovered, a new release of the program is written to ensure that the error does not occur again. Thus, an error that is reported in one month should not occur the next month because the billing program error would have been fixed by the next month. The usage records retransmitted due to SBC Midwest caused errors are counted in this measure.

Levels of Disaggregation:

None

Calculation:

(# of usage records transmitted correctly ÷ total usage records transmitted) * 100

Report Structure:

Reported for -

- CLEC
- All CLECs
- SBC Midwest Affiliate

Measurement Type:

IL/IN/MI/WI OH
Tier 1 Remedied Low
Tier 2 None None
Subject to a Remedy Cap

Benchmark:

• 95%

March 17, 2006 Page 48 of 216

17. Billing Completeness

Definition:

Percent of on-time service orders that post to Billing within a designated interval.

Exclusions:

- Feature Group A
- Feature Group B
- Feature Group D
- Wireless

Business Rules:

A service order is considered completed for Billing when the service order is posted in the Billing systems. Service orders are measured from service order completion in the Ordering system to bill posting in the Billing system. All other orders will be considered on time if posted within the first bill cycle following order completion.

Levels of Disaggregation:

- Lineshare
- UNE-P
- Resale
- All Other Products(UNE, EOI, ULT, EELs)

Calculation:

(# of on time posted billing orders in report month \div total billing orders in report month) * 100

Report Structure:

Reported for -

- CLEC
- All CLECs
- SBC Midwest
- SBC Midwest Affiliate

Measurement Type:

Tier 1 – None

Tier 2 - None

Benchmark:

- Parity with SBC Midwest Retail for UNE-P, Resale, and All Other Products
- Parity with SBC Midwest Affiliate for the Lineshare disaggregation.

March 17, 2006 Page 49 of 216

Deleted: ¶

17.1 Post to Bill Notification Timeliness

Definition:

Percent of Post to Bill notices that are sent within 8 days of completion of the last service order associated with an LSR in the ordering system.

Exclusions:

- Orders for which billing completion notices are not sent.
- Access Service Orders billed through CABS
- Interconnection Trunk Orders,

Business Rules:

For OSS versions that generate Post to Bill notifications ("PTBs"), the process to generate the PTB is initiated after the service order is posted in the Billing system. PTB timeliness is measured, for each PTB sent, from service order completion in the Ordering system to the time that the billing completion notification is sent/made available to the CLEC. Where CLEC accesses SBC/Ameritech – LEC's systems using a Service Bureau Provider, the measurement of SBC/Ameritech – LEC's performance shall not include Service Bureau Provider processing, availability or response time.

Levels of Disaggregation:

• None

Calculation:

(Number of Post to Bill notifications sent within 8 days of service order completion ÷ total Post to Bill notifications sent) * 100.

Report Structure:

Reported for -

- CLEC
- All CLECs
- SBC Midwest Affiliate

Measurement Type:

IL/IN/MI/WI OH
Tier 1 Remedied Low
Tier 2 Remedied Low

Benchmark:

• 95% within 8 days

March 17, 2006 Page 50 of 216

	/	Deleted:
v	'	
SBC MIDWEST PERFORMANCE MEASUREMENT USER GUIDE		
Version 2. <u>5</u>	******	Formatted: Indent: Left: 228 pt, First line: 24 pt, Space After: 0 pt
		Deleted: 0d
Redlined Version 2.0d for 2005 6MR Agreed-To Changes Implemented	+-1	Formatted: Font: 14 pt, Bold
Thru February 2005	/	Formatted: Indent: Left: 108 pt, Space After: 0 pt

March 17, 2006 Page 51 of 216

18. Billing Timeliness (Wholesale Bill)

Definition:

Billing Timeliness measures the length of time from the wholesale billing date (end of billing period) to the time it is transmitted to the CLEC.

Exclusions:

Weekends and Holidays.

Business Rules:

The date sent is used to gather the data for the reporting period. The measure compares the date sent for the bill to the send due date. The send due date is six business days after the wholesale bill period. For example, a CLEC with a wholesale billing date of Monday the 1st, the transmission due date would be on the following Monday, the 8th assuming no weekday holidays.

Levels of Disaggregation:

- Electronic.
- Paper

Calculation:

(# of bills transmitted on time \div total bills released) * 100

Report Structure:

Reported for -

- CLEC
- All CLECs
- SBC Midwest Affiliate

Measurement Type:

IL/IN/MI/WI OH
Tier 1 Remedied Low
Tier 2 Remedied High
Subject to a Remedy Cap

Benchmark:

• 95% within 6th workday for IL, IN, MI, OH, WI.

March 17, 2006 Page 52 of 216

19. Daily Usage Feed Timeliness

Definition:

Usage information is sent to the CLECs on a daily basis. This usage data must be sent to the CLEC within 6 work days in order to be considered timely.

Exclusions:

• Weekends and Holidays.

Business Rules:

The measure uses the actual EMI usage records that are sent to the CLECs. Data date is the recording date of the usage and is part of the EMI usage record. Cycle date is the day the Daily Usage file is sent to the CLEC. Cycle date is found on the pack header record of the Daily Usage file.

Levels of Disaggregation:

None

Calculation:

(# of usage records transmitted on time ÷ total usage records) * 100

Report Structure:

Reported for -

- CLEC
- All CLECs
- SBC Midwest Affiliate

Measurement Type:

Tier 1 – None

Tier 2 - None

Benchmark:

• 95% within 6th workday

March 17, 2006 Page 53 of 216

SBC MIDWEST PERFORMANCE MEASUREMENT USER GUIDE

Version 2.5

Redlined Version 2.0d for 2005 6MR Agreed-To Changes Implemented
Thru February 2005

Poleted: 200 Unbillable Usage*

Deleted: 200 Unbillable Usage*

Deleted: 20. Unbillable Usage¶

#>¶

#>The percent usage data that is unbillable. ¶

#>Exclusions:¶

#>None¶

#>The total dollars written off by MEC (Message Error Correction) and the total value of unbillable, unrated AMA messages are divided by the total billed revenue in the calendar month.¶

#>Levels of Disaggregation:¶

#>None¶

#>Calculation:¶

#>Calculation:¶

#>Report Structure:¶

#>Report Structure:¶

#>Report Gompany basis (aggregated).¶

#>Measurement Type:¶

#>Tier 1 – None¶

#>Tier 2 – None¶

#>Benchmark:¶

Deleted:

Formatted: Indent: Left: 27.35 pt, No bullets or numbering

Diagnostic

March 17, 2006 Page 54 of 216



SBC MIDWEST PERFORMANCE MEASUREMENT USER GUIDE

Version 2.5

Redlined Version 2.0d for 2005 6MR Agreed-To Changes Implemented

Thru February 2005

Formatted: Indent: Left: 228 pt, First line: 24 pt, Space After: 0 pt

Deleted: 0d

Formatted: Font: 14 pt, Bold

Formatted: Indent: Left: 108 pt,

Space After: 0 pt

Deleted: 125. Percent Matching UNE-P Provisioning & Billing DB Records¶

T

Definition:¶

Percent of UNE-P circuit-level ACIS CSR records with posted service order activity that would generate a monthly recurring charge, that match the corresponding UNE-P circuit level CABS billing records. ¶

Exclusions:¶

Circuits with pending UNE-P service order activity between ACIS and CABS as of the end of the reporting month (posted to ACIS but not yet posted to CABS) where the activity is unposted to CABS for less than 30 calendar days from the completion date will be excluded from the test sample. ¶ UNE-P orders/circuits that post to ACIS but are not designed to post to CABS (e.g. Directory Listings updates). ¶ UNE-P orders/circuits that post to billing in CABS but are not designed to post to the ACIS CSR (e.g., UNE loops, interconnection trunks). ¶

Business Rules:¶

A statistically valid sample of circuitlevel billable provisioning records
updated in, or added to, ACIS in the
report month will be compared to the
corresponding recurring billing record
updated in, or added to, CABS. The
comparison will assess all updates to
CABS for UNE-P services and/or
features that generate monthly recurring
charges. The statistically valid sample
will be established from the total number
of UNE-P service orders that process
from ACIS to CABS in the reporting
month. The number of records compared
will be sufficient to assure 95%
confidence in the test result.¶

If any of the bill-affecting services and/or features do not match when the ... [14]

March 17, 2006 Page 55 of 216

126. Bill Accuracy

Definition:

The percent of the total amount due for the current bill period that does not result from adjustment for billing errors that occurred in a prior bill period.

Exclusions:

None

Business Rules:

The scope of this PM includes all Local and Collocation CLEC bills generated from the CABS billing system. The denominator consists of the total amount due for the current bill period (excludes past due amounts) from each CLEC bill. The denominator includes the impact of all adjustments, credit or debit, that are on the bill. The numerator consists of the denominator less the absolute value of those adjustments applied to correct for billing errors that occurred in previous bill periods. Adjustments applied that reflect correct billing, rather than corrections to prior billing error, will be reported as correct billing and will be included in the numerator.

This PM will be reported 3 months in arrears to allow for the completion of reviews and categorizations of data prior to releasing results. These reviews and categorizations will require human involvement. As an example, January results would be reported in May, three months later ("in arrears") than January results for other performance measures, which are reported in February.

Where a correction for a billing error requires issuance of offsetting debit and credit adjustments on the bill, the net impact of these offsetting adjustments will be applied. The absolute value of the net impact will be deducted from the numerator.

Levels of Disaggregation:

• None

Calculation:

(Total amount due for current bill period - Σ (absolute value(dollar value of individual adjustments due to billing errors)) \div total amount due) * 100

Report Structure:

Reported for -

- CLEC
- All CLECs

Measurement Type:

Tier 1 - None

March 17, 2006 Page 56 of 216

Deleted: SBC MIDWEST PERFORMANCE MEASUREMENT USER GUIDE Formatted: Indent: Left: 228 pt, First line: 24 pt, Space After: 0 pt Version 2.5 Deleted: 0d

Redlined Version 2.0d for 2005 6MR Agreed-To Changes Implemented Thru February 2005

Formatted: Indent: Left: 108 pt, Space After: 0 pt

Formatted: Font: 14 pt, Bold

Tier 2 - None

Benchmark:

• 95% applicable to Tier 2 results only

Tier 1 results will remain diagnostic (no standard will be defined).

Deleted: Diagnostic for first three months of implementation. At that time, a benchmark will be established,

Deleted:, to be effective beginning with the fourth month of implementation. That benchmark will be defined as the lesser of the regional, five-state average result for the first three months of implementation, or 95%.

March 17, 2006 Page 57 of 216



SBC MIDWEST PERFORMANCE MEASUREMENT USER GUIDE

Version 2.5

Formatted: Indent: Left: 228 pt, First line: 24 pt, Space After: 0 pt

Deleted: 0d

Formatted: Font: 14 pt, Bold

Formatted: Indent: Left: 108 pt,

Space After: 0 pt

Redlined Version 2.0d for 2005 6MR Agreed-To Changes Implemented Thru February 2005

Deleted: CLEC BLG-2 . Percent of Billing Claims Acknowledged within 5 Business Days¶

<#>¶

<#>Definition:

<#>Measures the percent of time that SBC Midwest acknowledges CLEC billing claims/disputes within 5 business days of receipt by SBC Midwest.¶

<#>Exclusions:¶

<#>Rejected Claims ¶

<#>Claims received on non-standard forms¶

<#>Holidays and Weekends¶

<#>Excludes Access and LSB Billing claims¶

<#>¶

= Exclusion definitions are detailed on CLEC Online and can be found in the Billing Adjustments and Claims section of the CLEC Online Handbook at https://clec.sbc.com/clec/hb/.¶

<#>Business Rules:¶

<#>The purpose of this measure is to track the percentage of billing claims that are acknowledged in 5 business days.
Acknowledged claims are entered into the billing claims tracking system. The start time for this measure is the date of receipt by SBC Midwest. Day of receipt shall be considered Day zero (0) for computing acknowledgement performance. The end time is the date the acknowledgement (confirmation letter) is sent to the CLEC.¶
<#>Claims are included in the result in the month the acknowledgement is sent.¶
<#>Any valid Local claims sent to the e-

**\square \text{"\square | Modes | Mod

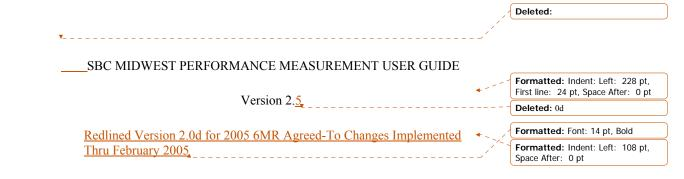
<#>Any valid Collocation claims sent to the e-mail address of ¶

<#>AITCBLCL@txmail.sbc.com ... [15]

mail address of ¶

Formatted: Font: 14 pt

March 17, 2006 Page 58 of 216



CLEC BLG-3 Percent of Billing Claim Resolution Notifications Sent/Made Available within 30 Business Days

Definition:

Measures the percent of time that SBC Midwest sends/makes available claims resolution notifications to the CLEC within 30 business days of receipt by SBC Midwest.

Exclusions:

- Claims on invoices greater than 4 months old
- Rejected Claims
- Duplicate Claims
- Claims received on non-standard forms
- Holidays and weekends
- JEP Time
- Excludes Access and LSB Billing claims

Exclusion definitions are detailed on CLEC Online and can be found in the Billing Adjustments and Claims section of the CLEC Online Handbook at https://clec.sbc.com/clec/hb/.

Business Rules:

The purpose of this measure is to track the percentage of billing claims resolution notifications sent/made available within 30 business days. Day of receipt (not date of acknowledgement) shall be considered Day zero (0) for computing resolution performance. The end time is the date the resolution is sent to the CLEC via email or the day the acknowledgement is posted to the website for claims sent through the Electronic Exchange of Claims (ExClaim) on-line application. These acknowledgements are made available through the ExClaim batch process and can be viewed by the CLEC the next business day.

Any valid Local claims sent to the e-mail address of AICS-TC.Billing@Ameritech.com or through ExClaim will be included. Any claims that are incorrectly sent to this e-mail address will be rejected.

Any valid Collocation claims sent to the e-mail address of <u>AITCBLCL@txmail.sbc.com</u> or through <u>ExClaim</u> will be included. Any claims that are incorrectly sent to this e-mail address will be rejected.

Levels of Disaggregation:

• Local Billing Claims (excluding negotiated projects)

March 17, 2006 Page 59 of 216

- Collocation Billing Claim (excluding negotiated projects)
- Negotiated projects (5 disaggregations):
 - o % sent within 0-30 days
 - o % sent within 31-60 days
 - o % sent within 61-90 days
 - o % sent within 91-120 days
 - o % sent in more than 120+ days

Calculation:

(# of billing claim items resolution notices sent/made available within 30 business days ÷ total # of billing claim item resolution notices sent/made available) * 100

Report Structure:

Reported for -

- CLEC
- All CLECs
- SBC Midwest Affiliate

Measurement Type:

	JL/IN/MI/WI	OH	Deleted: <#>First 6 Months¶
Tier 1	Remedied	Low	Tier 1 - None¶ Tier 2 - None¶
Tier 2	None	None	<pre><#>After 6 Months¶</pre>

Benchmark:

- Local Billing Claims (excluding negotiated projects) 95% within 30 business days.

 Remedy at per occurrence with a CAP for Tier 1 only.
- Collocation Billing Claim (excluding negotiated projects) Diagnostic
- Negotiated Projects Diagnostic only. This disaggregation is for project performance display only and will not have a benchmark or remedy.

Deleted: First 6 months diagnostic then

Deleted: r

March 17, 2006 Page 60 of 216

Miscellaneous Administrative

21.1 Average Time Placed on Hold at LSC

Definition:

The average time a customer is placed on hold after the LSC has directed the call to a specific person or group.

Exclusions:

• Weekends and Holidays

Business Rules:

This measurement is driven by the SBC Midwest call management (ACD) system and accumulates hold time data based on the primary queue. Calls are answered during normal business hours and reported via ACD reporting capabilities.

Levels of Disaggregation:

- Resale
- UNE
- DSL
- UNE-P

Calculation:

Total time on hold ÷ total calls answered

Report Structure:

Reported for -

• All calls to the LSC for all CLECs (aggregated). (Company level reporting.)

Measurement Type:

Tier 1 - None

Tier 2 – None

Benchmark:

• Diagnostic

March 17, 2006 Page 61 of 216

22. Local Service Center (LSC) Grade Of Service (GOS)

Definition:

Percent of calls answered by the Local Service Center (LSC) within 20 seconds.

Exclusions:

• Weekends and Holidays.

Business Rules:

The clock starts when the customer enters the queue and the clock stops when a SBC Midwest representative answers the call. The speed of answer is determined by measuring and accumulating the elapsed time from the entry of a CLEC customer call into the SBC Midwest call management system queue until the CLEC customer call is transferred to SBC Midwest personnel assigned to handling CLEC calls for assistance. Data is accumulated from 12:00 a.m. on the first calendar day to 11:59 p.m. on the last calendar day of the month for the reporting period. LSC hours of operation are posted on the Internet.

Levels of Disaggregation:

- Resale
- UNE
- DSL
- UNE-P

Calculation:

(# of calls answered by the LSC within a specified period of time ÷ Total calls answered) * 100

Report Structure:

Reported for -

- All calls to the LSC for all CLECs (aggregated)
- SBC Midwest (Reported at the Company level.)

Measurement Type:

IL/IN/MI/WI OH
Tier 1 None None
Tier 2 Remedied High
Subject to a per measure limit

Benchmark:

• Parity with SBC Midwest Retail.

March 17, 2006 Page 62 of 216

22.1 Mechanized Customer Production Support Center (MCPSC) Grade Of Service (GOS)

Definition:

Average speed of answer for calls answered by the Mechanized Customer Production Support Center (MCPSC) for the SBC Midwest region

Exclusions:

- Weekends
- Holidays
- Outside normal business hours as defined in CLEC On-Line

Business Rules:

The clock starts when the CLEC enters the queue and the clock stops when an MCPSC representative answers the call. The speed of answer is determined by measuring and accumulating the elapsed time from the entry of a CLEC call into the MCPSC call management system queue until the CLEC call is transferred to MCPSC personnel assigned to handling CLEC calls for assistance. Data is accumulated from 12:00 a.m. on the first calendar day to 11:59 p.m. on the last calendar day of the month for the reporting period.

Levels of Disaggregation:

None

Calculation:

\(\sum_{\text{CTotal amount of time between the receipt of a call to the selected regional option for the MCPSC until the call is answered by the SBC representative) \(\ddots \) Total number of calls to the selected regional option answered by the MCPSC.

Deleted: SUM

Deleted: /

Report Structure:

Reported for -

• SBC Midwest only on a regional basis. (Company level reporting.)

Measurement Type:

Tier 1 – None

Tier 2 - None

Benchmark:

120 seconds

March 17, 2006 Page 63 of 216

24.1 Average Time Placed on Hold at LOC

Definition:

The average time a customer is placed on hold after the LOC has directed the call to a specific person or group.

Exclusions:

• Weekends and Holidays

Business Rules:

This measurement is driven by the SBC Midwest call management (ACD) system and accumulates hold time data based on the primary queue. Calls are answered during normal business hours and reported via ACD reporting capabilities.

Levels of Disaggregation:

- Resale
- UNE
- Lineshare

Calculation:

Total time on hold ÷ total calls answered

Report Structure:

Reported for -

• All calls to the LOC for all CLECs (aggregated). (Company level reporting.)

Measurement Type:

Tier 1 – None

Tier 2 – None

Benchmark:

• Diagnostic

March 17, 2006 Page 64 of 216

25. Local Operations Center (LOC) Grade Of Service (GOS)

Definition:

Percent of calls answered by the Local Operations Center (LOC) within 20 seconds.

Exclusions:

None

Business Rules:

The clock starts when the customer enters the queue and the clock stops when the SBC Midwest representative answers the call. The speed of answer is determined by measuring and accumulating the elapsed time from the entry of a CLEC customer call into the SBC Midwest call management system queue until the CLEC customer call is transferred to SBC Midwest personnel assigned to handling CLEC calls for assistance. Data is accumulated from 12:00 a.m. on the first calendar day to 11:59 p.m. on the last calendar day of the month for the reporting period. LOC hours of operation are posted on the Internet.

Levels of Disaggregation:

- Maintenance
- Provisioning

Calculation:

(# of calls answered by the LOC within a specified period of time \div total calls answered) * 100

Report Structure:

Reported for -

- All calls to the LOC for all CLECs (aggregated)
- SBC Midwest (Reported at the Company level.)

Measurement Type:

IL/IN/MI/WI OH
Tier 1 None None
Tier 2 Remedied High
Subject to a per measure limit

Benchmark:

- Parity with SBC Midwest Retail for Maintenance.
- Provisioning measured against a 90% standard.

March 17, 2006 Page 65 of 216

Deleted: SBC MIDWEST PERFORMANCE MEASUREMENT USER GUIDE Formatted: Indent: Left: 228 pt, First line: 24 pt, Space After: 0 pt Deleted: 0d

Formatted: Font: 14 pt, Bold

Space After: 0 pt

Formatted: Indent: Left: 108 pt,

Version 2.5.

Redlined Version 2.0d for 2005 6MR Agreed-To Changes Implemented Thru February 2005,

Resale POTS and UNE Loop and Port Combinations -**Provisioning**

Deleted: <#>27. Mean Installation Interval¶

<#>¶ <#>Definition:

<#>Average business days from application date to completion date for N, T. C orders.¶

<#>Exclusions:¶

<#>CLEC caused and/or end-user caused misses. ¶

<#>Orders where the requested due date is greater than the standard/offered installation interval.¶

<#>CIA Centrex excluded if customer requested due dates greater than 5 business days.¶

<#>Orders that are not N, T, and C orders.¶

the CLEC Online website).¶

The steps for access to the above Project information are: 1) Go to CLEC Online, 2) Select CLEC Handbook, 3) Choose a SBC Midwest State, 4) Select Ordering, 5) Select Due Date Matrix, 6) Select Resale matrix or UNE matrix.]¶ <#>Orders for ISDN product¶

<#>Business Rules:¶

<#>The clock starts on the Application Date, which is the day that SBC Midwest receives a correct Service Order except in the case of a manually submitted order (facsimile, US Mail, or other hard-copy delivery service), when the clock starts at FOC date/time. The clock stops on the Completion Date, which is the day that SBC Midwest personnel complete the service order activity. Orders are included in the month they are po

Formatted: Indent: Hanging: 18 pt, Bulleted + Level: 1 + Aligned at: 18 pt + Tab after: 45.35 pt + Indent at: 45.35 pt

March 17, 2006 Page 66 of 216

Deleted:	

SBC MIDWEST PERFORMANCE MEASUREMENT USER GUIDE

Version 2.5

Formatted: Indent: Left: 228 pt, First line: 24 pt, Space After: 0 pt

Deleted: 0d

Formatted: Font: 14 pt, Bold

Formatted: Indent: Left: 108 pt,

Space After: 0 pt

Redlined Version 2.0d for 2005 6MR Agreed-To Changes Implemented Thru February 2005

Deleted: 28. Percent POTS/UNE-P Installations Completed Within the Customer Requested Due Date¶ <#>¶

<#>Definition:

<#>Measure of orders completed within the customer requested due date when that date is later than or equal to the offered due date/interval or, if expedited (accepted or not accepted), the date agreed to by SBC Midwest. ¶

<#>Exclusions:¶

- <#>CLEC caused and/or end-user caused misses.¶
- **>All orders except N, T, and C orders.¶

 **>Facility misses as counted in PM 30.¶

 **>Orders for ISDN products¶

<#>Business Rules:¶

<#>The clock starts on the Application Date, which is the day that SBC Midwest receives a correct Service Order. The clock stops on the Completion Date, which is the day that SBC Midwest personnel complete the service, order activity. Orders are included in the month they are posted. Due dates for No Field Work orders will be assigned as defined on the CLEC Online website. UNE-Ps are also reported at order level.¶

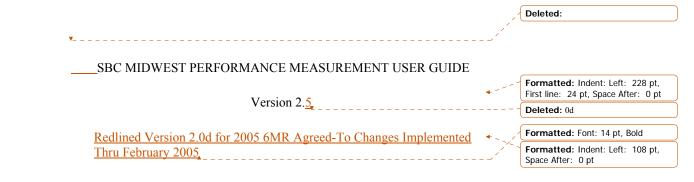
<#>If an order is completed on a Saturday, Sunday, or Holiday, SBC Midwest will include that day in the calculation of interval.¶

<#>¶

If an order is submitted on a non LSC business day and requires manual processing, then the order will be processed as if it were submitted on the next LSC business day.¶ <#>¶

<#>\text{\text{T}}
<#>Due dates for Field Work orders are determined by the company offered interval at the time that the order is received, unless an expedite has been accepted by SBC Midwest. If the CLEC submits an expedite which is not ... [17]

March 17, 2006 Page 67 of 216



29. Percent SBC Midwest Caused Missed Due Dates

Definition:

Percent of N, T, and C orders where installation was not completed by the due date as a result of a SBC Midwest caused missed due date.

Exclusions:

- Orders that are not N, T, or C.
- CLEC caused and/or end-user caused misses excluded from the numerator.
- Facility misses as counted in PM 30.
- Orders for ISDN products

Business Rules:

This includes orders completed after the Due Date, due to an SBC Midwest reason. This measurement is reported at an order level. UNE-Ps are also reported at an order level. If SBC Midwest reschedules the original due date without the consent of the CLEC the original due date will be the one measured against.

This measure includes, in both the numerator and denominator, the number of orders canceled after an SBC Midwest-caused missed due date.

Levels of Disaggregation:

Statewide Aggregate Only

POTS

- Business class of service
 - o No Field Work (NFW)
- Residence class of service
 - o No Field Work (NFW)

UNE-P

- Business class of service
 - o No Field Work (NFW)
- Residence class of service
 - o No Field Work (NFW)

Geographic

POTS

- Business class of service
 - o Field Work (FW)
- Residence class of service
 - o Field Work (FW)

UNE-P

March 17, 2006 Page 68 of 216

- Business class of service
 - o Field Work (FW)
 - Residence class of service
 - o Field Work (FW)

Calculation:

(# of orders not completed by the due date or canceled after the due date as a result of an SBC Midwest cause ÷ total orders plus total orders canceled after the due date as a result of an SBC Midwest cause) * 100

Report Structure:

Reported for -

- CLEC
- All CLECs
- SBC Midwest
- SBC Midwest Affiliate

Measurement Type:

	IL/IN/MI/WI	OH
Tier 1	Remedied	High
Tier 2	Remedied	High

Benchmark:

- Resale POTS Field Work Parity compared to SBC Midwest Retail Field Work (N, T, C order types), Business and Residence respectively.
- Resale POTS No Field Work measured against a benchmark of 3%.
- UNE-P Field Work Parity compared to SBC Midwest Retail Field Work (N, T, C order types), Business and Residence respectively.
- UNE-P No Field Work measured against a benchmark of 3%.

Deleted: Tier 1 - None¶

Formatted: Indent: Left: 0 pt

March 17, 2006 Page 69 of 216



30. Percent SBC Midwest Missed Due Dates Due To Lack Of Facilities

Definition:

Percent N, T, and C orders with missed committed due dates due to lack of facilities.

Exclusions:

- Orders that are not N, T, or C.
- No Field Work (NFW) Orders
- Orders for ISDN products

Business Rules:

Includes orders with a completion date that is greater than the due date based on an SBC Midwest missed reason code for lack of facilities. This measurement is reported at an order level.

Levels of Disaggregation:

Geographic

POTS

- Residence class of service
- Business class of service

UNE-P

- Residence class of service
- Business class of service

Calculation:

(# of orders with missed due dates due to lack of facilities ÷ total orders completed) * 100

Report Structure:

Reported for -

- CLEC
- All CLECs
- SBC Midwest
- SBC Midwest Affiliate

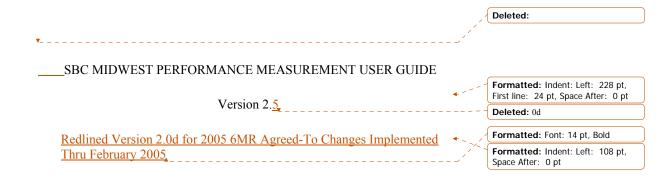
Measurement Type:

	IL/IN/MI/WI	\mathbf{OH}
Tier 1	Remedied	High
Tier 2	Remedied	High

Benchmark:

• Resale POTS Parity compared to SBC Midwest Retail (N, T, and C order types), Business and Residence respectively.

March 17, 2006 Page 70 of 216



• UNE-P Parity compared to SBC Midwest Retail (N, T, and C order types), Business and Residence respectively.

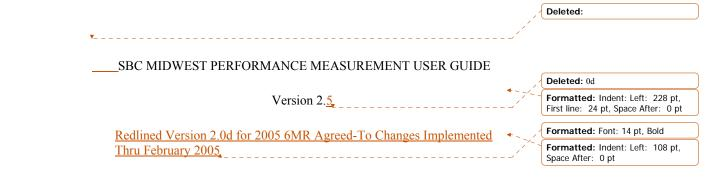
March 17, 2006 Page 71 of 216

Deleted: SBC MIDWEST PERFORMANCE MEASUREMENT USER GUIDE Formatted: Indent: Left: 228 pt, First line: 24 pt, Space After: 0 pt Version 2.5 Deleted: 0d Formatted: Font: 14 pt, Bold Redlined Version 2.0d for 2005 6MR Agreed-To Changes Implemented Formatted: Indent: Left: 108 pt, Thru February 2005 Space After: 0 pt Deleted: 32. Average Delay Days For SBC Midwest Caused Missed Due Dates <#>¶ <#>Definition: Average calendar days from due date < <#>Business Rules:¶ <#>Includes orders missed due to company reasons that are selected based on the missed reason code. This measure is reported at an order level.¶ <#>Levels of Disaggregation:¶ <#>Geographic ¶ <#>POTS¶ <#>Business class of service¶
<#>Field Work (FW)¶
<#>No Field Work (NFW)¶ <#>Residence class of service¶ <#>Field Work (FW)¶ <#>No Field Work (NFW)¶ <#>UNE-P¶ <#>Business class of service¶
<#>Field Work (FW)¶
<#>No Field Work (NFW)¶ <#>Residence class of service¶ <#>Field Work (FW)¶ <#>No Field Work (NFW)¶ <#>Calculation:¶ <#>∑ (Completion date – due date) ÷ (total completed orders with a SBC Midwest caused missed due date)¶

<p

<#>All CLECs¶
<#>SBC Midwest ¶
<#>SBC Midwest Affiliate¶
<#>Measurement Type:¶
<#>Tier 1 - None¶
<#>Tier 2 - None¶
<#>Benchmark:¶

March 17, 2006 Page 72 of 216



35. Percent Trouble Reports Within 30 Days (I-30) of Installation

Definition:

Percent of N, T, C orders that receive a network customer trouble report within 30 calendar days of service order completion.

Exclusions:

• Subsequent reports. A subsequent report is a repair report that is received while an existing repair report is open on the same number.

• Official Company Services from Retail.

• All disposition codes "11" (except subcode 11), "12", "13" and "14" trouble reports (excludable reports).

• Reports caused by customer provided equipment (CPE) or wiring.

- Trouble report received on the due date before service order completion.
- Orders that are not N, T, or C.
- Orders for ISDN products

Business Rules:

Includes trouble reports received the day that SBC Midwest personnel complete the service order through 30 calendar days after completion. The denominator for this measure is the total count of orders posted within the reporting month. However, the denominator will at a minimum be equal to the numerator. The numerator is the number of trouble reports received on or within 30 calendar days after service order completion and closed within the reporting month. This will include troubles taken on the day of completion found to be as a result of a UNE-P conversion.

Levels of Disaggregation:

POTS

Business class of service

- o Field Work (FW)
- o No Field Work (NFW)
- Residence class of service
 - o Field Work (FW)
 - o No Field Work (NFW)

UNE-P

- Business class of service
 - o Field Work (FW)
 - o No Field Work (NFW)
- Residence class of service
 - o Field Work (FW)

Deleted: ¶

Deleted: D

Deleted: &

Formatted: Bullets and Numbering

Deleted: Geographic ¶

Formatted: Indent: Left: 27.35 pt

Formatted: Indent: Left: 27.35 pt

March 17, 2006 Page 73 of 216

o No Field Work (NFW)

Calculation:

(Count of initial electronic and manual trouble reports issued on or within 30 calendar days after service order completion ÷ total orders) * 100

Report Structure:

Reported for -

- CLEC
- All CLECs
- SBC Midwest
- SBC Midwest Affiliate

Measurement Type:

IL/IN/MI/WI OH
Tier 1 Remedied High
Tier 2 Remedied High

Benchmark:

- Resale POTS Field Work Parity compared to SBC Midwest Retail Field Work (N, T, C order types), Business and Residence respectively.
- Resale POTS No Field Work Parity compared to SBC Midwest Retail No Field Work (N, T, C order types), Business and Residence respectively.
- UNE-P Field Work Parity compared to SBC Midwest Retail Field Work (N, T, C order types), Business and Residence respectively.
- UNE-P No Field Work Parity compared to SBC Midwest Retail No Field Work (N, T, C order types), Business and Residence respectively.

March 17, 2006 Page 74 of 216

Deleted:	
----------	--

SBC MIDWEST PERFORMANCE MEASUREMENT USER GUIDE

Version 2.5

Formatted: Indent: Left: 228 pt, First line: 24 pt, Space After: 0 pt

Deleted: 0d

Formatted: Font: 14 pt, Bold

Formatted: Indent: Left: 108 pt,

Space After: 0 pt

Redlined Version 2.0d for 2005 6MR Agreed-To Changes Implemented Thru February 2005

Deleted: 35.1 Percent UNE-P Trouble Reports On the Completion Date¶

<#>¶

<#>Definition: ¶

<#>Percent of C orders for UNE-P conversions that receive an electronic or manual trouble report on the day of completion. ¶
<#>Exclusions:¶

<#>Subsequent reports. A subsequent report is a repair report that is received while an existing repair report is open on

white an existing repair report is open on the same number. ¶ <#>Reports caused by customer provided equipment (CPE) or wiring. ¶ <#>Disposition codes "11" (except subcode 11), "12", & "13" reports (excludable reports).¶

<#>Orders for ISDN products¶

<#>Business Rules:¶

<#>Includes reports received on the day of completion for UNE-P conversion orders. The denominator for this measure is the total count of UNE-P orders posted within the reporting month. The numerator is the number of trouble reports received at any time on the day of completion. These will be reported the month that the trouble report is closed.

<#>Levels of Disaggregation:¶

<#>Geographic¶

<#>UNE –P No Field Work (NFW)¶

<#>Calculation:¶

<#>(Count of initial electronic or manual) trouble reports received on the day of service order completion ÷ total # of orders) * 100¶

<#>Report Structure:¶

<#>Reported for POTS Resale by - ¶

<#>CLEC¶
<#>All CLECs¶
<#>SBC Midwest¶

<#>Measurement Type:¶

<#>Tier 1 - None¶
<#>Tier 2 - None¶

<#>Benchmark:¶

... [19]

March 17, 2006 Page 75 of 216

	,	Deleted:
Y	/ /	
SBC MIDWEST PERFORMANCE MEASUREMENT USER GUIDE		
	4- /	Deleted: 0d
Version 2. <u>5</u>	/	Formatted: Indent: Left: 228 pt, First line: 24 pt, Space After: 0 pt
Redlined Version 2.0d for 2005 6MR Agreed-To Changes Implemented	4 、 /	Formatted: Font: 14 pt, Bold
Thru February 2005	/	Formatted: Indent: Left: 108 pt, Space After: 0 pt
Resale POTS and UNE Loop and Port Combinations - Maintenance		
Result 1 015 and 0112 Loop and 1 of Combinations - Maintenance		
27.1 Trouble Deport Date Not of Installation and Deport Deports		
37.1 Trouble Report Rate Net of Installation and Repeat Reports		
Definition:		
The number of electronic or manual customer trouble reports net of installation and repeat		
reports per 100 lines.		
Exclusions:		
 Trouble reports caused by customer provided equipment (CPE) or wiring. 		
• All disposition "11", "12" "13" and "14" trouble reports (excludable reports).		Deleted: and
• Trouble reports included in PM 35.	_	
 Trouble reports included in PM 41 		
 Trouble reports for ISDN products 		
 Official Company Services from Retail. 	4	Formatted: Bullets and Numbering
Business Rules:		
CLEC and SBC Midwest repair reports are entered into and tracked in the trouble		
management system. Reports are counted in the month they post as closed in the trouble		
management system		
Levels of Disaggregation;		Deleted: ¶
POTS	-	Geographic
 Business class of service 		
 Residence class of service 		
UNE-P,		Deleted: ¶
Calculation:		Deleted: Business class of service¶
(Total number of customer trouble reports net of installation and repeat reports) ÷ (Total		Residence class of service ¶

lines in service ÷ 100)

Report Structure:Reported for -

- CLEC
- All CLECs
- SBC Midwest
- SBC Midwest Affiliate

Measurement Type:

IL/IN/MI/WI ОН Deleted: Tier 1 Remedied High Deleted:

March 17, 2006 Page 76 of 216

Tier 2 Remedied High

Benchmark:

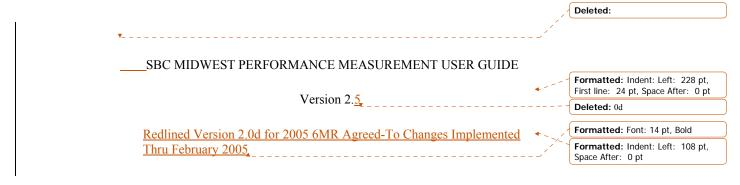
• POTS – Parity with SBC Midwest Retail, Business and Residence respectively.

• UNE-P – Parity with SBC Midwest Retail, Business and Residence combined,

Deleted: respectively

Formatted: Font: Not Bold

March 17, 2006 Page 77 of 216



38. Percent Missed Repair Commitments

Definition:

Percent of trouble reports not cleared by the commitment time due to SBC Midwest reasons.

Exclusions:

- Subsequent reports. A subsequent report is one that is received while an existing repair report is open.
- Reports caused by customer provided equipment (CPE) or wiring.
- All disposition codes "11", "12", "13" and "14" trouble reports (excludable reports).
- Trouble reports for ISDN products
- Official Company Services from Retail.

Business Rules:

The negotiated commitment date and time is established when the repair report is received. The cleared time is the date and time that SBC Midwest personnel clear the repair activity and complete the trouble report in the work and force systems. If this is after the commitment time, the report is flagged as a "Missed Commitment."

Levels of Disaggregation:

Geographic

POTS

- Business class of service
 - o Dispatch
 - No Dispatch
- Residence class of service
 - o Dispatch
 - o No Dispatch

UNE-P

- Business class of service
 - o Dispatch
 - o No Dispatch
- Residence class of service
 - o Dispatch
 - o No Dispatch

Calculation:

(# of trouble reports not cleared by the commitment time ÷ total trouble reports) * 100

Deleted: ¶

Formatted: Bullets and Numbering

March 17, 2006 Page 78 of 216

Report Structure:

Reported for -

- CLEC
- All CLECs
- SBC Midwest
- SBC Midwest Affiliate

Measurement Type:

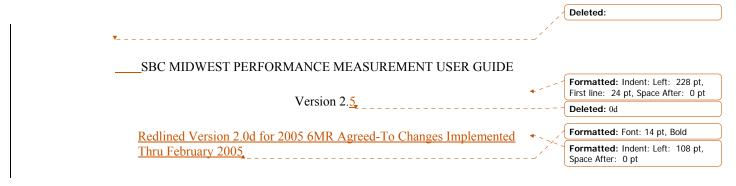
IL/IN/MI/WI OH
Tier 1 Remedied High
Tier 2 Remedied High

Benchmark:

• POTS – Parity with SBC Midwest Retail, Business and Residence, respectively.

• UNE-P – Parity with SBC Midwest Retail, Business and Residence, respectively.

March 17, 2006 Page 79 of 216



Deleted: D

Deleted: &

Formatted: Bullets and Numbering

39. Receipt To Clear Duration

Definition:

Average duration of customer trouble reports from the receipt of the customer trouble report to the time the trouble report is cleared.

Exclusions:

- Subsequent reports. A subsequent report is one that is received while an existing repair report is open.
- Reports caused by customer provided equipment (CPE) or wiring.
- All disposition codes "11", "12", "13" and "14" trouble reports (excludable reports).
- CLEC requested commitments.
- Trouble reports for ISDN products
- Official Company Services from Retail.

Business Rules:

The clock starts on the date and time SBC Midwest receives a trouble report. The clock stops on the date and time that SBC Midwest personnel clear the repair activity and complete the trouble report in WFA or LMOS.

Levels of Disaggregation:

Geographic

POTS

- Business class of service
 - o Dispatch
 - Affecting Service
 - Out of Service
 - o No Dispatch
 - Affecting Service
 - Out of Service
- Residence class of service
 - o Dispatch
 - Affecting Service
 - Out of Service
 - o No Dispatch
 - Affecting Service
 - Out of Service

UNE-P

• Business class of service

March 17, 2006 Page 80 of 216

SBC MIDWEST PERFORMANCE MEASUREMENT USER GUIDE

Version 2.5

Redlined Version 2.0d for 2005 6MR Agreed-To Changes Implemented

Formatted: Indent: Left: 228 pt, First line: 24 pt, Space After: 0 pt

Deleted: 0d

Formatted: Font: 14 pt, Bold

Formatted: Indent: Left: 108 pt,

Space After: 0 pt

- o Dispatch
 - Affecting Service

Thru February 2005

- Out of Service
- No Dispatch
 - Affecting Service
 - Out of Service
- Residence class of service
 - o Dispatch
 - Affecting Service
 - Out of Service
 - o No Dispatch
 - Affecting Service
 - Out of Service

Calculation:

Deleted: ¶

 \sum [(Date and time SBC Midwest clears trouble report) - (Date and time trouble report is received)] ÷ Total customer trouble reports

Report Structure:

Reported for -

- **CLEC**
- All CLECs
- SBC Midwest
- SBC Midwest Affiliate

Measurement Type:

IL/IN/MI/WI OH Tier 1 Remedied High Tier 2 Remedied High

Benchmark:.

- Resale POTS Dispatch Parity compared to SBC Midwest Retail Dispatch, Business and Residence respectively.
- Resale POTS No Dispatch Parity compared to SBC Midwest Retail No Dispatch Business and Residence respectively.
- UNE-P Dispatch Parity compared to SBC Midwest Retail Dispatch, Business and Residence respectively
- UNE-P No Dispatch Parity compared to SBC Midwest Retail No Dispatch, Business and Residence respectively.

March 17, 2006 Page 81 of 216

Deleted: D

Deleted: &

Formatted: Bullets and Numbering

40. Percent Out Of Service (OOS) < 24 Hours

Definition:

Percent of OOS trouble reports cleared in less than 24 hours.

Exclusions:

- Subsequent reports. A subsequent report is one that is received while an existing repair report is open.
- All disposition codes "11", "12", "13" and "14" trouble reports (excludable reports).

• Affecting Service reports.

- Reports caused by customer provided equipment (CPE) or wiring.
- No Access.
- CLEC extended commitments.
- Trouble reports for ISDN products
- Official Company Services from Retail.

Business Rules:

Utilize state specific Business Rule or Standard clock hours as appropriate.

Levels of Disaggregation:

Geographic

POTS

- Business class of service
- Residence class of service

UNE-P

- Business class of service
- Residence class of service

Calculation:

(# of OOS trouble reports < 24 hours ÷ total OOS trouble reports) * 100

Report Structure:

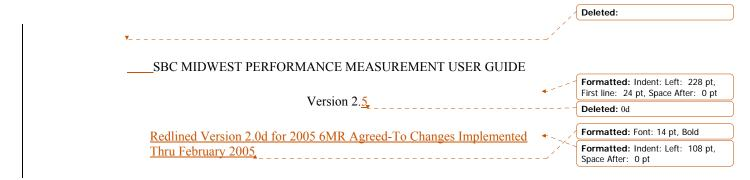
Reported for -

- CLEC
- All CLECs
- SBC Midwest
- SBC Midwest Affiliate

Measurement Type:

IL/IN/MI/WI OH
Tier 1 Remedied Med
Tier 2 None None

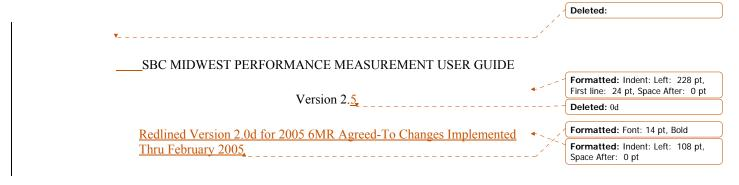
March 17, 2006 Page 82 of 216



Benchmark:

- POTS Parity with SBC Midwest Retail, Business and Residence respectively.
- UNE-P Parity with SBC Midwest Business and Residence respectively.

March 17, 2006 Page 83 of 216



41. Percent Repeat Reports

Definition:

Percent of customer trouble reports received within 30 calendar days of a previous customer report.

Exclusions:

- Subsequent reports. A subsequent report is one that is received while an existing repair report is open.
- All disposition codes "11", "12", "13" and "14" trouble reports (excludable reports).
- Reports caused by customer provided equipment (CPE) or wiring.
- Trouble reports for ISDN products
- Official Company Services from Retail.

Business Rules:

Includes customer trouble reports received within 30 calendar days of an original customer report. When the second report is received in 30 calendar days, the original report is marked as an Original of a Repeat, and the second report is marked as a Repeat. If a third report is received within 30 calendar days, the second report is marked as an Original of a Repeat as well as being a Repeat, and the third report is marked as a Repeat. In this case there would be two repeat reports. If either the original or the second report within 30 calendar days is a measured report, then the second report counts as a Repeat report.

Levels of Disaggregation:

Geographic

POTS

- Business class of service
- Residence class of service

UNE-P

- Business class of service
- Residence class of service

Calculation:

(# of network customer trouble reports received within 30 calendar days of a previous customer trouble report ÷ total network customer trouble reports) * 100

Report Structure:

Reported for -

- **CLEC**
- All CLECs
- SBC Midwest

Formatted: Bullets and Numbering

Deleted: D

Deleted: &

Formatted: Indent: Left: 9.35 pt,

Page 84 of 216

Deleted: ¶

First line: 36 pt

March 17, 2006

• SBC Midwest Affiliate

Measurement Type:

IL/IN/MI/WI OH
Tier 1 Remedied High
Tier 2 Remedied High

Benchmark:

• POTS – Parity with SBC Midwest Retail, Business and Residence respectively.

• UNE-P – Parity with SBC Midwest Business and Residence respectively.

Formatted: Font: Not Bold

March 17, 2006 Page 85 of 216

CLEC WI 5 Percentage of protectors not moved after technician visit (Issue O)

Definition:

Measures the percentage of times that a CLEC has to call SBC Midwest to replace a protector with a NID and move it to the outside of the house, where there has been an SBC Midwest technician at the premises within the last 30 days.

Exclusions:

• None

Business Rules:

If a CLEC is required to call SBC Midwest to replace a protector with a NID and move it to the outside of a structure when SBC Midwest has worked at that premises within 30 days of the report.

Levels of Disaggregation:

None

Calculation:

(Number of times when a SBC Midwest technician had been on site within the last 30 days ÷ Total number of CLEC service calls to move a NID) *100

Report Structure:

Reported for -

- CLEC
- All CLECs

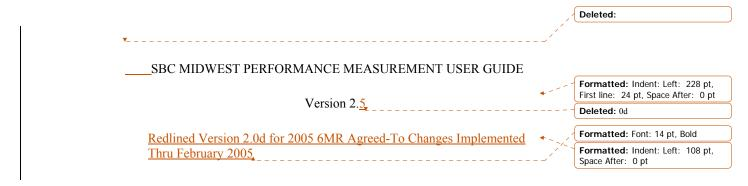
Measurement Type:

IL/IN/MI/WI OH
Tier 1 Remedied Med
Tier 2 Remedied Med

Benchmark:

15%.

March 17, 2006 Page 86 of 216



Deleted: c

Deleted: s

<u>Resale Specials and UNE Loop and Port Combinations combined by</u> SBC Midwest (excludes "Access" orders) - Provisioning

43. Average Installation Interval

Definition:

Average business days from LSR receipt application date to completion date for N, T, and C orders.

Exclusions:

- UNE and Interconnection Trunks and Resold POTS.
- Orders that are not N, T, or C.
- Circuits that have a customer requested Due Date greater than 20 business days.
- Official Company Service from Retail.
- Orders where the CLEC requested due date is greater than the standard/offered installation interval.
- Service requests involving major projects mutually agreed upon by CLECs and SBC Midwest or as defined as Projects on the CLEC Online website.

[The steps for access to the above Project information are: 1) Go to CLEC Online, 2) Select CLEC Handbook, 3) Choose a SBC Midwest State, 4) Select Ordering, 5) Select Due Date Matrix, 6) Select Resale matrix or UNE matrix.]

CLEC caused and/or end-user caused misses.

Business Rules:

The Application Date is the day that SBC Midwest receives the customer initiated service request. The Completion Date is the day that SBC Midwest personnel complete the service order activity by circuit. The base of items is out of WFA (Work Force Administration) and it is reported at an item or circuit level.

If an order is completed on a Saturday, Sunday, or Holiday, SBC Midwest will include that day in the calculation of interval.

Levels of Disaggregation:

Geographic

- · Resold Specials
 - o DDS

March 17, 2006 Page 87 of 216

SBC MIDWEST PERFORMANCE MEASUREMENT USER GUIDE

Version 2.5

Redlined Version 2.0d for 2005 6MR Agreed-To Changes Implemented

Formatted: Indent: Left: 228 pt, First line: 24 pt, Space After: 0 pt

Deleted: 0d

Formatted: Font: 14 pt, Bold

Formatted: Indent: Left: 108 pt, Space After: 0 pt

- DS1
- DS3
- Voice Grade Private Line (VGPL)
- o ISDN BRI
- o ISDN PRI
- o Any other services available for resale

Thru February 2005

- **UNE Loop and Port**
 - o ISDN BRI
 - ISDN PRI
 - o Other combinations

Calculation:

 $[\Sigma \text{ (completion date - application date)}] \div (\text{Total circuits completed})$

Report Structure:

Reported for -

- CLEC
- All CLECs
- SBC Midwest
- SBC Midwest Affiliate

Measurement Type:

Tier 1 – None

Tier 2 – None

Benchmark:

• Parity with SBC Midwest Retail.

Formatted: Bulleted + Level: 1 + Aligned at: 45.35 pt + Tab after: 63.35 pt + Indent at: 63.35 pt

March 17, 2006 Page 88 of 216

Deleted: s

44. Percent Specials Installations Completed Within Customer Requested Due Date

Definition:

Percent Specials installations completed within the customer requested due date when that date is greater than or equal to the standard offered interval or, if expedited (accepted or not accepted), the date agreed to by SBC Midwest.

Exclusions:

- UNE and Interconnection Trunks.
- Orders that are not N, T, or C.
- Official Company Service from Retail.
- Orders where CLECs are charged expedite charges
- Facility misses counted in PM 47
- CLEC caused and/or end-user caused misses.

Business Rules:

The Application Date is the day that SBC Midwest receives the customer initiated service request. The Completion Date is the day that SBC Midwest personnel complete the service order activity by circuit. The base of items is out of WFA (Work Force Administration) and it is reported at an item or circuit level.

If an order is completed on a Saturday, Sunday, or Holiday, SBC Midwest will include that day in the calculation of interval.

Levels of Disaggregation:

Geographic

- · Resold Specials
 - o DDS
 - o DS1
 - o DS3
 - o Voice Grade Private Line (VGPL)
 - o ISDN BRI
 - o ISDN PRI
 - o Any other services available for resale
- UNE Loop and Port
 - o ISDN BRI
 - o ISDN PRI
 - Other combinations

March 17, 2006 Page 89 of 216

Calculation:

(# of circuits installed within the customer requested due date \div total circuits installed) * 100

Report Structure:

Reported for -

- CLEC
- All CLECs
- SBC Midwest
- SBC Midwest Affiliate

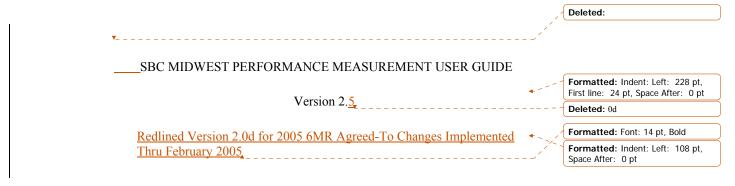
Measurement Type:

IL/IN/MI/WI OH
Tier 1 Remedied High
Tier 2 Remedied High

Benchmark:

• Parity with SBC Midwest Retail.

March 17, 2006 Page 90 of 216



Deleted: c

Deleted: s

45. Percent SBC Midwest Caused Missed Due Dates

Definition:

Percentage of N, T, and C orders by circuit where installations were not completed by the due date as a result of an SBC Midwest caused missed due date.

Exclusions:

- UNE and Interconnection Trunks.
- Orders that are not N, T, or C.
- Official Company Service from Retail.
- Facility misses counted in PM 47.
- CLEC caused misses excluded from the numerator.

Business Rules:

This includes items completed after the Due Date, due to an SBC Midwest reason. The source is WFA (Work Force Administration) and is at an item or circuit level. Specials are selected based on a specific service code off of the circuit ID.

This measure includes, in both the numerator and denominator, the number of orders canceled after an SBC Midwest-caused missed due date.

Levels of Disaggregation:

Geographic

- · Resold Specials
 - o DDS
 - o DS1
 - o DS3
 - o Voice Grade Private Line (VGPL)
 - o ISDN BRI
 - o ISDN PRI
 - o Any other services available for resale
- UNE Loop and Port
 - o ISDN BRI
 - o ISDN PRI
 - o Other combinations

Calculation:

(# of circuits with SBC Midwest caused missed due dates or canceled after the due date that were caused by SBC Midwest ÷ total circuits installed and those canceled after the due date that were caused by SBC Midwest) * 100

Report Structure:

March 17, 2006 Page 91 of 216

Reported for -

- CLEC
- All CLECs
- SBC Midwest
- SBC Midwest Affiliate

Measurement Type:

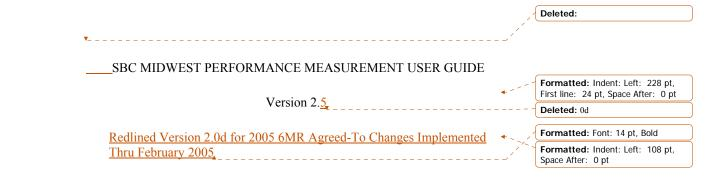
Tier 1 – None

Tier 2 - None

Benchmark:

• Parity with SBC Midwest Retail.

March 17, 2006 Page 92 of 216



Formatted: Bullets and Numbering

46. Percent Trouble Reports Within 30 Days (I-30) of Installation

Definition:

Percent of N, T, and C orders by circuit that receive a network customer trouble report within 30 calendar days of service order completion.

Exclusions:

- UNE and Interconnection Trunks.
- Orders that are not N, T, or C.
- All disposition "11", "12", "13" and "14" trouble reports (excludable reports)
- Official Company Services from Retail.
- Trouble report received on the due date before service order completion.
- Trouble reports that are coded to Customer Premise Equipment (CPE), Interexchange Carrier/Competitive Access Provider, and Informational
- Subsequent reports. A subsequent report is a repair report that is received while an existing repair report is open on the same number.

Business Rules:

A trouble report is counted if it is flagged in WFA (Work Force Administration) as a trouble report that had a service order completion within 30 calendar days. It cannot be a repeat report and must be a measured report. The order flagged against must be an addition in order for the trouble report to be counted. Specials are selected based on a specific service code off of the circuit ID.

The denominator for this measure is the total count of orders by circuit posted within the reporting month. However, the denominator will at a minimum be equal to the numerator. The numerator is the number of trouble reports received within 30 days after service order completion and closed within the reporting month.

Levels of Disaggregation:

Geographic

- Resold Specials
 - o DDS
 - o DS1
 - o DS3
 - o Voice Grade Private Line (VGPL)
 - o ISDN BRI
 - o ISDN PRI
 - o Any other services available for resale
- UNE Loop and Port

March 17, 2006 Page 93 of 216

- o ISDN BRI
- o ISDN PRI
- o Other combinations

Calculation:

[# of circuits that receive a network customer trouble report within 30 calendar days after service order completion ÷ total circuits installed] * 100

Report Structure:

Reported for -

- CLEC
- All CLECs
- SBC Midwest
- SBC Midwest Affiliate

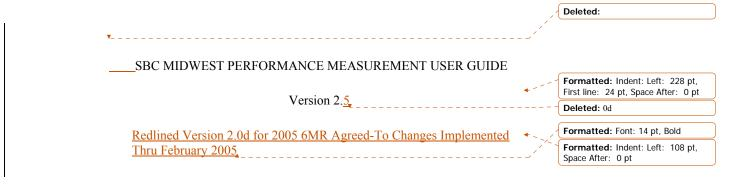
Measurement Type:

IL/IN/MI/WI OH
Tier 1 Remedied High
Tier 2 Remedied High

Benchmark:

• Parity with SBC Midwest Retail.

March 17, 2006 Page 94 of 216



Formatted: Bullets and Numbering

47. Percent SBC Midwest Missed Due Dates Due To Lack Of Facilities

Definition:

Percentage of N, T, and C orders by circuit with missed committed due dates due to lack of facilities.

Exclusions:

- UNE and Interconnection Trunks.
- Orders that are not N, T, or C.
- Official Company Services from Retail.

Business Rules:

Includes orders with a completion date that is greater than the due date based on an SBC Midwest missed reason code for lack of facilities. This measurement is reported at a circuit level for all specials. Count any unsolicited FOC which modifies the due date as a missed due date.

Levels of Disaggregation:

Geographic

- Resold Specials
 - o DDS
 - o DS1
 - o DS3
 - o Voice Grade Private Line (VGPL)
 - o ISDN BRI
 - o ISDN PRI
 - o Any other services available for resale
- UNE Loop and Port
 - o ISDN BRI
 - o ISDN PRI
 - o Other combinations

NOTE: All the above disaggregations also reported for > 30 calendar days.

Calculation:

(# of circuits with missed committed due dates due to lack of facilities \div total circuits installed) * 100

Report Structure:

Reported for -

- CLEC
- All CLECs

March 17, 2006 Page 95 of 216

SBC Midwest

SBC Midwest Affiliate

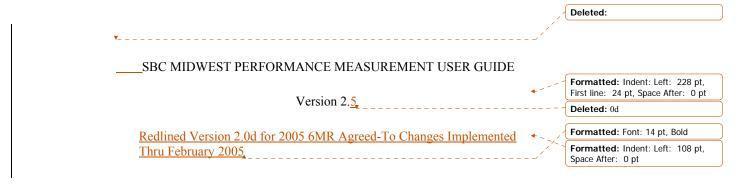
Measurement Type:

IL/IN/MI/WI OH
Tier 1 Remedied High
Tier 2 Remedied High

Benchmark:

• Parity with SBC Midwest Retail.

March 17, 2006 Page 96 of 216



Formatted: Bullets and Numbering

49. Average Delay Days For SBC Midwest Caused Missed Due Dates

Definition:

Average calendar days from due date to completion date on company missed circuits.

Exclusions:

- UNE and Interconnection Trunks.
- Orders that are not N, T, or C.
- Official Company Services from Retail.

Business Rules:

The calculation is the difference in calendar days between the completion date and the due date. The source is WFA (Work Force Administration) and is at an item or circuit level. Specials are selected based on a specific service code off of the circuit ID.

Levels of Disaggregation:

Geographic

- Resold Specials
 - o DDS
 - o DS1
 - o DS3
 - o Voice Grade Private Line (VGPL)
 - o ISDN BRI
 - o ISDN PRI
 - o Any other services available for resale
- UNE Loop and Port
 - o ISDN BRI
 - o ISDN PRI
 - Other combinations

Calculation:

 Σ (Completion date – committed circuit due date) \div (Total completed circuits with a SBC Midwest caused missed due date)

Report Structure:

Reported for -

- CLEC
- All CLECs
- SBC Midwest
- SBC Midwest Affiliate

March 17, 2006 Page 97 of 216

Measurement Type:

Tier 1 – None

Tier 2 – None

Benchmark:

• Parity with SBC Midwest Retail

March 17, 2006 Page 98 of 216

50. Percent SBC Midwest Caused Missed Due Dates > 30 days

Definition:

Percentage of circuits where installation was completed greater than 30 calendar days following the due date.

Exclusions:

- CLEC caused and/or end-user caused misses.
- UNE and Interconnection Trunks.
- Orders that are not N, T, or C.
- Official Company Services from Retail.

Business Rules:

This includes items completed after the Due Date, due to an SBC Midwest reason. This measurement is reported at a circuit level for all Specials.

Levels of Disaggregation:

Geographic

- · Resold Specials
 - o DDS
 - o DS1
 - o DS3
 - o Voice Grade Private Line (VGPL)
 - o ISDN BRI
 - o ISDN PRI
 - o Any other services available for resale
- UNE Loop and Port
 - o ISDN BRI
 - o ISDN PRI
 - Other combinations

Calculation:

(# of circuits completed greater than 30 days following the due date \div total installed circuits) * $100\,$

Report Structure:

Reported for -

- CLEC
- All CLECs
- SBC Midwest
- SBC Midwest Affiliate

March 17, 2006 Page 99 of 216

Formatted: Bullets and Numbering

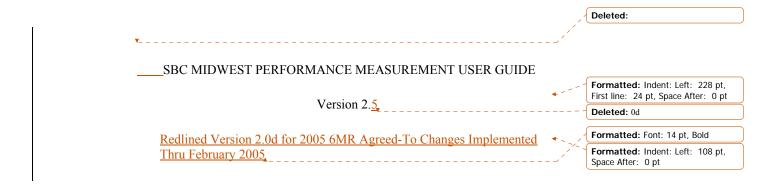
Measurement Type:

IL/IN/MI/WI OH
Tier 1 Remedied Med
Tier 2 None None

Benchmark:

• Parity with SBC Midwest Retail.

March 17, 2006 Page 100 of 216



<u>Resale Specials & UNE Loop and Port Combinations combined by</u> SBC Midwest (excludes "Access" orders) - Maintenance

52. Mean Time To Restore

Definition:

Average duration of network customer trouble reports from the receipt of the customer trouble report to the time the trouble report is cleared.

Exclusions

- UNE and Interconnection Trunk.
- No Access Time.(except for non-design ISDN)
- Delayed Maintenance Time. (except for non-design ISDN)
- CLEC extended commitments
- Trouble reports coded to Customer Premise Equipment, Interexchange Carrier/Competitive Access Provider, and Informational
- All disposition "11", "12", "13" and "14" trouble reports (excludable reports)
- Official Company Services from Retail

Business Rules:

The start time is when the customer report is received and the stop time is when the report is closed in WFA. Specials are selected based on a specific service code of the circuit ID.

Levels of Disaggregation:

Geographic

- Resold Specials
 - o DDS
 - o DS1
 - o DS3
 - o Voice Grade Private Line (VGPL)
 - o ISDN BRI
 - o ISDN PRI
 - o Any other services available for resale
- UNE Loop and Port
 - o ISDN BRI
 - o ISDN PRI

Formatted: Bullets and Numbering

Formatted: Indent: Left: 27 pt

March 17, 2006 Page 101 of 216

o Other combinations

Calculation:

 \sum [(Date and time trouble report is cleared) - (date and time trouble report is received)] \div total network customer trouble reports

Report Structure:

Reported for -

- CLEC
- All CLECs
- SBC Midwest
- SBC Midwest Affiliate

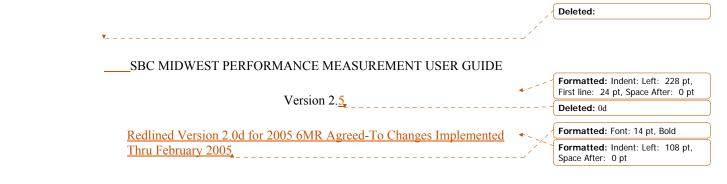
Measurement Type:

IL/IN/MI/WIOHTier 1RemediedHighTier 2RemediedHigh

Benchmark:

• Parity with SBC Midwest Retail.

March 17, 2006 Page 102 of 216



Formatted: Bullets and Numbering

53. Percent Repeat Reports

Definition:

Percentage of network customer trouble reports received within 30 calendar days of a previous customer report.

Exclusions:

- UNE and Interconnection Trunk
- Trouble reports coded to Customer Premise Equipment, Interexchange Carrier/Competitive Access Provider, and Informational
- All disposition "11", "12", "13" and "14" trouble reports (excludable reports)
- Official Company Services from Retail

Business Rules:

Includes customer trouble reports received within 30 calendar days of an original customer report. When the second report is received in 30 days, the original report is marked as an Original of a Repeat, and the second report is marked as a Repeat. If a third report is received within 30 days, the second report is marked as an Original of a Repeat as well as being a Repeat, and the third report is marked as a Repeat. In this case there would be two repeat reports. If either the original or the second report within 30 days is a measured report, then the second report counts as a Repeat report.

Levels of Disaggregation:

Geographic

- Resold Specials
 - o DDS
 - o DS1
 - o DS3
 - o Voice Grade Private Line (VGPL)
 - o ISDN BRI
 - o ISDN PRI
 - o Any other services available for resale
- UNE Loop and Port
 - o ISDN BRI
 - ISDN PRI
 - o Other combinations

Calculation:

(# of network customer trouble reports received within 30 calendar days of a previous customer trouble report \div total network customer trouble reports) * 100

March 17, 2006 Page 103 of 216

Report Structure:

Reported for -

- CLEC
- All CLECs
- SBC Midwest
- SBC Midwest Affiliate

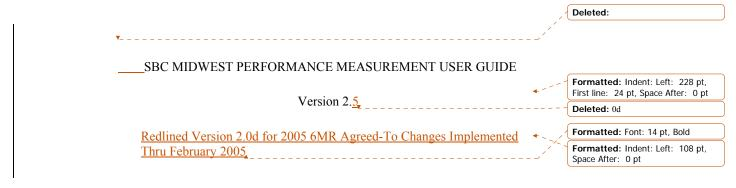
Measurement Type:

IL/IN/MI/WI OH
Tier 1 Remedied High
Tier 2 Remedied High

Benchmark:

• Parity with SBC Midwest Retail

March 17, 2006 Page 104 of 216



54.1 Trouble Report Rate Net of Installation and Repeat Reports

Definition:

The number of customer trouble reports exclusive of installation and repeat reports within a calendar month per 100 circuits.

Exclusions:

- UNE and Interconnection Trunks
- Trouble reports coded to Customer Premise Equipment, Interexchange Carrier/Competitive Access Provider, and Informational
- All disposition "11", "12", "13" and "14" trouble reports (excludable reports)
- Official Company Services from Retail
- Trouble Reports included in PM 46.
- Customer Trouble Reports included in PM 53.

Business Rules:

CLEC and SBC Midwest repair reports are entered into and tracked via WFA. Reports are counted in the month they post.

Levels of Disaggregation:

- Resold Specials
 - o DDS
 - o DS1
 - o DS3
 - o Voice Grade Private Line (VGPL)
 - o ISDN BRI
 - o ISDN PRI
 - o Any other services available for resale
- UNE Loop and Port
 - o ISDN BRI
 - o ISDN PRI
 - o Other combinations

Calculation:

[Count of trouble reports exclusive of installation and repeat reports \div (Total in-service circuits \div 100)]

Report Structure:

Reported for -

CLEC

Deleted: ¶ Geographic

Formatted: Bullets and Numbering

Formatted: Font color: Red

March 17, 2006 Page 105 of 216

All CLECs

- SBC Midwest
- SBC Midwest Affiliate

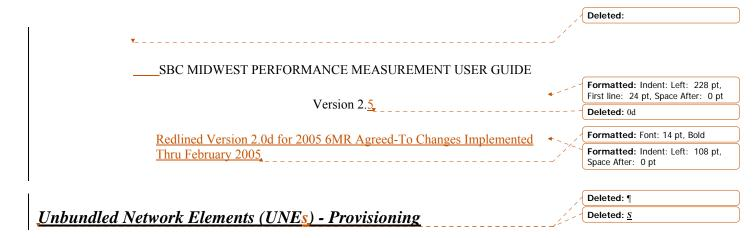
Measurement Type:

IL/IN/MI/WI OH
Tier 1 Remedied High
Tier 2 Remedied High

Benchmark:

• Parity with SBC Midwest Retail

March 17, 2006 Page 106 of 216



55. Average Installation Interval

Definition:

Average business days from application date to completion date for N, T, and C orders. The "X" business days is determined based on quantity of UNE loops ordered and the associated standard interval.

Exclusions:

- Resold Specials and Interconnection Trunks.
- UNE-P captured in the POTS or Specials measurements.
- Orders that are not N, T, or C.
- CLEC requested due dates greater than "X" business days as set out below.
- CLEC caused and/or end-user caused misses.
- Orders included in Measure 55.2
- CFA expedites
- Orders where the requested due date is greater than the standard/offered installation interval.
- Service requests involving major projects mutually agreed upon by CLECs and SBC Midwest or as defined as Projects in CLEC Online.

[The steps for access to the above Project information are: 1) Go to CLEC Online, 2) Select CLEC Handbook, 3) Choose a SBC Midwest State, 4) Select Ordering, 5) Select Due Date Matrix, 6) Select Resale matrix or UNE matrix.]

Business Rules:

The Application Date is the day that SBC Midwest receives the customer initiated service request. The Completion Date is the day that SBC Midwest personnel complete the service order activity. The base of items is out of WFA (Work Force Administration).

If an order is completed on a Saturday, Sunday, or Holiday, SBC Midwest will include that day in the calculation of interval.

For DSL Loop Orders: The Application Date is the day that the CLEC authorizes SBC Midwest to provision the DSL based on the loop qualification. If the loop qualification

March 17, 2006 Page 107 of 216

Deleted: (includes PRI)

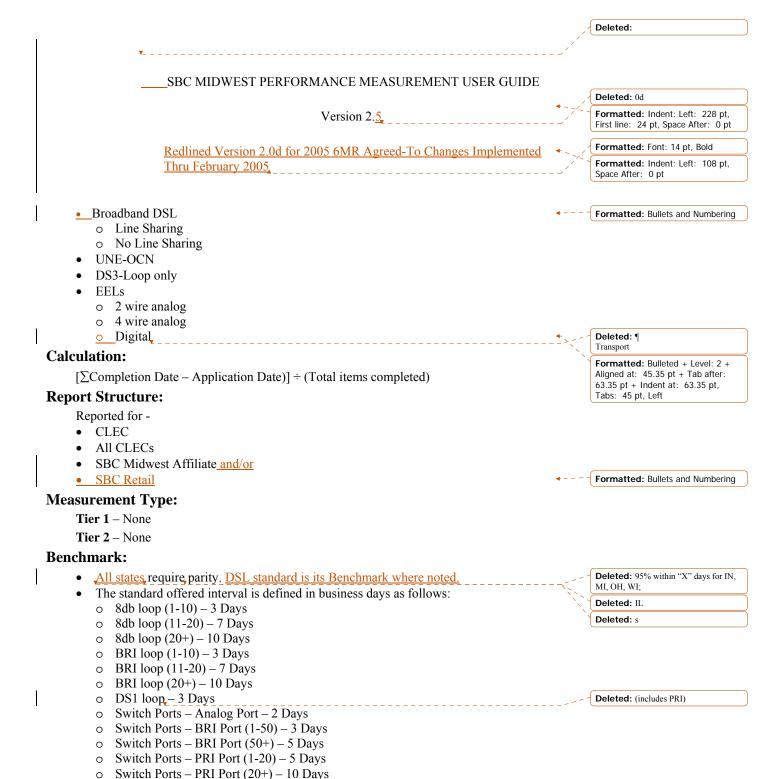
determines that no conditioning is required, SBC Midwest will initiate the service order when the loop qualification is returned from SBC Midwest engineering which will also be the application date. If conditioning is required, SBC Midwest will reject the order back to the CLEC and wait for a supplement from the CLEC notifying SBC Midwest of the appropriate action to take. If the CLEC supplements the DSL order, SBC Midwest will issue the order and the application date will be the date that SBC Midwest receives the supplement. The Completion Date is the day that SBC Midwest personnel complete the service order activity. The base of items is out of WFA (Work Force Administration) and it is reported at a circuit level. If an order is completed on a Saturday, Sunday, or Holiday, SBC Midwest will include that day in the calculation of interval.

Levels of Disaggregation:

Geographic

- 8db loop (1-10)
- 8db loop (11-20)
- 8db loop (20+)
- BRI loop (1-10)
- BRI loop (11-20)
- BRI loop (20+)
- DS1 loop
- Switch Ports Analog Port
- Switch Ports BRI Port (1-50)
- Switch Ports BRI Port (50+)
- Switch Ports PRI Port (1-20)
- Switch Ports PRI Port (20+)
- DS1 Trunk Port (1 to 10)
- DS1 Trunk Port (11 to 20)
- DS1 Trunk Port (20+)
- Dedicated Transport (DS0, DS1, and DS3) (1 to 10)
- Dedicated Transport (DS0, DS1, and DS3) (11 to 20)
- Dedicated Transport (DS0, DS1, and DS3) (20+) and all other types
- DSL Loops requiring conditioning
 - o Line Sharing
 - No Line Sharing
- DSL Loops requiring no conditioning
 - o Line Sharing
 - No Line Sharing

March 17, 2006 Page 108 of 216



March 17, 2006 Page 109 of 216

SBC MIDWEST PERFORMANCE MEASUREMENT USER GUIDE

Version 2.5

Formatted: Indent: Left: 228 pt, First line: 24 pt, Space After: 0 pt

Deleted: 0d

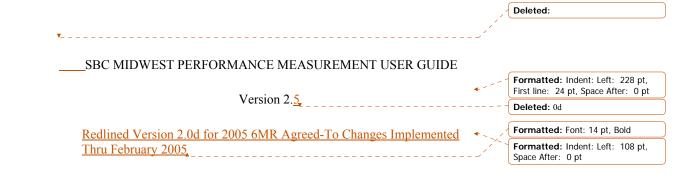
Formatted: Font: 14 pt, Bold

Formatted: Indent: Left: 108 pt, Space After: 0 pt

Redlined Version 2.0d for 2005 6MR Agreed-To Changes Implemented Thru February 2005.

- o DS1 Trunk Port (1 to 10) − 3 Days
- o DS1 Trunk Port (11 to 20) 5 Days
- o DS1 Trunk Port (20+) ICB
- Dedicated Transport (DS0, DS1, and DS3) (1 to 10) 3 Days
- o Dedicated Transport (DS0, DS1, and DS3) (11 to 20) 5 Days
- Dedicated Transport (DS0, DS1, and DS3) (20+) and all other types ICB
- DSL Loops requiring conditioning
 - o Line Sharing Parity.
 - o No Line Sharing–10 Business Day; Critical z-value applies.(all states)
- DSL Loops requiring no conditioning
 - o Line Sharing Parity
 - o No Line Sharing 5 Business Days; Critical z-value applies (all states)
- Broadband DSL
 - o Line Sharing Parity
 - o No Line Sharing 5 Business Days (all states)
- UNE-OCN Parity with Retail OCN (all states)
- DS3-Loop only Parity with Retail DS3 (all states)
- EELs
 - o 2 wire analog Parity with Retail VGPL (all states)
 - o 4 wire analog Parity with Retail VGPL (all states)
 - o Digital Parity with Retail DS1 (all states)

March 17, 2006 Page 110 of 216



55.2 Average Installation Interval for Loop With LNP

Definition:

Average business days from the receipt of an accurate LSR to completion date for N, T, and C orders excluding customer caused misses and customer requested due date greater than "X" business days. The "X" business days is determined based on quantity of UNE loops ordered and the associated standard interval.

Exclusions:

- Resold Specials and Interconnection Trunks
- UNE-P captured in the POTS or Specials measurements
- Orders that are not N, T, or C
- Customer requested due dates greater than "X" business days. X is defined as follows:

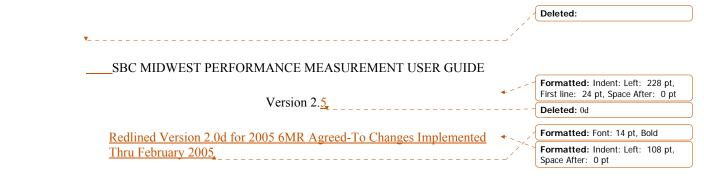
	Std. Inter	val "X" Days	
Non-CHC Excluding FDT			
0	Loop with LNP $(1-10) - 3$ days	4 days	
0	Loop with LNP $(11-20) - 7$ days	s 8 days	
0	Loop with LNP $(21+) - 10$ days	11 days	
CHC			
0	Loop with LNP $(1-10)$ – 5 da	ys 6 days	
0	Loop with LNP $(11-20) - 7$ day	s 8 days	
0	Loop with LNP $(21-24) - 10 \text{ da}$	y <u> </u>	
FDT			
0	Loop with LNP $(1-10)$ – 5 da	ys 6 days	
0	Loop with LNP $(11-20) - 7$ day	s 8 days	
0	Loop with LNP $(21-24) - 10 da$	ys 11 days	

- CLEC caused and/or end-user caused misses
- NPAC caused delays unless caused by SBC Midwest
- Orders where CLECs are charged expedite charges
- Service requests/order involving major projects mutually agreed upon by CLECs and SBC Midwest. For Loop with LNP, a project is defined as >100 lines, circuits and/or telephone numbers.

Business Rules:

The start time is the date of the receipt of an accurate LSR. The Completion Date is the day that SBC Midwest personnel complete the service order activity. From an interval perspective, an LSR received before 3PM is considered to be received on that day, an LSR received after 3PM is

March 17, 2006 Page 111 of 216



considered to be received the next day. The base of items is out of WFA (Work Force Administration) and it is reported at an order level to account for different measurement standards based on the number of circuits per order.

If an order is completed on a Saturday, Sunday, or Holiday, SBC Midwest will include that day in the calculation of interval.

Levels of Disaggregation:

Geographic

- CHC
 - o Loop with LNP (1-10)
 - o Loop with LNP (11-20)
 - o Loop with LNP (21-24)
- Non CHC Excluding FDT
 - o Loop with LNP (1-10)
 - o Loop with LNP (11-20)
 - o Loop with LNP (21+)
- FDT
 - o Loop with LNP (1-10)
 - o Loop with LNP (11-20)
 - o Loop with LNP (21-24)

Calculation:

 $[\Sigma \text{ (completion date } - \text{ application date)}] \div (\text{Total number of items completed})$

Report Structure:

Reported for -

- CLEC
- All CLECs
- SBC Midwest Affiliate

Measurement Type:

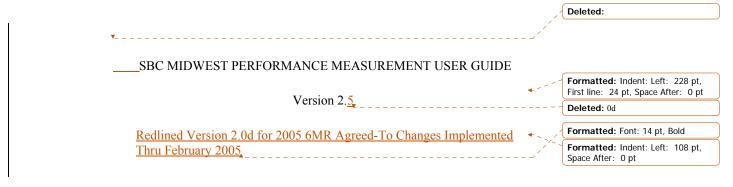
Tier 1 - None

Tier 2 – None

Benchmark:

Diagnostic

March 17, 2006 Page 112 of 216



56. Percent Installations Completed Within Customer Requested Due Date

Definition:

Percent installations completed within customer requested due date when that date is later than or equal to the standard offered interval as defined in the CLEC manual or, if expedited (accepted or not accepted), the date agreed to by SBC Midwest.

Exclusions:

- Resold Specials and Interconnection Trunks.
- UNE-P captured in the POTS or Specials measurements.
- Orders that are not N, T, or C.
- CLEC caused and/or end-user caused misses.
- Orders where CLECs are charged expedite charges
- Orders included in Measurement 56.1
- Facility misses counted in PM 60.

Business Rules:

The Application Date is the day that SBC Midwest receives the customer initiated service request. The Completion Date is the day that SBC Midwest personnel complete the service order activity. The base of items is out of WFA (Work Force Administration).

If an order is completed on a Saturday, Sunday, or Holiday, SBC Midwest will include that day in the calculation of interval.

Deleted: (includes PRI)

Levels of Disaggregation:

Geographic

- 8db loop (1-10)
- 8db loop (11-20)
- 8db loop (20+)
- BRI loop (1-10)
- BRI loop (11-20)
- BRI loop (20+)
- DS1 loop
- Switch Ports Analog Port
- Switch Ports BRI Port (1-50)
- Switch Ports BRI Port (50+)
- Switch Ports PRI Port (1-20)
- Switch Ports PRI Port (20+)
- DS1 Trunk Port (1 to 10)

March 17, 2006 Page 113 of 216

SBC MIDWEST PERFORMANCE MEASUREMENT USER GUIDE

Version 2.5

Redlined Version 2.0d for 2005 6MR Agreed-To Changes Implemented
Thru February 2005

Thru February 2005

Deleted:

Formatted: Indent: Left: 228 pt,
First line: 24 pt, Space After: 0 pt

Deleted: 0d

Formatted: Font: 14 pt, Bold

Formatted: Indent: Left: 108 pt,
Space After: 0 pt

- DS1 Trunk Port (11 to 20)
- DS1 Trunk Port (20+)
- Dedicated Transport (DS0, DS1, and DS3) (1 to 10)
- Dedicated Transport (DS0, DS1, and DS3) (11 to 20)
- Dedicated Transport (DS0, DS1, and DS3) (20+) and all other types.
- DSL loops with No Line Sharing
 - o Non Conditioned
 - o Conditioned
- DSL loops with Line Sharing
 - o Non Conditioned
 - o Conditioned
- UNE Loop Projects (Service requests/orders with >100 lines, circuits and/or telephone numbers, or mutually agreed to) all orders included in the Projects disaggregation are excluded from any other disaggregations.
- Broadband DSL
 - o Line Sharing
 - o No Line Sharing
- UNE-OCN
- DS3-Loop only
- EELS
 - o 2 wire analog
 - o 4 wire analog
 - o Digital

Deleted: ¶
Transport

Deleted: ¶

Deleted: n

Calculation:

(# of items installed within the customer requested due date ÷ total items) * 100

Report Structure:

Reported for -

- CLEC
- All CLECs
- SBC Midwest Affiliate

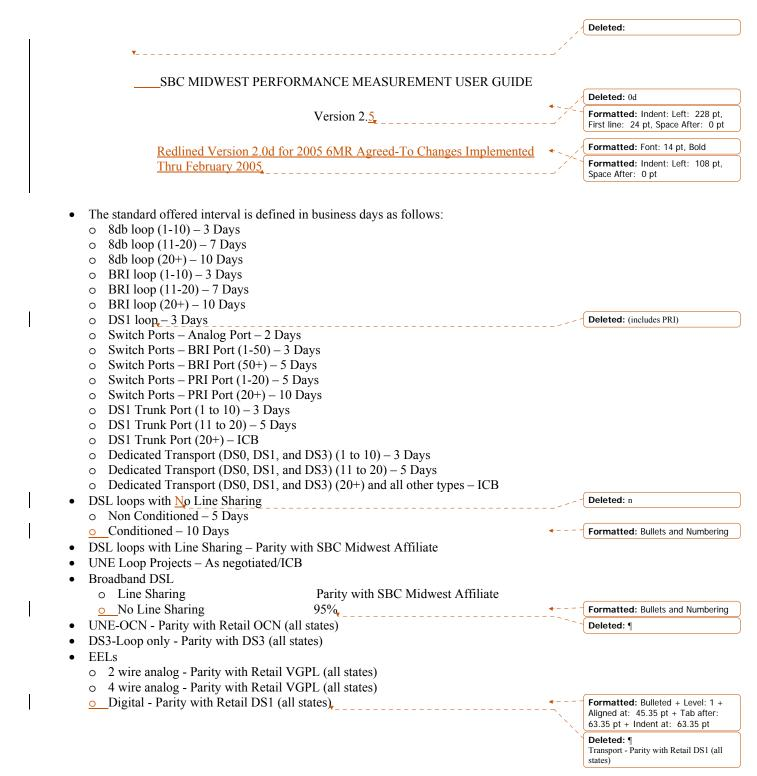
Measurement Type:

IL/IN/MI/WI OH
Tier 1 Remedied High
Tier 2 Remedied High


Benchmark:

• 95% within "X" days for IN, MI, OH, WI; IL requires parity.

March 17, 2006 Page 114 of 216



March 17, 2006 Page 115 of 216



56.1 Percent Installations Completed Within the Customer Requested Due Date for Loop With LNP

Definition:

Percent installations completed within the customer requested due date when that date is greater than or equal to the standard offered interval as defined in the CLEC manual or, if expedited (accepted or not accepted), the date agreed to by SBC Midwest.

Exclusions:

- Resold Specials and Interconnection Trunks.
- UNE-P captured in the POTS or Specials measurements.
- Orders that are not N, T, or C.
- CLEC caused and/or end-user caused misses.
- NPAC caused delays unless caused by SBC Midwest.

Business Rules:

The start time is the date of the receipt of an accurate LSR. The Completion Date is the day that SBC Midwest personnel complete the service order activity. If the CLEC submits the LSR prior to 3:00 p.m. the CLEC may request a 3-day interval. If the LSR is submitted after 3:00 p.m. the CLEC can request a 4-day interval. The base of items is out of WFA (Work Force Administration) and it is reported at an order level to account for different measurement standards based on the number of circuits per order.

Levels of Disaggregation:

- Aggregate
 - o Loop with LNP (1-10)
 - o Loop with LNP (11-20)
 - o Loop with LNP (>20)
- CHC Diagnostic
 - o Loop with LNP (1-10)
 - o Loop with LNP (11-20)
 - o Loop with LNP (21-24)
- FDT Diagnostic
 - o Loop with LNP (1-10)
 - o Loop with LNP (11-20)
 - o Loop with LNP (21-24)
- Projects (As mutually agreed upon by CLECs and SBC Midwest or as defined as Projects on the CLEC Online website.)

March 17, 2006 Page 116 of 216

[The steps for access to the above Project information are: 1) Go to CLEC Online, 2) Select CLEC Handbook, 3) Choose a SBC Midwest State, 4) Select Ordering, 5) Select Due Date Matrix, 6) Select Resale matrix or UNE matrix.]

• Loop with LNP (Service request/order with >100 lines, circuits and/or telephone numbers, or mutually agreed to) – all service requests/orders included in the Projects disaggregation are excluded from any other disaggregation.

Calculation:

(Count of N, T, C orders installed within customer requested due date ÷ total N, T, C orders excluding those requested earlier than the standard offered interval) * 100

Report Structure:

Reported for -

- CLEC
- All CLECs

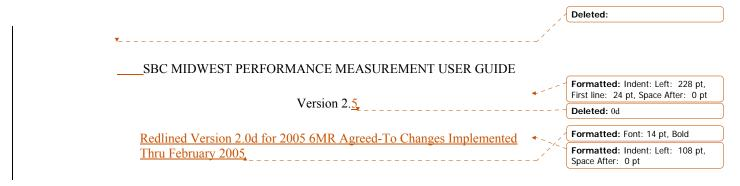
Measurement Type:

IL/IN/MI/WI OH
Tier 1 Remedied High
Tier 2 Remedied High

Benchmark:

- 95% within the customer requested due date for Aggregate and Projects only.
- CHC and FDT are provided on a diagnostic basis and are not subject to damages or assessments.

March 17, 2006 Page 117 of 216



58. Percent SBC Midwest Caused Missed Due Dates

Definition:

Percentage of items where installations are not completed by the negotiated due date.

Exclusions:

- Resold Specials and Interconnection Trunks.
- UNE-P captured in the POTS or Specials measurements.
- Orders that are not N, T, or C.
- CLEC caused misses excluded from the numerator.
- Orders included in CLEC WI 11 FMOD Forms B, C, D Percentage of Due Dates Met
- Facility misses counted in PM 60.

Business Rules:

This includes items completed after the Due Date, due to a SBC Midwest reason. This measurement is reported at a circuit level for all UNEs. Count any unsolicited FOC which modifies the due date as a missed due date.

The number of items on orders canceled after a SBC Midwest-caused missed due date is included in both the numerator and denominator

Levels of Disaggregation:

Geographic

- 8.0 dB Loops Without Test Access
- BRI Loop Without Test Access
- ISDN BRI Port
- DS1 Loop Without Test Access
- Dedicated Transport
 - o DS1
 - o DS3
- Subtending Channel
 - o 23B
 - o 1D
- Analog Trunk Port
- Analog Switch Port
- Subtending Digital Direct Combination Trunks
- Dark Fiber
- DSL Loops
 - o Line Sharing

March 17, 2006 Page 118 of 216

SBC MIDWEST PERFORMANCE MEASUREMENT USER GUIDE Formatted: Indent: Left: 228 pt, First line: 24 pt, Space After: 0 pt Version 2.5 Deleted: 0d Formatted: Font: 14 pt, Bold Redlined Version 2.0d for 2005 6MR Agreed-To Changes Implemented Formatted: Indent: Left: 108 pt, Thru February 2005 Space After: 0 pt No Line Sharing Formatted: Bullets and Numbering **Broadband DSL** o Line Sharing o No Line Sharing **UNE-OCN** DS3-Loop only **EELs** o 2 wire analog o 4 wire analog o Digital Deleted: ¶ Transport **Calculation:**

Deleted:

(# of UNEs with missed due dates and the number of UNEs canceled after the due date as result of a SBC Midwest cause \div total items installed and total items canceled as result of a SBC Midwest cause) *100

Report Structure:

Reported for -

- CLEC
- All CLECs
- SBC Midwest
- SBC Midwest Affiliate

Subtending Channel

Analog Trunk Port

o 23B

o 1D

Measurement Type:

Tier 1 – None

Tier 2 - None

Benchmark:

Denemia K.						
Parity:	Retail Comparison:					
 8.0 dB Loops Without Test Acce 	POTS (Res + Bus combined + FW)					
 BRI Loop Without Test Access 	ISDN BRI					
 ISDN BRI Port 	ISDN BRI					
 DS1 Loop Without Test Access 	DS1.	Deleted: & ISDN PRI				
 Dedicated Transport 						
o DS1	DS1					
o DS3	DS3					

March 17, 2006 Page 119 of 216

DDS

DDS

VGPL

Deleted: SBC MIDWEST PERFORMANCE MEASUREMENT USER GUIDE Formatted: Indent: Left: 228 pt, First line: 24 pt, Space After: 0 pt Version 2.5 Deleted: 0d Formatted: Font: 14 pt, Bold Redlined Version 2.0d for 2005 6MR Agreed-To Changes Implemented Formatted: Indent: Left: 108 pt, Space After: 0 pt Thru February 2005 **VGPL** Analog Switch Port Subtending Digital Direct **Combination Trunks** VGPL. Deleted: ¶ Dark Fiber DS3 **DSL** Loops o Line Sharing Parity with SBC Midwest Affiliate o No Line Sharing 5% (No critical z-value applies) Broadband DSL Parity with SBC Midwest Affiliate o Line Sharing

o No Line Sharing **UNE-OCN** DS3-Loop only **EELs** o 2 wire analog o 4 wire analog O Digital

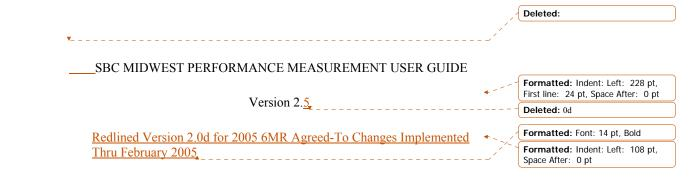
6% (No critical z-value applies) Retail OCN (all states) Retail DS3 (all states) Retail VGPL (all states) Retail VGPL (all states) Retail DS1 (all states)

Retail DS1 (all states) Transport

Deleted: ¶

Formatted: Bullets and Numbering

March 17, 2006 Page 120 of 216



59. Percent Trouble Reports Within 30 Days (I-30) of Installation,

Definition:

Percentage of UNE items that receive a network customer trouble report within 30 calendar days of service order completion.

Exclusions:

- Resold Specials and Interconnection Trunks.
- Trouble tickets coded to CPE, Interexchange Carrier/Competitive Access Provider, and Information reports.
- UNE-P captured in the POTS or Specials measurements.
- Orders that are not N, T, or C.
- PTRs as defined in PM 115.1
- Excludes DSL (Line Share/No Line Share) > 12k ft with load coils, repeaters, and/or
 excessive bridged taps (as indicated on the loop qual) for which the CLEC has not
 authorized conditioning and those load coils, repeaters and bridged taps are determined
 to be the cause of the trouble.
- Subsequent reports. A subsequent report is a repair report that is received while an existing repair report is open on the same circuit.
- Official Company Services from Retail
- All troubles with disposition codes of "11", "12", "13" and "14" (excludable reports)

Business Rules:

A trouble report is counted if it is received within 30 calendar days of a service order completion. The service order which generated the report must be an "add" in order for the trouble report to be counted. UNEs are selected based on a specific service code off of the circuit ID. This measurement is reported at a circuit level for all UNEs. The denominator for this measure is the total count of orders by circuit posted within the reporting month. However, the denominator will at a minimum be equal to the numerator. The numerator is the number of trouble reports received on or within 30 days after service order completion and closed within the reporting month.

Levels of Disaggregation:

Geographic

- 8.0 dB Loops Without Test Access
- BRI Loop Without Test Access
- ISDN BRI Port
- DS1 Loop Without Test Access

Formatted: Bullets and Numbering

March 17, 2006 Page 121 of 216

SBC MIDWEST PERFORMANCE MEASUREMENT USER GUIDE

Version 2.5

Formatted: Indent: Left: 228 pt, First line: 24 pt, Space After: 0 pt

Deleted: 0d

Formatted: Font: 14 pt, Bold

Formatted: Indent: Left: 108 pt, Space After: 0 pt

Redlined Version 2.0d for 2005 6MR Agreed-To Changes Implemented Thru February 2005,

- Dedicated Transport
 - o DS1
 - o DS3
- Subtending Channel
 - o 23B
 - o 1D
- Analog Trunk Port
- Analog Switch Port
- Subtending Digital Direct Combination Trunks
- Dark Fiber
- DSL Loops
 - o Line Sharing
 - o No Line Sharing
- Broadband DSL
 - o Line Sharing
 - o No Line Sharing
- UNE-OCN
- DS3-Loop only
- EELs
 - o 2 wire analog
 - o 4 wire analog
 - o Digital

Deleted: ¶
Transport

Calculation:

(# of UNE circuits that receive a network customer trouble report within 30 calendar days of service order completion \div total UNE circuits installed) * 100

Report Structure:

Reported for -

- CLEC
- All CLECs
- SBC Midwest
- SBC Midwest Affiliate

Measurement Type:

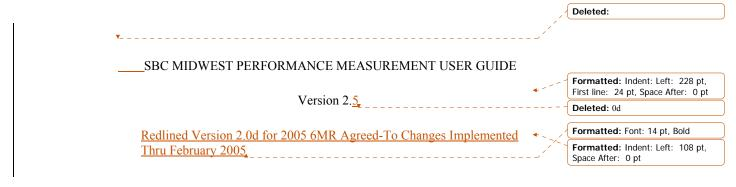
IL/IN/MI/WI OH
Tier 1 Remedied High
Tier 2 Remedied High

March 17, 2006 Page 122 of 216

Deleted: SBC MIDWEST PERFORMANCE MEASUREMENT USER GUIDE Formatted: Indent: Left: 228 pt, First line: 24 pt, Space After: 0 pt Version 2.<u>5</u> Deleted: 0d Formatted: Font: 14 pt, Bold Redlined Version 2.0d for 2005 6MR Agreed-To Changes Implemented Formatted: Indent: Left: 108 pt, Space After: 0 pt Thru February 2005

Benchmar	k:		
<u>Par</u>	ity:	Retail Comparison:	
• 8.0	dB Loops Without Test Access	POTS (Res and Bus combined)	
• BR	I Loop Without Test Access	ISDN BRI	
• ISD	N BRI Port	ISDN BRI	
• DS	l Loop Without Test Access	DS1,	Deleted: & ISDN PRI
• Dec	licated Transport		
	DS1	DS1	
0	DS3	DS3	
• Sub	tending Channel		
0	23B	DDS	
0	1D	DDS	
 Ana 	alog Trunk Port	VGPL	
 Ana 	alog Switch Port	VGPL	
• Sub	tending Digital Direct		
Cor	nbination Trunks	VGPL	
• Dar	k Fiber	DS3	
• DSI	L Loops		
0	Line Sharing	Parity with SBC Midwest Affiliate	
0	No Line Sharing	6% (No critical z-value applies)	
 Bro 	adband DSL		
0	Line Sharing	Parity with SBC Midwest Affiliate	
0	No Line Sharing	6% (No critical z-value applies)	Deleted: ¶
 UN 	E-OCN	Retail OCN (all states)	
• DS3	3-Loop only	Retail DS3 (all states)	
• EEI	LS		
	2 wire analog	Retail VGPL (all states)	
0	4 wire analog	Retail VGPL (all states)	
0	Digital	Retail DS1 (all states)	Deleted: Transport Retail DS1 (all states)

March 17, 2006 Page 123 of 216



60. Percent SBC Midwest Missed Due Dates Due To Lack Of Facilities

Definition:

Percentage of items with missed committed due dates due to lack of facilities.

Exclusions:

- Resold Specials and Interconnection Trunks.
- UNE-P captured in the POTS or Specials measurements.
- Orders included in CLEC WI 11 FMOD Forms B, C, D Percentage of Due Dates Met
- Orders that are not N, T, or C.

Business Rules:

Includes orders with a completion date that is greater than the due date based on a SBC Midwest missed reason code for lack of facilities. This measurement is reported at a circuit level for all UNEs. Count any unsolicited FOC which modifies the due date as a missed due date.

Levels of Disaggregation:

Geographic

- 8.0 dB Loops Without Test Access
- BRI Loop Without Test Access
- ISDN BRI Port
- DS1 Loop Without Test Access
- Dedicated Transport
 - o DS1
 - o DS3
- Subtending Channel
 - o 23B
 - o 1D
- Analog Trunk Port
- Analog Switch Port
- Subtending Digital Direct Combination Trunks
- Dark Fiber
- DSL Loops
 - o Line Sharing
 - o No Line Sharing
- Broadband DSL
 - o Line Sharing
 - o No Line Sharing

March 17, 2006 Page 124 of 216

Formatted: Bullets and Numbering

SBC MIDWEST PERFORMANCE MEASUREMENT USER GUIDE

Version 2.5.

Redlined Version 2.0d for 2005 6MR Agreed-To Changes Implemented
Thru February 2005

UNE-OCN

Deleted:

Formatted: Indent: Left: 228 pt,
First line: 24 pt, Space After: 0 pt

Deleted:

Formatted: Font: 14 pt, Bold
Formatted: Indent: Left: 108 pt,
Space After: 0 pt

Deleted: ¶ Transport

Deleted: & ISDN PRI

- DS3-Loop only
- EELs
 - o 2 wire analog
 - o 4 wire analog
 - o Digital.

Calculation:

(# of UNEs with missed committed due dates due to lack of facilities \div total items installed) * 100

Report Structure:

Reported for -

- CLEC
- All CLECs
- SBC Midwest
- SBC Midwest Affiliate

Measurement Type:

IL/IN/MI/WI OH
Tier 1 Remedied High
Tier 2 Remedied High

Benchmark:

	<u>Parity:</u>	Retail Comparison:		
•	8.0 dB Loops Without Test Access	POTS (Res + Bus combined + FW)		
•	BRI Loop Without Test Access	ISDN BRI		
_	ICDM DDI Dant	ICDM DDI		

ISDN BRI Port
 DS1 Loop Without Test Access
 DS1

Dedicated Transport

DS1DS3

• Subtending Channel

o 23B o 1D DDS
Analog Trunk Port VGPL
Analog Switch Port VGPL

Subtending Digital Direct

Combination Trunks VGPL
Dark Fiber DS3

March 17, 2006 Page 125 of 216

SBC MIDWEST PERFORMANCE MEASUREMENT USER GUIDE Formatted: Indent: Left: 228 pt, First line: 24 pt, Space After: 0 pt Version 2.<u>5</u> Deleted: 0d Formatted: Font: 14 pt, Bold Redlined Version 2.0d for 2005 6MR Agreed-To Changes Implemented Formatted: Indent: Left: 108 pt, Space After: 0 pt Thru February 2005

DSL Loops

o Line Sharing o No Line Sharing

Broadband DSL

o Line Sharing o No Line Sharing

UNE-OCN DS3-Loop only

EELs

o 2 wire analog o 4 wire analog

o Digital

Parity with SBC Midwest Affiliate 5% (No critical z-value applies)

Parity with SBC Midwest Affiliate 6% (No critical z-value applies) Retail OCN (all states)

Retail DS3 (all states)

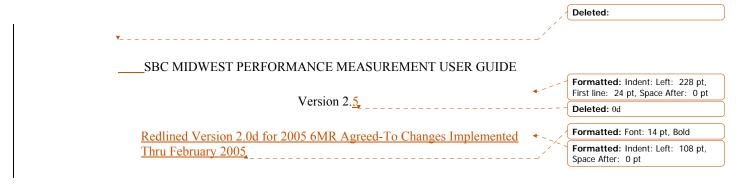
Retail VGPL (all states) Retail VGPL (all states) Retail DS1 (all states)

Deleted: ¶

Deleted:

Retail DS1 (all states)

March 17, 2006 Page 126 of 216



62. Average Delay Days For SBC Midwest Caused Missed Due Dates

Definition:

Average calendar days from due date to completion date on company missed items.

Exclusions:

- Resold Specials and Interconnection Trunks.
- UNE-P captured in the POTS or Specials measurements.
- Orders that are not N, T, or C.
- Orders included in CLEC WI 1 FMOD Average Delay

Business Rules:

The calculation is the difference in calendar days between the completion date and the due date. The source is WFA (Work Force Administration) and is at an item or circuit level. UNEs are selected based on a specific service code off of the circuit ID.

Levels of Disaggregation:

Geographic

- 8.0 dB Loops Without Test Access
- BRI Loop Without Test Access
- ISDN BRI Port
- DS1 Loop Without Test Access
- Dedicated Transport
 - o DS1
 - o DS3
- Subtending Channel
 - o 23B
 - o 1D
- Analog Trunk Port
- Analog Switch Port
- Subtending Digital Direct Combination Trunks
- Dark Fiber
- DSL Loops
 - o Line Sharing
 - o No Line Sharing
- Broadband DSL
 - o Line Sharing
 - N. I has Chari
 - No Line Sharing

UNE-OCN

March 17, 2006 Page 127 of 216

Deleted: SBC MIDWEST PERFORMANCE MEASUREMENT USER GUIDE Formatted: Indent: Left: 228 pt, First line: 24 pt, Space After: 0 pt Version 2.<u>5</u> Deleted: 0d Formatted: Font: 14 pt, Bold Redlined Version 2.0d for 2005 6MR Agreed-To Changes Implemented Formatted: Indent: Left: 108 pt, Space After: 0 pt Thru February 2005 DS3-Loop only

> Deleted: ¶ Transport

- **EELs**
 - o 2 wire analog
 - o 4 wire analog
 - o Digital

Calculation:

∑(Completion date – UNE due date) ÷ (total closed items with SBC Midwest caused missed due dates)

Report Structure:

Reported for -

- CLEC
- All CLECs
- SBC Midwest
- SBC Midwest Affiliate

Measurement Type:

Tier 1 – None

DSL Loops o Line Sharing

Tier 2 - None

Benchmark:

	Parity:	Retail Comparison:		
•	8.0 dB Loops Without Test Access	POTS (Res + Bus combined + FW)		
•	BRI Loop Without Test Access	ISDN BRI		
•	ISDN BRI Port	ISDN BRI		
•	DS1 Loop Without Test Access	DS1,	(Deleted: & ISDN PRI
•	Dedicated Transport			
	o DS1	DS1		
	o DS3	DS3		
•	Subtending Channel			
	o 23B	DDS		
	o 1D	DDS		
•	Analog Trunk Port	VGPL		
•	Analog Switch Port	VGPL		
•	Subtending Digital Direct			
	Combination Trunks	VGPL		
•	Dark Fiber	DS3		

Parity with SBC Midwest Affiliate

March 17, 2006 Page 128 of 216

Deleted: SBC MIDWEST PERFORMANCE MEASUREMENT USER GUIDE Formatted: Indent: Left: 228 pt, First line: 24 pt, Space After: 0 pt Version 2.5 Deleted: 0d Formatted: Font: 14 pt, Bold Redlined Version 2.0d for 2005 6MR Agreed-To Changes Implemented Formatted: Indent: Left: 108 pt, Space After: 0 pt Thru February 2005 o No Line Sharing 6.5 days (No critical z-value applies) **Broadband DSL** o Line Sharing Parity with SBC Midwest Affiliate o No Line Sharing 6.5 days (No critical z-value applies). Deleted: ¶ <#>¶ **UNE-OCN** Retail OCN (all states) Retail DS3 (all states) DS3-Loop only **EELs** o 2 wire analog Retail VGPL (all states) 4 wire analog Retail VGPL (all states) Retail DS1 (all states), Digital Deleted: ¶ Retail DS1 (all states) Transport

March 17, 2006 Page 129 of 216

63. Percent SBC Midwest Caused Missed Due Dates > 30 days

Definition:

Percentage of items where installation was completed greater than 30 days following the due date.

Exclusions:

- Resold Specials and Interconnection Trunks.
- CLEC caused misses.

Business Rules:

This includes items completed after the Due Date, due to a SBC Midwest reason. This measurement is reported at a circuit level for all UNEs. Count any unsolicited FOC which modifies the due date as a missed due date.

Levels of Disaggregation:

Geographic

- 8.0 dB Loop Without Test Access
- BRI Loop Without Test Access
- ISDN BRI Port
- DS1 Loop Without Test Access
- Dedicated Transport
 - o DS1
 - o DS3
- Subtending Channel
 - o 23B
 - o 1D
- Analog Trunk Port
- Analog Switch Port
- Subtending Digital Direct Combination Trunks
- Dark Fiber
- DSL Loops
 - o Line Sharing
 - No Line Sharing
- Broadband DSL
 - Line Sharing
 - o No Line Sharing
- UNE-OCN
- DS3-Loop only

March 17, 2006 Page 130 of 216

Deleted: SBC MIDWEST PERFORMANCE MEASUREMENT USER GUIDE Formatted: Indent: Left: 228 pt, First line: 24 pt, Space After: 0 pt Version 2.<u>5</u> Deleted: 0d Formatted: Font: 14 pt, Bold Redlined Version 2.0d for 2005 6MR Agreed-To Changes Implemented Formatted: Indent: Left: 108 pt, Thru February 2005 Space After: 0 pt **EELs** o 2 wire analog o 4 wire analog o Digital Deleted: ¶ Transport **Calculation:** (# of UNEs completed greater than 30 calendar days following the due date ÷ total items) * 100 $\textbf{Deleted:}\, \P$ Report Structure: Reported for - CLEC All CLECs SBC Midwest SBC Midwest Affiliate **Measurement Type:** IL/IN/MI/WI OH Tier 1 Remedied Med Tier 2 None None Benchmark: **Retail Comparison:** Parity: 8.0 dB Loops Without Test Access POTS (Res + Bus combined + FW) • BRI Loop Without Test Access ISDN BRI ISDN BRI Port ISDN BRI DS1 Loop Without Test Access DS1 Deleted: & ISDN PRI **Dedicated Transport** o DS1 DS1 o DS3 DS3 Subtending Channel o 23B DDS o 1D DDS Analog Trunk Port **VGPL Analog Switch Port VGPL** Subtending Digital Direct **Combination Trunks VGPL** Dark Fiber DS3 DSL Loops

Parity with SBC Midwest Affiliate

March 17, 2006 Page 131 of 216

o Line Sharing

SBC MIDWEST PERFORMANCE MEASUREMENT USER GUIDE Formatted: Indent: Left: 228 pt, First line: 24 pt, Space After: 0 pt Version 2.5 Deleted: 0d Formatted: Font: 14 pt, Bold Redlined Version 2.0d for 2005 6MR Agreed-To Changes Implemented Formatted: Indent: Left: 108 pt, Space After: 0 pt Thru February 2005 o No Line Sharing 5% (No critical z-value applies) **Broadband DSL** o Line Sharing Parity with SBC Midwest Affiliate o No Line Sharing 6% (No critical z-value applies) **UNE-OCN** Retail OCN (all states) Retail DS3 (all states) DS3-Loop only

EELs
o 2 wire analog
Retail VGPL (all states)
o 4 wire analog
Retail VGPL (all states)

Digital Retail DS1 (all states)

Deleted: ¶
Transport Retail DS1 (all states)

Deleted:

March 17, 2006 Page 132 of 216

SBC MIDWEST PERFORMANCE MEASUREMENT USER GUIDE

Version 2.5

Redlined Version 2.0d for 2005 6MR Agreed-To Changes Implemented
Thru February 2005

Thru February 2005

Deleted:

Formatted: Indent: Left: 228 pt,
First line: 24 pt, Space After: 0 pt

Deleted: 0d

Formatted: Font: 14 pt, Bold

Formatted: Indent: Left: 108 pt,
Space After: 0 pt

WI 1 Percent No Access - UNE Loops Provisioning

Definition:

Percent of Field Work (FW) orders with a status of "No Access."

Exclusions:

- CLEC caused misses. (customer requests later date, other customer reasons, customer not ready).
- All orders that are not N, T, or C.
- No Field Work.

Business Rules:

SBC Midwest personnel set the "No Access" indicator when access cannot be obtained to the customer's premises. Order must be Completed.

Levels of Disaggregation:

• Geographic

Calculation:

(# of orders that are No Access ÷ Total Field Work orders) * 100

Report Structure:

Reported for -

- CLEC
- All CLECs
- SBC Midwest
- SBC Midwest Affiliate.

Measurement Type:

Tier 1 - None

Tier 2 - None

Benchmark:

• UNE Field Work Parity compared to SBC Midwest Field Work (N, T, and C order types - Res and Bus Combined).

March 17, 2006 Page 133 of 216

WI 9 Percent Facility Modification Orders

Definition:

Percentage of orders requiring Facility Modification Delay Notification (Form A)

Exclusions:

• Orders not requiring Facility modification notification. (FMOD Form A)

Business Rules:

The total number of orders requiring facility modification delay notification (Form A) reflected as a percentage of all orders completed in the period.

This measure assesses the percent of total orders that are processed through the Facilities Modification Process established through collaborative efforts. The formal policy is available on the SBC CLEC OnLine web site within the CLEC Handbook section, under Ordering as the UNE Ordering Facility Modification & Construction. The formal policy identifies that the Facilities Modification Process is started only by the transmission of a Form A to the CLEC.

(DSL with Lineshare orders do not utilize the FMOD process.)

Levels of Disaggregation:

- 8.0 dB Loops
 - o Without Test Access
- BRI Loop Without Test Access
- DS1 Loop Without Test Access
- Dedicated Transport
 - o DS1
 - o DS3
 - o Dark Fiber
- DSL Loops
 - o No Line Sharing

Calculation:

(# of FMOD UNEs ÷ Total UNEs installed) *100

Report Structure:

Reported for -

- CLEC
- All CLECs
- SBC Midwest Affiliate

March 17, 2006 Page 134 of 216

SBC MIDWEST PERFORMANCE MEASUREMENT USER GUIDE

Version 2.5

Redlined Version 2.0d for 2005 6MR Agreed-To Changes Implemented
Thru February 2005

Thru February 2005

Deleted:

Formatted: Indent: Left: 228 pt,
First line: 24 pt, Space After: 0 pt

Deleted: 0d

Formatted: Font: 14 pt, Bold

Formatted: Indent: Left: 108 pt,
Space After: 0 pt

Measurement Type:

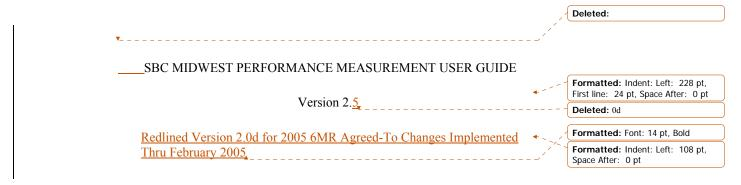
Tier 1 – None

Tier 2 – None

Benchmark:

• Diagnostic

March 17, 2006 Page 135 of 216



CLEC WI 11 FMOD Forms B, C, D, Percentage of Due Dates Met

Definition:

Measures the percentage of due dates met when FMOD process invoked

Exclusions:

- Weekends and Holidays
- Loop Qualified Orders requiring modification

Business Rules:

Based on the first revised due date. Subsequent modifications to the due date will count as a missed due date.

(DSL with Lineshare orders do not utilize the FMOD process.)

Levels of Disaggregation:

• None

Calculation:

(# of_FMOD orders met ÷ Total # FMOD orders) * 100

Report Structure:

Reported for -

- CLEC
- All CLECs
- SBC Midwest Affiliate

Measurement Type:

Tier 1 - None

Tier 2 - None

Benchmark:

• 95%

March 17, 2006 Page 136 of 216

SBC MIDWEST PERFORMANCE MEASUREMENT USER GUIDE

Version 2.5

Redlined Version 2.0d for 2005 6MR Agreed-To Changes Implemented
Thru February 2005

Thru February 2005

Deleted:

Formatted: Indent: Left: 228 pt, First line: 24 pt, Space After: 0 pt

Deleted:

Formatted: Formatted: Formatted: Formatted: Indent: Left: 108 pt, Space After: 0 pt

IN 1 Percent Loop Acceptance Testing (LAT) Completed on or Prior to the Completion Date

Definition:

Percent Loop Acceptance Test (LAT) completed on or prior to the completion date of the order.

Exclusions:

- Orders where LAT not requested
- LAT requests when the CLEC is not authorized to seek LATs
- Orders where CLEC causes delay in the LAT

Business Rules:

Loop Acceptance Test is where a SBC Midwest Technician (Frame/Field as appropriate) is requested <u>via an LSR</u> to complete a Loop Acceptance Test. Loop Acceptance Test is completed on or before order completion date. The SBC Midwest Technician will contact the CLEC via the LOC. The Tech will complete a series of tests with the CLEC to validate continuity of the loop for acceptance by the CLEC.

This measure will include canceled orders where

- the LAT was completed and the CLEC chose not to accept the loop
- the cancel was due to an SBC Midwest cause after the due date but prior to the LAT

Levels of Disaggregation:

• DSL Loops without Line Sharing

Calculation:

(Orders where LAT was requested and performed on or before the Completion Date \div Total # of Orders where LAT was requested)*100

Report Structure:

Reported for -

- CLEC
- All CLECs
- SBC Midwest Affiliate

Measurement Type:

IL/IN/MI/WI OH
Tier 1 Remedied Low
Tier 2 None None

Benchmark:

• 90% LAT on or before the Completion Date

March 17, 2006 Page 137 of 216



<u>Unbundled Network Elements (UNEs) - Maintenance</u>

65.1 Trouble Report Rate Net of Installation and Repeat Reports

Definition:

The number of customer trouble reports exclusive of installation and repeat reports within a calendar month per 100 UNEs.

Exclusions:

- Resold Specials .
- UNE-P captured in the POTS or Specials measurements.
- Trouble tickets coded to CPE, Interexchange Carrier/Competitive Access Provider, and Information reports.
- PTRs as defined in PM 115.1.
- Trouble reports counted in PM 59 or PM 69.
- Excludes DSL (Line Share/No Line Share) > 12k ft with load coils, repeaters, and/or
 excessive bridged taps (as indicated on the loop qual) for which the CLEC has not
 authorized conditioning and those load coils, repeaters and bridged taps are determined
 to be the cause of trouble.
- Official Company Services from Retail
- All troubles with disposition codes of "11", "12", "13" and "14" (excludable reports)

Business Rules:

Repair reports are tracked by trouble ticket type. Reports are counted in the month they close.


Levels of Disaggregation:

- 8.0 dB Loops Without Test Access
- BRI Loop Without Test Access
- ISDN BRI Port
- DS1 Loop Without Test Access
- Dedicated Transport
 - o DS1
 - o DS3
- Subtending Channel
 - o 23B
 - o 1D
- Analog Trunk Port

Formatted: Bullets and Numbering

Deleted: ¶ Geographic

March 17, 2006 Page 138 of 216



UNE-OCN

DS3-Loop only

EELs

- o 2 wire analog
- o 4 wire analog
- o Digital.

Deleted: ¶

Transport

Calculation:

[Count of trouble reports less installation and repeat reports] ÷ (Total UNEs in service ÷ 100)]

Report Structure:

Reported for -

- CLEC
- All CLECs
- SBC Midwest
- SBC Midwest Affiliate

Measurement Type:

IL/IN/MI/WI OH Tier 1 Remedied High Tier 2 Remedied High

Benchmark:

Parity: **Retail Comparison:**

• 8.0 dB Loops Without Test Access POTS (Res and Bus combined) • BRI Loop Without Test Access ISDN BRI ISDN BRI Port

• DS1 Loop Without Test Access

Dedicated Transport

ISDN BRI DS1,

Deleted: & ISDN PRI

March 17, 2006 Page 139 of 216

Deleted: SBC MIDWEST PERFORMANCE MEASUREMENT USER GUIDE Formatted: Indent: Left: 228 pt, First line: 24 pt, Space After: 0 pt Version 2.5 Deleted: 0d Formatted: Font: 14 pt, Bold Redlined Version 2.0d for 2005 6MR Agreed-To Changes Implemented Formatted: Indent: Left: 108 pt, Thru February 2005 Space After: 0 pt o DS1 DS1 o DS3 DS3 **Subtending Channel** o 23B DDS o 1D DDS Analog Trunk Port **VGPL** Analog Switch Port **VGPL** Subtending Digital Direct **Combination Trunks VGPL** Formatted: Indent: First line: 27.35 pt Dark Fiber DS3 Formatted: Bullets and Numbering **DSL Loops** o Line Sharing Parity with SBC Midwest Affiliate o No Line Sharing 3.0 (No critical z-value applies) **Broadband DSL** o Line Sharing Parity with SBC Midwest Affiliate o No Line Sharing 3.0 (No critical z-value applies). Deleted: ¶ Interconnection Trunks Inter-office Trunks **UNE-OCN** Retail OCN (all states) DS3-Loop only Retail DS3 (all states) EELs o 2 wire analog Retail VGPL (all states) o 4 wire analog Retail VGPL (all states)

Retail DS1 (all states).

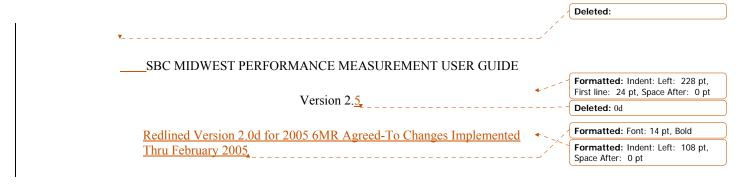
Deleted: ¶

Transport

Retail DS1 (all states)

March 17, 2006 Page 140 of 216

o Digital



66. Percent Missed Repair Commitments

Definition:

Percentage of trouble reports not cleared by the commitment time due to SBC Midwest reasons.

Exclusions:

- Resold Specials and Interconnection Trunks.
- All UNE-P (other than 8dB loops) captured in the POTS or Specials measurements.
- Non-measured reports (CPE, Interexchange, and Information reports).
- No Access Time for Wholesale and No Access tickets for Retail.
- CLEC extended commitments.
- Official Company Services from Retail
- All troubles with disposition codes of "11", "12", "13" and "14" (excludable reports)

Business Rules:

The commitment time for UNEs is defined as 24 hours. If the cleared date and time minus the receive date and time > 24 hours, it counts as a trouble report that missed the repair commitment. UNEs are selected based on a specific service code off of the circuit ID. Reports are counted the month they are closed.

For retail tickets the commitment time is the commitment given to the customer.

Levels of Disaggregation:

Geographic

- 2-Wire Analog 8dB Loop
- DSL Line Sharing
- Broadband DSL
 - o Line Sharing
 - o No Line Sharing

Calculation:

(# of trouble reports not cleared by the commitment time for company reasons \div total trouble reports) * 100

Report Structure:

Reported for -

- CLEC
- All CLECs
- SBC Midwest
- SBC Midwest Affiliate

Deleted:

Formatted: Bullets and Numbering

Deleted: ¶

March 17, 2006 Page 141 of 216

SBC MIDWEST PERFORMANCE MEASUREMENT USER GUIDE

Version 2.5

Redlined Version 2.0d for 2005 6MR Agreed-To Changes Implemented
Thru February 2005

Thru February 2005

Deleted:

Formatted: Indent: Left: 228 pt,
First line: 24 pt, Space After: 0 pt

Deleted: 0d

Formatted: Font: 14 pt, Bold

Formatted: Indent: Left: 108 pt,
Space After: 0 pt

Measurement Type:

IL/IN/MI/WI OH
Tier 1 Remedied High
Tier 2 Remedied High

Benchmark:

• Parity with SBC Midwest POTS Business for 2-Wire Analog 8dB Loop.

Parity with SBC Midwest Affiliate for DSL Line Sharing and No Line Sharing

Deleted: 1
Deleted: s
Deleted: n
Deleted: 1
Deleted: s

March 17, 2006 Page 142 of 216

Formatted: Bullets and Numbering

67. Mean Time To Restore

Definition:

Average duration of network CLEC trouble reports from the receipt of the CLEC trouble report to the time the trouble report is cleared.

Exclusions:

- Resold Specials and Interconnection Trunks.
- Trouble tickets coded to CPE, Interexchange Carrier/Competitive Access Provider, and Information reports.
- No Access Time for Wholesale and No Access tickets for Retail.
- Official Company Services from Retail
- All troubles with disposition codes of "11", "12", "13" and "14" (excludable reports)
- CLEC extended commitments.
- Delayed Maintenance Time.
- UNE-Ps captured in the POTS or Specials measurements.
- PTRs as defined in PM 115.2.
- Excludes DSL (Line Share/No Line Share) > 12k ft with load coils, repeaters, and/or
 excessive bridged taps (as indicated on the loop qual) for which the CLEC has not
 authorized conditioning and those load coils, repeaters and bridged taps are determined
 to be the cause of trouble.

Business Rules:

The start time is when the report is received. The stop time is when the report is cleared in WFA.

Levels of Disaggregation:

Geographic

- 8.0 dB Loops Without Test Access
- BRI Loop Without Test Access
- ISDN BRI Port
- DS1 Loop Without Test Access
- Dedicated Transport
 - o DS1
 - o DS3
- Subtending Channel
 - o 23B
 - o 1D
- Analog Trunk Port

March 17, 2006 Page 143 of 216

SBC MIDWEST PERFORMANCE MEASUREMENT USER GUIDE

Version 2.5

Redlined Version 2.0d for 2005 6MR Agreed-To Changes Implemented
Thru February 2005

Thru February 2005

Deleted:

Formatted: Indent: Left: 228 pt, First line: 24 pt, Space After: 0 pt

Deleted: 0d

Formatted: Font: 14 pt, Bold

Formatted: Indent: Left: 108 pt, Space After: 0 pt

- Analog Switch Port
- Subtending Digital Direct Combination Trunks
- Dark Fiber
- DSL Loops
 - Line Sharing
 - o No Line Sharing
- Broadband DSL
 - o Line Sharing
 - No Line Sharing
- UNE-OCN
- DS3-Loop only
- EELs
 - o 2 wire analog
 - o 4 wire analog
 - o Digital

Deleted: ¶
Transport

Deleted: ¶

Deleted: ¶

NOTE: All the above disaggregations also reported for Dispatch and No Dispatch

Calculation:

 \sum [(Date and time trouble report is cleared) - (date and time trouble report is received)] \div total network customer trouble reports

Report Structure:

Reported for -

- CLEC
- All CLECs
- SBC Midwest
- SBC Midwest Affiliate

Measurement Type:

IL/IN/MI/WI OH
Tier 1 Remedied High
Tier 2 Remedied High

Benchmark:

Parity: Retail Comparison:

8.0 dB Loops w/o Test Access disp
 8.0 dB Loops w/o Test Access nondisp
 POTS (Res + Bus combined + FW)
 POTS (Res + Bus combined + NFW)

BRI Loop Without Test Access ISDN BRIISDN BRI Port ISDN BRI

March 17, 2006 Page 144 of 216

		,/	Deleted:
V			
SDC MIDWEST DEDE	ORMANCE MEASUREMENT USER GUIDE		
SBC MIDWEST FERE	ORMANCE MEASUREMENT USER GUIDE		Formatted: Indent: Left: 228 pt,
	Version 2.5	4	First line: 24 pt, Space After: 0 pt
	v Cision 2. <u>3.</u>		Deleted: 0d
Redlined Version 2.0d f	or 2005 6MR Agreed-To Changes Implemented	4. /	Formatted: Font: 14 pt, Bold
Thru February 2005		/	Formatted: Indent: Left: 108 pt, Space After: 0 pt
DS1 Loop Without Test Access	DS1,		Deleted: & ISDN PRI
Dedicated Transport			
o DS1	DS1		
o DS3	DS3		
Subtending Channel			
o 23B	DDS		
o 1D	DDS		
Analog Trunk Port	VGPL		
Analog Switch Port	VGPL		
Subtending Digital Direct			
Combination Trunks	VGPL	◆ - = =	Formatted: Indent: First line:
Dark Fiber	DS3		27.35 pt
DSL Loops			Formatted: Bullets and Numberin
 Line Sharing 	Parity with SBC Midwest Affiliate		
 No Line Sharing 	9 hours (No critical z-value applies)		
Broadband DSL			
 Line Sharing 	Parity with SBC Midwest Affiliate		
 No Line Sharing 	9 hours (No critical z-value applies),		Deleted: ¶
UNE-OCN	Retail OCN (all states)		
DS3-Loop only	Retail DS3 (all states)		
EELs			
o 2 wire analog	Retail VGPL (all states)		
o 4 wire analog	Retail VGPL (all states)		
o Digital	Retail DS1 (all states)		Deleted: ¶ Transport Patail DS1 (all states
			Transport Retail DS1 (all states

March 17, 2006 Page 145 of 216

SBC MIDWEST PERFORMANCE MEASUREMENT USER GUIDE

Version 2.5.

Redlined Version 2.0d for 2005 6MR Agreed-To Changes Implemented
Thru February 2005.

Thru February 2005.

Deleted:

Formatted: Indent: Left: 228 pt, First line: 24 pt, Space After: 0 pt

Deleted:

Formatted: Formatted: Formatted: Indent: Left: 108 pt, Space After: 0 pt

68. Percent Out Of Service (OOS) < "24" Hours

Definition:

Percentage of OOS trouble reports cleared in less than 24 hours.

Exclusions:

- Resold Specials and Interconnection Trunks.
- All UNE-P (other than 8dB loops) captured in the POTS or Specials measurements.
- Non-measured reports (CPE, Interexchange, and Information reports).
- No Access Time for Wholesale and No Access tickets for Retail.
- CLEC extended commitments.
- Official Company Services from Retail
- All troubles with disposition codes of "11", "12", "13" and "14" (excludable reports)

Business Rules:

The close date and time minus the receive date and time must be greater than 0 and less than 24 hours for it to count as a trouble report that was cleared in less than 24 hours.

Levels of Disaggregation:

Geographic

• 2-Wire Analog 8dB Loop

Calculation:

(# of OOS trouble reports < 24 hours ÷ total OOS trouble reports) * 100

Report Structure:

Reported for -

- CLEC
- All CLECs
- SBC Midwest
- SBC Midwest Affiliate

Measurement Type:

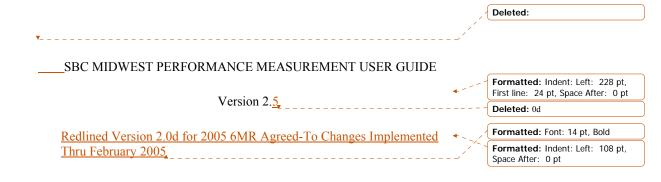
IL/IN/MI/WI OH
Tier 1 Remedied Med
Tier 2 None None

Benchmark:

• Parity with SBC Midwest POTS Business and Residence combined.

Formatted: Bullets and Numbering

March 17, 2006 Page 146 of 216



Formatted: Bullets and Numbering

69. Percent Repeat Reports

Definition:

Percentage of network customer trouble reports received within 30 calendar days of a previous customer trouble report.

Exclusions:

- Resold Specials.
- Trouble tickets coded to CPE, Interexchange Carrier/Competitive Access Provider, and Information reports.
- Official Company Services from Retail
- All troubles with disposition codes of "11", "12", "13" and "14" (excludable reports)
- PTRs as defined in PM 115.1.
- UNE-P captured in the POTS or Specials measurements.
- Excludes repeat troubles where the original customer report was excluded in PM 59.

Business Rules:

Includes customer trouble reports received within 30 calendar days of an original customer report. When the second report is received in 30 days, the original report is marked as an Original of a Repeat, and the second report is marked as a Repeat. If a third report is received within 30 days, the second report is marked as an Original of a Repeat as well as being a Repeat, and the third report is marked as a Repeat. In this case there would be two repeat reports. If either the original or the second report within 30 days is a measured report, then the second report counts as a Repeat report.

Levels of Disaggregation:

Geographic

- 8.0 dB Loops Without Test Access
- BRI Loop Without Test Access
- ISDN BRI Port
- DS1 Loop Without Test Access
- Dedicated Transport
 - o DS1
 - o DS3
- Subtending Channel
 - o 23B
 - o 1D
- Analog Trunk Port
- Analog Switch Port

March 17, 2006 Page 147 of 216

SBC MIDWEST PERFORMANCE MEASUREMENT USER GUIDE

Version 2.5

Redlined Version 2.0d for 2005 6MR Agreed-To Changes Implemented
Thru February 2005

Thru February 2005

Deleted:

Formatted: Indent: Left: 228 pt, First line: 24 pt, Space After: 0 pt

Deleted: 0d

Formatted: Font: 14 pt, Bold

Formatted: Indent: Left: 108 pt, Space After: 0 pt

Deleted: ¶

Deleted: ¶

Deleted: & ISDN PRI

- Subtending Digital Direct Combination Trunks
- Dark Fiber
- DSL Loops
 - Line Sharing
 - No Line Sharing
- Broadband DSL
 - o Line Sharing
 - o No Line Sharing
- UNE-OCN
- DS3-Loop only
- EELs
 - o 2 wire analog
 - o 4 wire analog
 - o Digital

Calculation:

(# of network customer trouble reports received within 30 calendar days of a previous customer trouble report ÷ total network customer trouble reports) * 100

Report Structure:

Reported for -

- CLEC
- All CLECs
- SBC Midwest
- SBC Midwest Affiliate

Measurement Type:

IL/IN/MI/WI OH
Tier 1 Remedied High
Tier 2 Remedied High

Benchmark:

Parity:

Retail Comparison:

8.0 dB Loops Without Test Access
 BRI Loop Without Test Access
 ISDN BRI Port
 DS1 Loop Without Test Access
 DS1 DS1

Dedicated Transport

DS1
 DS3

DS1

March 17, 2006 Page 148 of 216

Deleted: SBC MIDWEST PERFORMANCE MEASUREMENT USER GUIDE Formatted: Indent: Left: 228 pt, First line: 24 pt, Space After: 0 pt Version 2.5. Deleted: 0d Formatted: Font: 14 pt, Bold Redlined Version 2.0d for 2005 6MR Agreed-To Changes Implemented Formatted: Indent: Left: 108 pt, Thru February 2005 Space After: 0 pt **Subtending Channel** o 23B **DDS** o 1D DDS Analog Trunk Port **VGPL** Analog Switch Port **VGPL** Subtending Digital Direct Combination Trunks **VGPL** Formatted: Indent: First line: 27.35 pt Dark Fiber DS3 **DSL** Loops o Line Sharing Parity with SBC Midwest Affiliate o No Line Sharing 12% (No critical z-value applies) Broadband DSL o Line Sharing Parity with SBC Midwest Affiliate o No Line Sharing 6% (No critical z-value applies) Deleted: ¶ Interconnection Trunks Parity with Retail equivalent **UNE-OCN** Retail OCN (all states) DS3-Loop only Retail DS3 (all states) **EELs** Retail VGPL (all states) o 2 wire analog

Retail VGPL (all states)

Retail DS1 (all states)

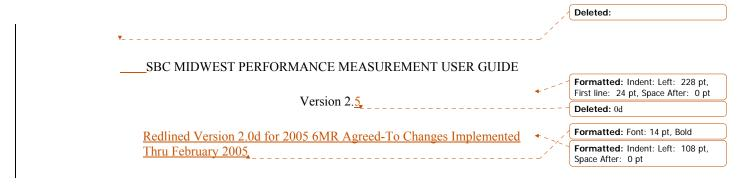
Deleted: ¶

Retail DS1 (all states)

March 17, 2006 Page 149 of 216

o 4 wire analog

o Digital



Formatted: Bullets and Numbering

WI 2 Percent No Access (Percent of Trouble Reports with No Access) – UNE Loops

Definition:

Percentage of dispatched customer trouble reports with a status of "No Access."

Exclusions:

- Subsequent reports. A subsequent report is one that is received while an existing repair report is open.
- Reports caused by customer provided equipment (CPE) or wiring.
- Reports that are not dispatched.
- All disposition "11", "12", "13" and "14" trouble reports (excludable reports)
- Official Company Services from Retail

Business Rules:

SBC Midwest personnel set the "No Access" indicator when access cannot be obtained at the customer's premises. Reports are counted the month they are closed.

Levels of Disaggregation:

• Geographic

Calculation:

(# of trouble reports with a status of "No Access" ÷ Total dispatched customer trouble reports) * 100

Report Structure:

Reported for -

- CLEC
- All CLECs
- SBC Midwest
- SBC Midwest Affiliate.

Measurement Type:

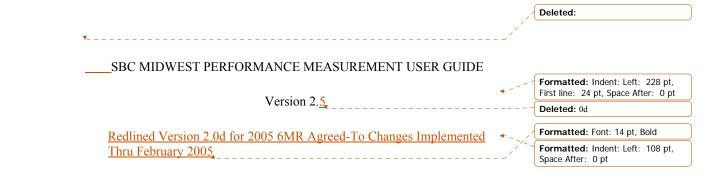
Tier 1 - None

Tier 2 - None

Benchmark:

 UNE Field Work Parity compared to SBC Midwest Field Work (N, T, and C order types - Res and Bus Combined).

March 17, 2006 Page 150 of 216



Interconnection Trunks

70. Percentage of Trunk Blockage (Call Blockage)

Definition:

Percentage of calls blocked on outgoing traffic from SBC Midwest end office to CLEC end office and from SBC Midwest tandem to CLEC end office.

Exclusions:

- Weekends and Holidays
- If CLECs have trunks busied-out for maintenance at their end, or if they have other network problems which are under their control.
- SBC Midwest is ready for turn-up on Due Date and CLEC is not ready or not available for turn-up of trunks.
- If CLEC does not take action upon receipt of Trunk Group Service Request (TGSR) or ASR within 3 days when a Call Blocking situation is identified by SBC Midwest or in the timeframe specified in the ICA.
- If CLEC does not take action upon receipt of TGSR/ASR within 10 business days when a pre-service of 75% or greater occupancy situation is identified by SBC Midwest or in the time frame specified in the ICA.
- If CLEC fails to provide a forecast within the most recent 6 months..
- If CLEC's actual trunk usage, as shown by SBC Midwest from traffic usage studies, is more than 25% above CLEC's most recent forecast, which must have been provided within the last six-months unless a different timeframe is specified in an interconnection agreement.
- New trunk groups that have not been in service for three months may be excluded from calculations for that 3 month period. Nevertheless, utilization data will be gathered upon the turn-up of the Trunk Group.
- Any calls blocked due to a CLEC cause other than those listed in the exclusions above.

The exclusions do not apply if SBC Midwest fails to timely provide CLEC with traffic utilization data reasonably required for CLEC to develop its forecast or if SBC Midwest refuses to accept CLEC trunk orders (ASRs or TGSRs) that are within the CLEC's reasonable forecast regardless of what the current usage data is.

Business Rules:

Blocked calls and total calls are gathered during 20 business days.

Formatted: Bullets and Numbering

Deleted: ¶

March 17, 2006 Page 151 of 216

Deleted:

SBC MIDWEST PERFORMANCE MEASUREMENT USER GUIDE

Version 2.<u>5</u>,

Redlined Version 2.0d for 2005 6MR Agreed-To Changes Implemented

Formatted: Indent: Left: 228 pt, First line: 24 pt, Space After: 0 pt

Deleted: 0d

Formatted: Font: 14 pt, Bold

Formatted: Indent: Left: 108 pt,

Space After: 0 pt

Levels of Disaggregation:

- SBC Midwest end office to CLEC end office.
- SBC Midwest tandem to CLEC end office.

Calculation:

(# of blocked calls ÷ total calls offered) * 100

Report Structure:

Reported for -

- CLEC
- All CLECs.

Measurement Type:

IL/IN/MI/WI OH

Tier 1 Remedied High Tier 2 Remedied High

Subject to a Remedy Cap

Benchmark:

Dedicated Trunk Groups not to exceed blocking standard of 1% in each state.

Thru February 2005

Deleted: of

Deleted: ¶ SBC Midwest

Deleted: B.01 = IL, IN, MI, OH, WI.

Deleted: <#>Parity with SBC Midwest Retail to be reported in Illinois, though performance greater than or equal to the benchmark not in parity with SBC Midwest Retail will not be subject to remedy payments, and will not be reported as a "missed" result. Performance below the benchmark in Illinois, regardless of whether or not in parity with SBC Midwest Retail, will result in SBC Midwest being subject to remedy payments for this measurement.¶

March 17, 2006 Page 152 of 216 SBC MIDWEST PERFORMANCE MEASUREMENT USER GUIDE

Version 2.5

Redlined Version 2.0d for 2005 6MR Agreed-To Changes Implemented
Thru February 2005

Thru February 2005

Deleted:

Formatted: Indent: Left: 228 pt, First line: 24 pt, Space After: 0 pt

Deleted: 0d

Formatted: Font: 14 pt, Bold

Formatted: Indent: Left: 108 pt, Space After: 0 pt

70.1 Trunk Blockage Exclusions

Definition:

Number of calls blocked on outgoing traffic from SBC Midwest end office to CLEC end office and from SBC Midwest tandem to CLEC end office that are excluded from the trunk blockage data reported under PM 70.

Exclusions:

• None

Business Rules

Number of blocked calls and total calls excluded from the monthly blockage data reported under Performance Measurement 70. No penalties or liquidated damages apply.

Levels of Disaggregation:

• By Market Region.

Calculation:

Count of Excluded blocked calls

Report Structure:

Reported for -

- CLEC
- All CLECs

Measurement Type:

Tier 1 - None

Tier 2 - None

Benchmark:

• Diagnostic

March 17, 2006 Page 153 of 216

SBC MIDWEST PERFORMANCE MEASUREMENT USER GUIDE

Version 2.5

Redlined Version 2.0d for 2005 6MR Agreed-To Changes Implemented
Thru February 2005

Thru February 2005

Deleted:

Formatted: Indent: Left: 228 pt,
First line: 24 pt, Space After: 0 pt
Deleted: 0d

Formatted: Font: 14 pt, Bold
Formatted: Indent: Left: 108 pt,
Space After: 0 pt

71. Common Transport Trunk Group Blockage

Definition:

Percentage of local common transport trunk groups exceeding 2% blockage.

Exclusions:

- No data is collected on weekends.
- Blocking caused by unforecasted load on a CLECs network that overflows or routes to the Common Transport Trunk Groups. CLEC is to be notified when exclusion is applied for the CLEC.

Business Rules:

Common transport trunk groups that reflect blocking in excess of 2% or 1% (if a separate common transport trunk group is established to carry CLEC traffic only) using a busy hour from the four most recent weeks of data.

Levels of Disaggregation:

- Common trunk groups where CLECs share ILEC trunks
- · Common trunk groups for CLECs not shared by ILEC

Calculation:

(# of common transport trunk groups exceeding 2% blocking \div total common transport trunk groups) * 100

Report Structure:

• Reported on local common transport trunk groups.

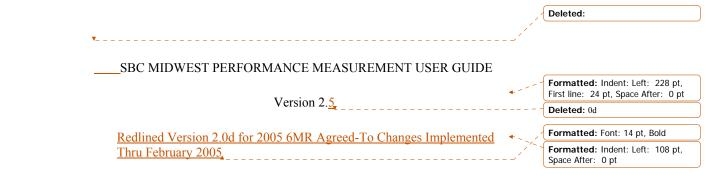
Measurement Type:

IL/IN/MI/WI OH
Tier 1 None None
Tier 2 Remedied High
Subject to a per measure limit

Benchmark:

• 2% of trunk groups not to exceed 2% blockage.

March 17, 2006 Page 154 of 216



73. Percent Installations Completed Within Customer Requested Due Date – Interconnection Trunks

Definition:

Percentage of trunk order due dates for interconnection trunks met within customer requested due date when that due date is later than or equal to the standard interval or, if expedited, (accepted or not accepted) the date agreed to by SBC Midwest.

Exclusions:

CLEC Caused Misses.

Business Rules:

The Due Date starts the clock. The Completion Date is the day that SBC Midwest personnel complete the service order activity and it is accepted by the CLEC, which stops the clock. The source is WFA (Work Force Administration) and is at an item or circuit level.

Delay of SBC Midwest-Initiated Tandem Re-homing project notification – the notification of any delay of these projects will be via LERG update and also via accessible letter sent to the CLECs. SBC Midwest will be responsible to modify the due date as defined in the accessible letter and notify the CLEC of this revised due date. The 30 days will be measured against this new due date established and sent to the CLEC

Levels of Disaggregation:

- 911
- OS/DA
- SS7
- Interconnection Trunks (Non projects subject to standard interval)
- Interconnection Trunks (Projects subject to negotiated interval)
- Tandem Re-homing SBC Midwest owned/initiated (subject to negotiated interval and excluded from all other disaggregations)

Calculation:

(# of trunk circuit due dates met ÷ total trunk circuits installed) * 100

Report Structure:

Reported for -

- CLEC
- All CLECs
- SBC Midwest
- SBC Midwest Affiliate

Measurement Type:

March 17, 2006 Page 155 of 216

SBC MIDWEST PERFORMANCE MEASUREMENT USER GUIDE

Version 2.5

Redlined Version 2.0d for 2005 6MR Agreed-To Changes Implemented
Thru February 2005

Thru February 2005

Deleted:

Formatted: Indent: Left: 228 pt,
First line: 24 pt, Space After: 0 pt

Deleted: 0d

Formatted: Font: 14 pt, Bold

Formatted: Indent: Left: 108 pt,
Space After: 0 pt

IL/IN/MI/WI OH
Tier 1 Remedied High
Tier 2 Remedied High

Benchmark:

- 95% within customer requested due date or, if expedited (accepted or not accepted), the date agreed to by SBC Midwest.
- For projects, 95% within the negotiated due date.
- Tandem Re-homing SBC Midwest owned/initiated: within 30 calendar days of negotiated due date. Benchmark is 95% within 30 calendar days and this disaggregation is remedied.

Deleted: Effective with July 2003

results the

Deleted: b

March 17, 2006 Page 156 of 216

Deleted: SBC MIDWEST PERFORMANCE MEASUREMENT USER GUIDE Formatted: Indent: Left: 228 pt, First line: 24 pt, Space After: 0 pt Version 2.5 Deleted: 0d Formatted: Font: 14 pt, Bold Redlined Version 2.0d for 2005 6MR Agreed-To Changes Implemented Formatted: Indent: Left: 108 pt, Space After: 0 pt Thru February 2005 Deleted: 74. Average Delay Days For Missed Due Dates – Interconnection Trunks¶ <#>¶ <#>Definition: <#>Average calendar days from due date to completion date on company missed interconnection trunk orders.¶
<#>Exclusions:¶
<#>CLEC Caused Misses¶ <#>Business Rules:¶
<#>The calculation is the difference in calendar days between the completion date (the date the CLEC accepts the circuit) and the due date. The source is WFA (Work Force Administration) and is at an item or circuit level. <#>Levels of Disaggregation:¶ <#>911¶ <#>OS/DA¶ <#>SS7¶
<#>Interconnection Trunks ¶ <#>Thereometron Trunks |
<#>Calculation: |
<#>∑ (Completion date – committed) circuit due date) ÷ (Total completed trunk circuits with missed Due Dates)¶ <#>Report Structure:¶ #>Report of the structure: ¶

#>Reported for - ¶

#>CLEC ¶

#>All CLECs¶

#>SBC Midwest¶

#>SBC Midwest Affiliate¶

<#>Measurement Type:¶

Facility Trunks.

***/resulter I - None . ¶

<#>Tier 1 - None . ¶

<#>Tier 2 - None ¶

<#>Benchmark: ¶

Parity with SBC Midwest Interoffice

March 17, 2006 Page 157 of 216

Formatted: Bullets and Numbering

75. Percentage SBC Midwest Caused Missed Due Dates > 30 Days – Interconnection Trunks

Definition:

Percentage of Interconnection Trunk Circuits where installation was completed greater than 30 calendar days following the due date. The installations measured are SBC Midwest caused missed due dates.

Exclusions:

None

Business Rules:

This measure counts the SBC Midwest caused missed dates (> 30 days) in the numerator. The day calculation is the difference in calendar days between the completion date (the date the CLEC accepts the circuit) and the due date. The source is WFA (Work Force Administration) and is at an item or circuit level.

Levels of Disaggregation:

- 911
- OS/DA
- SS7
- Interconnection Trunks

Calculation:

(# of interconnection trunk circuits completed greater than 30 days following the due date, ÷ total installed interconnection trunk circuits) * 100.

Report Structure:

Reported for -

- CLEC
- All CLECs
- SBC Midwest
- SBC Midwest Affiliate

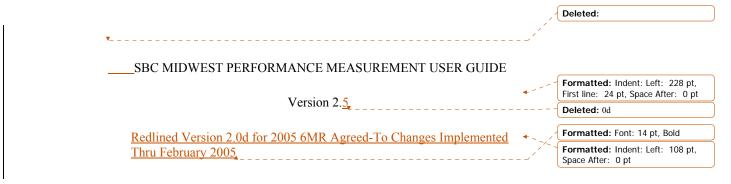
Measurement Type:

IL/IN/MI/WI OH
Tier 1 Remedied Med
Tier 2 None None

Benchmark:

- No more than 2% interconnection trunk orders completed > 30 days = IN, MI, OH, WI
- Parity with SBC Midwest Retail = IL

March 17, 2006 Page 158 of 216



76. Average Trunk Restoration Interval – Interconnection Trunks

Definition:

Average time to repair interconnection trunks. This measure is based on calendar days.

Exclusions:

- Non-measured tickets (CPE, Interexchange, or Information).
- No Access/Delayed Maintenance.

Business Rules:

The start time is when the report is received. The source is WFA (Work Force Administration) and is at an item or circuit level. The stop time is when the circuit is restored and the report is cleared in WFA.

Levels of Disaggregation:

- 911
- OS/DA
- SS7
- Interconnection Trunks

Calculation:

 \sum [(Date and time trouble report is cleared) - (date and time trouble report is received)] \div total trunk trouble reports

Report Structure:

Reported for -

- CLEC
- All CLECs
- SBC Midwest
- SBC Midwest Affiliate

Measurement Type:

IL/IN/MI/WI OH
Tier 1 Remedied Low
Tier 2 None None

Benchmark:

• Parity with SBC Midwest Retail.

March 17, 2006 Page 159 of 216

Deleted: SBC MIDWEST PERFORMANCE MEASUREMENT USER GUIDE Formatted: Indent: Left: 228 pt, First line: 24 pt, Space After: 0 pt Version 2.5 Deleted: 0d Formatted: Font: 14 pt, Bold Redlined Version 2.0d for 2005 6MR Agreed-To Changes Implemented Formatted: Indent: Left: 108 pt, Thru February 2005 Space After: 0 pt Deleted: 77. Average Trunk Restoration Interval for Service-Affecting Trunk Groups ¶ <#>¶ <#>Definition: <#>The average time to restore serviceaffecting trunk groups.¶ <#>Exclusions:¶
<#>Non-measured tickets (CPE,
Interexchange, or Information¶
<#>No Access/Delayed Maintenance¶ <#>Business Rules:¶ <#>Service affecting is defined as 20% of a trunk group out-of-service that causes trunk group blockage. The clock starts on receipt of a trouble ticket from the CLEC that identifies a service affecting condition. The clock stops after completion of work by SBC Midwest.¶ <#>Levels of Disaggregation:¶ <#>Tandem trunk groups.¶
<#>911¶ <#>OS/DA¶ <#>SS7¶ <#>Interconnection Trunks <#>Non-Tandem trunk groups.¶ <#>911¶ <#>OS/DA¶ <#>SS7¶ <#>Interconnection Trunks¶ <#>Calculation:¶

<#>\(\Sigma\)[(Date and time trouble report is
cleared) - (date and time trouble report is
received)] \(\div \) total service affecting trunk

OH¶

High¶

High¶

[20]

group trouble reports¶
<#>Report Structure:¶
<#>Reported for - ¶
<#>CLEC¶
<#>All CLECS¶
<#>SBC Midwest Affiliate¶
<#>SBC Midwest Affiliate¶
<#>Measurement Type:¶
<#>Titr 1 Remedied

<#>Tier 2 Remedied

<#>Benchmark:¶
<#>Tandem trunk groups-all

March 17, 2006 Page 160 of 216

SBC MIDWEST PERFORMANCE MEASUREMENT USER GUIDE

Version 2.5

Redlined Version 2.0d for 2005 6MR Agreed-To Changes Implemented
Thru February 2005

Thru February 2005

Deleted:

Formatted: Indent: Left: 228 pt, First line: 24 pt, Space After: 0 pt

Deleted:

Formatted: Indent: Left: 108 pt, Space After: 0 pt

78. Average Interconnection Trunk Installation Interval

Definition:

The average time from receipt of a complete and accurate ASR until the completion of the trunk order.

Exclusions:

- Customer requested due dates greater than 20 business days (except for projects)
- CLEC caused misses.

Business Rules:

The clock starts on the receipt of a complete and accurate ASR and the clock stops on the date the work is completed.

Levels of Disaggregation:

- Interconnection Trunks
- SS7 Links
- OS/DA
- 911 Trunks
- Projects (not included in the other disaggregations)

Calculation:

 Σ (completion date of the trunk order - receipt date of complete and accurate ASR) \div total installed trunk orders

Report Structure:

Reported for -

- CLEC
- All CLECs
- SBC Midwest
- SBC Midwest Affiliate

Measurement Type:

Tier 1 - None

Tier 2 - None

Benchmark:

- 20 Business days = IN, MI, OH, WI
- Parity with SBC Midwest Retail = IL
- Diagnostic for Projects.

March 17, 2006 Page 161 of 216

SBC MIDWEST PERFORMANCE MEASUREMENT USER GUIDE

Version 2.5

Redlined Version 2.0d for 2005 6MR Agreed-To Changes Implemented
Thru February 2005

Thru February 2005

Deleted:

Formatted: Indent: Left: 228 pt,
First line: 24 pt, Space After: 0 pt

Deleted: 0d

Formatted: Font: 14 pt, Bold

Formatted: Indent: Left: 108 pt,
Space After: 0 pt

Local Number Portability (LNP)

91. Percentage of LNP Only Orders within the Customer Requested Due Date

Definition:

Percentage of LNP Only Orders that are completed within or on the Customer Requested Due Date.

Exclusions:

- CLEC caused or requested delays.
- NPAC caused delays unless caused by SBC Midwest.
- CLEC requested Due Dates less than 3 business days.

Business Rules:

The clock starts on the date of FOC issuance, which is the date that SBC Midwest returned a FOC to the CLEC. The clock stops on the Completion Date, which is the date that SBC Midwest completed the order. Orders are included in the month they posted. Standard due date interval for LNP Only orders is three business days.

For >100 TNs the due dates are negotiated.

Levels of Disaggregation:

• None

Calculation:

(# of LNP Only Orders completed within the Customer Requested Due Date or Negotiated Due Date \div total LNP Only Orders) *100

Report Structure:

Reported for -

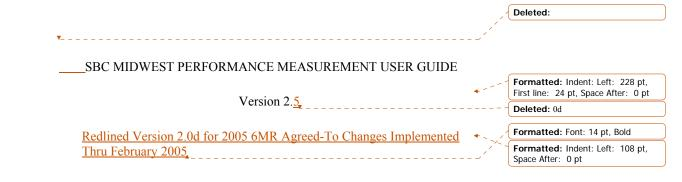
- CLEC
- All CLECs
- SBC Midwest Affiliate

Measurement Type:

IL/IN/MI/WI OH
Tier 1 Remedied High
Tier 2 Remedied High

Benchmark:

March 17, 2006 Page 162 of 216



• 96.5%.

March 17, 2006 Page 163 of 216

1	Deleted:	

SBC MIDWEST PERFORMANCE MEASUREMENT USER GUIDE

Version 2.5

Formatted: Indent: Left: 228 pt, First line: 24 pt, Space After: 0 pt

Deleted: 0d

Formatted: Font: 14 pt, Bold

Formatted: Indent: Left: 108 pt,

Space After: 0 pt

Redlined Version 2.0d for 2005 6MR Agreed-To Changes Implemented Thru February 2005

> Deleted: 93. Percentage of Time Customer Accounts Restructured by the LNP Only Completion Date ¶ <#>¶

<#>Definition:

<#>Perintion: |
<#>Percentage of accounts restructured
by the LNP Only Provisioning

Completion Date.¶
<#>Exclusions:¶
<#>None¶

<#>Business Rules:¶

<#>Note: This measure is for partial

LNPs only.¶

<#>¶
<#>Partial LNP Orders require a SBC

Midwest account to be restructured. This measures the amount of time the account was restructured by the LNP completion

<#>Levels of Disaggregation:¶

<#>None¶

<#>Calculation:¶
<#>(# of partial LNP Only orders where the account was restructured by the completion date of the order) ÷ (total partial LNP Only orders that required customer accounts to be restructured) *100¶

**Report Structure:¶

**Reported for - ¶

**>CLEC¶

<#>All CLECs¶

<#>SBC Midwest Affiliate¶

<#>Measurement Type:¶
<#>. IL . IN . MI . OH . WI¶
<#>Tier

1 . . Low . Low . Med . Low . Low¶

<#>Tier

2 . None None None None None <#>Benchmark:¶

96.5%

March 17, 2006 Page 164 of 216 SBC MIDWEST PERFORMANCE MEASUREMENT USER GUIDE

Version 2.5

Redlined Version 2.0d for 2005 6MR Agreed-To Changes Implemented
Thru February 2005

Thru February 2005

Deleted:

Formatted: Indent: Left: 228 pt,
First line: 24 pt, Space After: 0 pt

Deleted: 0d

Formatted: Font: 14 pt, Bold

Formatted: Indent: Left: 108 pt,
Space After: 0 pt

96. Percentage Pre-Mature Disconnects for LNP Orders

Definition:

Percentage of LNP cutovers where SBC Midwest prematurely removes the translations, including the 10-digit trigger, prior to the scheduled conversion time.

Exclusions:

• Coordinated Conversions.

Business Rules:

The count of incidents, on an order level, where the translations are released prior to the scheduled conversion. Count the number of cutovers that are prematurely disconnected (translations released prior to the due date).

Levels of Disaggregation:

- LNP only.
- LNP with Loop.

Calculation:

(# of premature disconnects ÷ total conversions) * 100

Report Structure:

Reported for -

- CLEC
- All CLECs
- SBC Midwest Affiliate.

Measurement Type:

IL/IN/MI/WI OH
Tier 1 Remedied Low
Tier 2 None None

Benchmark:

• 2% or less cutovers are disconnected prior to the due date (translations are released prior to the due date).

March 17, 2006 Page 165 of 216

97. Percentage of Time SBC Midwest Applies the 10-digit Trigger Prior to the LNP Order Due Date

Definition:

Percentage of time SBC Midwest applies 10-digit trigger, where technically feasible, for LNP or LNP with loop TNs on the day prior to the due date.

Exclusions:

- Where not technically feasible.
- CLEC caused misses. (Some Examples are: When the CLEC delays the due date/conversion prior to due date minus 1; When the CLEC fails to correct the SO jeopardy related to ESOIs prior to due date minus 1; When the CLEC changes the due date or expedites a due date and the interval is less than 1 day.
- Orders where the CLEC has given SBC Midwest less than 1 day to provision the LNP/LNP w/loop service order.

Business Rules:

Obtain number of LNP or LNP with loop TNs where the 10-digit trigger was applied on the day prior to due date, and the total number of LNP or LNP with Loop TNs where the 10-digit trigger was applied, where technically feasible.

Levels of Disaggregation:

- LNP only
- LNP with Loop

Calculation:

(# of LNP TNs for which 10-digit trigger was applied 24 hours prior to due date ÷ total LNP TNs for which 10-digit triggers were applied) * 100

Report Structure:

Reported for -

- CLEC
- All CLECs
- SBC Midwest Affiliate

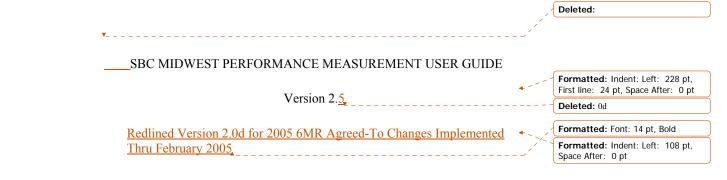
Measurement Type:

	IL/IN/MI/WI	ОН
Tier 1	Remedied	High
Tier 2	Remedied	High

Benchmark:

• 96.5%

March 17, 2006 Page 166 of 216



98. Percentage LNP Trouble Reports within 30 Days of Installation

Definition:

Percentage of LNP lines that receive a network customer trouble report within 30 calendar days of service order completion.

Exclusions:

- Excluding subsequent reports and all disposition codes "11", "12", & "13" reports (excludable reports).
- Trouble reports caused by CPE or inside wiring.

Business Rules:

Includes trouble reports received the day after SBC Midwest personnel complete the service order through 30 calendar days after completion.

The denominator for this measure is the total count of lines on orders posted within the reporting month. However, the denominator will at a minimum be equal to the numerator. The numerator is the number of trouble reports received on or within 30 days after service order completion and closed within the reporting month.

Levels of Disaggregation:

• None

Calculation:

(# of LNP lines that receive a network customer trouble report within 30 calendar days of service order completion ÷ total LNP lines) * 100

Report Structure:

Reported for -

- CLEC
- All CLECs
- SBC Midwest
- SBC Midwest Affiliate

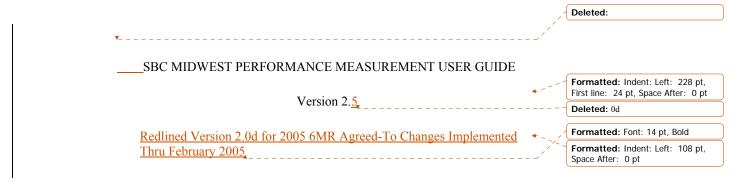
Measurement Type:

IL/IN/MI/WI OH
Tier 1 Remedied High
Tier 2 Remedied High

Benchmark:

• Parity with SBC Midwest Retail POTS – No Field Work.

March 17, 2006 Page 167 of 216



99. Average Delay Days for SBC Midwest Missed Due Dates (For Stand-Alone LNP lines)

Definition:

Average calendar days from due date to completion date on Company missed orders.

Exclusions:

• On time or early completions.

Business Rules:

The clock starts on the due date and the clock ends on the completion date based on posted LNP orders. Retail comparison is installations, not disconnects.

Levels of Disaggregation:

• LNP Only.

Calculation:

 Σ (LNP line completion date– LNP line due date) \div total LNP lines where there was a SBC Midwest caused missed due date

Report Structure:

Reported for -

- CLEC
- All CLECs
- SBC Midwest
- SBC Midwest Affiliate

Measurement Type:

Tier 1 - None

Tier 2 - None

Benchmark:

• Parity with SBC Midwest Retail POTS – No Field Work.

March 17, 2006 Page 168 of 216

SBC MIDWEST PERFORMANCE MEASUREMENT USER GUIDE

Version 2.5

Redlined Version 2.0d for 2005 6MR Agreed-To Changes Implemented
Thru February 2005

Thru February 2005

Deleted:

Formatted: Indent: Left: 228 pt, First line: 24 pt, Space After: 0 pt

Deleted: 0d

Formatted: Font: 14 pt, Bold

Formatted: Indent: Left: 108 pt, Space After: 0 pt

101. Percent Out of Service < 60 minutes

Definition:

The Number of LNP related conversions where the time required to facilitate the activation of the port in SBC Midwest's network is less than 60, expressed as a percentage of total number of activations that took place.

Exclusions:

- CLEC caused errors.
- NPAC caused errors unless caused by SBC Midwest.
- Large ports greater than 500 ports.

Business Rules:

The Start time is the Time that an "activate NPAC" broadcast is received in SBC Midwest's LSMS. The End time is the Time the provisioning event is complete in SBC Midwest's LSMS. Count the number of conversions that took place in less than 60 minutes.

Levels of Disaggregation:

• None

Calculation:

[(# of activated TNs provisioned in less than 60 minutes) ÷ (total LNP activated TNs)] * 100

Report Structure:

Reported for -

- CLEC
- All CLECs
- SBC Midwest Affiliate

Measurement Type:

IL/IN/MI/WI OH
Tier 1 Remedied Med
Tier 2 Remedied Med

Benchmark:

• 96.5%

Deleted: There is no difference between the denominator for this measure and the denominator in measure #100.

March 17, 2006 Page 169 of 216

SBC MIDWEST PERFORMANCE MEASUREMENT USER GUIDE

Version 2.5

Version 2.5

Redlined Version 2.0d for 2005 6MR Agreed-To Changes Implemented
Thru February 2005

Thru February 2005

Deleted:

Formatted: Indent: Left: 228 pt,
First line: 24 pt, Space After: 0 pt

Deleted: 0d

Formatted: Font: 14 pt, Bold

Formatted: Indent: Left: 108 pt,
Space After: 0 pt

911

102. Average Time To Clear Errors

Definition:

The average time it takes to clear an error after it is detected during the processing of the 911 database file. This is only on resale or UNE loop and port combination orders that SBC Midwest installs.

Exclusions:

• None

Business Rules:

The clock starts upon the receipt of the error file and the clock stops when the error is corrected.

Levels of Disaggregation:

• None

Calculation:

 $[\Sigma(Date and time error detected - date and time error cleared)] \div total errors$

Report Structure:

- CLEC
- All CLECs
- SBC Midwest
- SBC Midwest Affiliate

Measurement Type:

IL/IN/MI/WI OH
Tier 1 Remedied Low
Tier 2 None None

Benchmark:

• Parity

March 17, 2006 Page 170 of 216

Deleted:

SBC MIDWEST PERFORMANCE MEASUREMENT USER GUIDE

Version 2.5

Formatted: Indent: Left: 228 pt, First line: 24 pt, Space After: 0 pt

Deleted: 0d

Formatted: Font: 14 pt, Bold

Formatted: Indent: Left: 108 pt,

Space After: 0 pt

Redlined Version 2.0d for 2005 6MR Agreed-To Changes Implemented Thru February 2005

> Deleted: 103. Percent Accuracy for 911 Database Updates (Facility-Based Providers) ¶

<#>¶

<#>Definition:

The percentage of 911 records that were updated by SBC Midwest in error. ¶

<#>Exclusions:¶
<#>CLEC Caused Errors.¶

<#>CEEC Caused Effols.||
<#>Business Rules:¶
<#>The data required to calculate this measurement will be provided by the CLEC based on the compare file. CLEC requests a compare file in writing through their assigned SBC Midwest Account Manager. This request should provide the requesting company's name (per CLEC interconnection or resale agreement), ACNA, requested geographic area (e.g., state, NPA, etc.), if the compare file is requested by email, diskette, CD-ROM, and the CLEC contact name, number, and e-mail address. Upon request, SBC Midwest will provide, within 14 business days of request receipt, an electronic compare file. CLEC will be provided a file that contains all customer information for the geographic area that they request (e.g., state, NPA, etc.). The file can be provided via CR-ROM, diskette, paper or as an electronic file (transmitted) The CLEC will provide the number of records transmitted and the errors found. SBC Midwest will verify the records determined to be in error to validate that the records were input by SBC Midwest incorrectly. An update is completed without error if the database completely and accurately reflects the activity specified on the order submitted by the CLEC. ¶

<#>Levels of Disaggregation:¶

<#>None¶

<#>Calculation:¶

<#>(# of SBC Midwest caused update errors ÷ Total updates) * 100¶ ... [21]

March 17, 2006 Page 171 of 216

104. Percent of 911 Updates Processed Within the Established Timeline (Facility Based Providers)

Definition:

The percent of 911 database updates processed within the established timeline.

Exclusions:

• None

Business Rules:

The clock starts on the date/time when the data processing starts and the clock stops on the date/time when the data processing is complete.

Levels of Disaggregation:

• None

Calculation:

(# of files processed within the timeline ÷ total files) * 100

Report Structure:

Reported for -

- CLEC
- All CLECs
- SBC Midwest
- SBC Midwest Affiliate

Measurement Type:

IL/IN/MI/WI OH
Tier 1 Remedied Low
Tier 2 None None

Benchmark:

• 95% within 24 hours.

March 17, 2006 Page 172 of 216

Deleted: SBC MIDWEST PERFORMANCE MEASUREMENT USER GUIDE Formatted: Indent: Left: 228 pt, First line: 24 pt, Space After: 0 pt Version 2.5 Deleted: 0d Formatted: Font: 14 pt, Bold Redlined Version 2.0d for 2005 6MR Agreed-To Changes Implemented Formatted: Indent: Left: 108 pt, Space After: 0 pt Thru February 2005 Deleted: 104.1 . The Average Time It Takes To Unlock the 911 Record ¶ <#>¶ <#>Definition:¶
<#>The average time it takes to unlock the 911 record to allow the record to be claimed by the CLEC. ¶ <#>Exclusions:¶

<#>CLEC caused delayed unlocks¶

<#>Business Rules:¶

<#>The clock starts on the date of completion and the clock stops on the date/time when the 911 record is unlocked.¶
<#>Levels of Disaggregation:¶ #>Carcetes of Disaggregation: |

#>Calculation: |

#>[S(SOC Date - date 911 record is unlocked)] ÷ Total 911 database unlocks |

#>Report Structure: |

Total 911 database unlocks |

Total 912 database unlocks |

Total 913 database unlocks |

Tota <#>Report Structure:¶

<#>Reported for - ¶

<#>CLEC¶

<#>All CLEC\$

<#>SBC Midwest Affiliate.¶

<#>Measurement Type:¶

<#>Tier 1 – None¶

<#>Tier 2 – None¶

<#>Benchmark:¶
Diagnostic

March 17, 2006 Page 173 of 216

SBC MIDWEST PERFORMANCE MEASUREMENT USER GUIDE

Version 2.5

Redlined Version 2.0d for 2005 6MR Agreed-To Changes Implemented
Thru February 2005

Thru February 2005

Deleted:

Formatted: Indent: Left: 228 pt, First line: 24 pt, Space After: 0 pt

Deleted:

Formatted: Indent: Left: 128 pt, First line: 24 pt, Space After: 0 pt

Formatted: Formatted: Indent: Left: 108 pt, Space After: 0 pt

Poles, Conduit and Rights of Way

105. Percentage of Field Survey Requests Processed Within X Business Days

Definition:

The percentage of requests for access to poles, conduits, and right-of-ways processed within X business days.

Exclusions:

• None

Business Rules:

The clock starts upon the receipt date of the field survey request for access to poles, conduits and right-of-ways and the clock stops upon response date of the application granting or denying access to poles, conduits and right-of-ways.

Levels of Disaggregation:

• None

Calculation:

(# of requests processed within X business days ÷ total requests) * 100

Report Structure:

Reported for -

- CLEC
- All CLECs
- SBC Midwest Affiliate

Measurement Type:

IL/IN/MI/WI OH
Tier 1 Remedied Low
Tier 2 None None

Benchmark:

- 90% within X business days where X is determined as follows:
 - o Ducts and Conduit:

First 10 manholes: 25 business days Each additional 5 manholes: 2 additional business days; i.e. request 1 to 5 manholes above 10, add 2 business days to the benchmark, making it 27.

o Poles:

March 17, 2006 Page 174 of 216

First 25 Poles: 25 business days

Each additional 25 Poles: 2 additional business days; i.e. request 1 to 25 poles

above 25, add 2 business days to the benchmark, making it 27.

March 17, 2006 Page 175 of 216

Deleted: SBC MIDWEST PERFORMANCE MEASUREMENT USER GUIDE Formatted: Indent: Left: 228 pt, First line: 24 pt, Space After: 0 pt Version 2.5 Deleted: 0d Formatted: Font: 14 pt, Bold Redlined Version 2.0d for 2005 6MR Agreed-To Changes Implemented Formatted: Indent: Left: 108 pt, Space After: 0 pt Thru February 2005 Deleted: 106. Average Days Required to Process a Field Survey Required Request¶ <#>¶ <#>Definition: <#>The average time it takes to process a field survey request for access to poles, conduits, and right-of-ways.¶ <#>Exclusions:¶
<#>Requests greater than offered
standard interval as defined on CLEC on-<#>Conduit - 10 manholes 25 business 25 business days¶ of the field survey request for access to poles, conduits and right-of-ways and the clock stops upon response date of the application granting or denying access to poles, conduits and right-of-ways.¶
<#>Levels of Disaggregation:¶ <#>None¶ <#>Calculation:¶ <#>Clate request returned to CLEC –
date request received from CLEC) ÷ total <#>Report Structure:¶ <#>Reported for - ¶
<#>CLEC¶
<#>All CLECs¶

<#>SBC Midwest Affiliate¶
<#>Measurement Type:¶
<#>Tier 1 - None ¶
<#>Tier 2 - None¶
<#>Benchmark:¶
25 business days

March 17, 2006 Page 176 of 216

Deleted:

SBC MIDWEST PERFORMANCE MEASUREMENT USER GUIDE

Version 2.5

Formatted: Indent: Left: 228 pt, First line: 24 pt, Space After: 0 pt

Deleted: 0d

Formatted: Font: 14 pt, Bold

Formatted: Indent: Left: 108 pt,

Space After: 0 pt

Redlined Version 2.0d for 2005 6MR Agreed-To Changes Implemented Thru February 2005

Deleted: MI 5. Structure Requests Completed Outside of Interval¶

<#>¶

<#>Definition: ¶

<#>Structure Requests Completed Outside of Interval measures the number of requests to view SBC Midwest structure records that are not completed within the standard time interval as a percentage of requests completed in the reporting period.¶

<#>Exclusions:¶

<#>Requests for SBC Midwest to perform record checks.¶

<#>Business Rules:¶

Structure includes poles, ducts, conduit and rights-of-way that are owned or controlled by SBC Midwest. The request is counted in the period in which the request is completed. Changes to the request will be deemed to be a new request and will result in a new date being established for the priority queue. Requests received after 12:00 noon Eastern Standard Time are considered received the following business day. Interval calculation is based on business days. ¶

<#>Information Access includes requests for viewing (or copies). A field survey is a physical check of manholes and/or poles to determine availability of space for placing the attaching Party's facilities Make Ready is any construction work necessary to prepare SBC Midwest structure for attachment or occupancy by an attaching Party. ¶

</pr>

<#>Information Access¶

<#>Field Survey¶
<#>Make Ready¶

<#>Calculation:¶

<#>(# of Structure Requests Completed) Outside of the Standard Time Interval ÷ Total Structure Requests Completed) *

<#>Report Structure:¶

March 17, 2006 Page 177 of 216 SBC MIDWEST PERFORMANCE MEASUREMENT USER GUIDE

Version 2.5

Redlined Version 2.0d for 2005 6MR Agreed-To Changes Implemented
Thru February 2005

Thru February 2005

Deleted:

Formatted: Indent: Left: 228 pt, First line: 24 pt, Space After: 0 pt

Deleted: 0d

Formatted: Font: 14 pt, Bold

Formatted: Indent: Left: 108 pt, Space After: 0 pt

Collocation

107. Percentage Missed Collocation Due Dates

Definition:

The percentage of SBC Midwest caused missed due dates for collocation projects.

Exclusions:

If the CLEC has not submitted their second fifty percent (50%) payment prior to the space being turned over, SBC Midwest will exclude the job from reporting. For instances where the payment has rightfully been withheld, (the account manager provides the notification to proceed), the job is not excluded.

Business Rules:

This includes orders completed after the due date, due to an SBC Midwest reason. Due Date Extensions will be extended when mutually agreed to by SBC Midwest and the CLEC or when a CLEC fails to complete work items for which they are responsible.

Levels of Disaggregation:

- New
- Augments

(Note: All approved types, e.g. Cages, Cageless, etc. are now included in these two disaggregations.)

Calculation:

(Count of the number of SBC Midwest caused missed due dates for collocation facilities ÷ total number of collocation projects) * 100

Report Structure:

Reported for -

- CLEC
- All CLECs
- SBC Midwest Affiliate

Measurement Type:

IL/IN/MI/WI OH
Tier 1 Remedied High
Tier 2 Remedied High

Benchmark:

• Less than 5% not met within the due date. Damages and Assessments will be calculated based on the number of calendar days late. The critical z-value does not

March 17, 2006 Page 178 of 216

SBC MIDWEST PERFORMANCE MEASUREMENT USER GUIDE

Version 2.5

Redlined Version 2.0d for 2005 6MR Agreed-To Changes Implemented
Thru February 2005

Thru February 2005

Deleted:

Formatted: Indent: Left: 228 pt, First line: 24 pt, Space After: 0 pt

Formatted: Font: 14 pt, Bold

Formatted: Indent: Left: 108 pt, Space After: 0 pt

apply.

March 17, 2006 Page 179 of 216

Deleted:	
Deleteu.	

SBC MIDWEST PERFORMANCE MEASUREMENT USER GUIDE

Version 2.5

Formatted: Indent: Left: 228 pt, First line: 24 pt, Space After: 0 pt

Deleted: 0d

Formatted: Font: 14 pt, Bold

Formatted: Indent: Left: 108 pt,

Space After: 0 pt

Redlined Version 2.0d for 2005 6MR Agreed-To Changes Implemented Thru February 2005

Deleted: 108. Average Delay Days for SBC Midwest Missed Due Dates ¶ <#>¶

<#>Definition:

<#>The average delay days caused by SBC Midwest to complete collocation facilities.¶

<#>Exclusions:¶
<#>If the CLEC has not submitted their second fifty percent (50%) payment prior to the space being turned over, SBC Midwest will exclude the job from reporting. For instances where the payment has rightfully been withheld, (the account manager provides the notification to proceed), the job is not excluded¶

<#>Business Rules:¶

<#>This includes orders completed after the due date, due to a SBC Midwest reason. Due Date Extensions will be extended when mutually agreed to by SBC Midwest and the CLEC or when a CLEC fails to complete work items for which they are responsible.¶

<#>Levels of Disaggregation:¶

<#>New ¶

<#>Acw ||
<#>Augments¶
<#>(Note: All approved types, e.g.
Cages, Cageless, etc. are now included in these two disaggregations.)¶

<#>Calculation:¶

<#>∑(Date collocation work completed collocation due date) ÷ SBC Midwest caused missed collocation completions.¶

<#>Report Structure:¶ <#>Reported for - ¶ <#>CLEC¶

<#>All CLECs¶

<#>SBC Midwest Affiliate¶

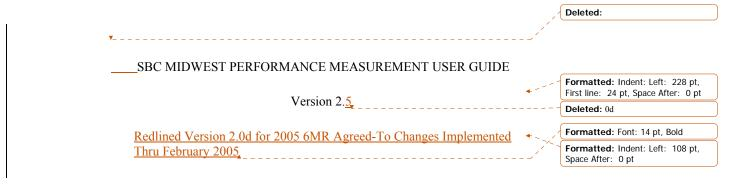
<#>SBC Midwest Affinate <#>Measurement Type:¶ <#>IL/IN/ MI/WI O <#>Tier 1 Remedied . <#>Tier 2 None .

<#>Benchmark:¶

∴¶ OH¶ Low¶ No None¶

standard interval for IN, MI, OH ... [23]

March 17, 2006 Page 180 of 216



Formatted: Bullets and Numbering

109. Percent of Requests Processed Within the Established Timelines

Definition:

The percent of requests for collocation facilities processed within the established timelines.

Exclusions:

• None.

Business Rules:

The clock starts when SBC Midwest receives the application. The clock stops when SBC Midwest responds back to the application request with a quote. Per FCC Order 99-48 (706 Collocations Requirements).

Applications received after 2:00 p.m. are considered as being received on the next business day.

Levels of Disaggregation:

- Physical
- Virtual
- Cageless
- Additions

Calculation:

(# of requests processed within the timeline ÷ total requests with quotes) * 100

Report Structure:

Reported for -

- CLEC
- All CLECs
- SBC Midwest Affiliate

Measurement Type:

IL/IN/MI/WI OH
Tier 1 Remedied Low
Tier 2 None None

Benchmark:

- 90% within 10 Calendar Days = IN, MI, OH, WI.
- IL = Parity with SBC Midwest Affiliate

March 17, 2006 Page 181 of 216

Deleted:

SBC MIDWEST PERFORMANCE MEASUREMENT USER GUIDE

Version 2.5

Redlined Version 2.0d for 2005 6MR Agreed-To Changes Implemented

Thru February 2005

Formatted: Indent: Left: 228 pt, First line: 24 pt, Space After: 0 pt

Deleted: 0d

Formatted: Font: 14 pt, Bold

Formatted: Indent: Left: 108 pt,

Space After: 0 pt

Deleted: MI 4. Average Time to Provide a Collocation Arrangement¶

<#>¶

<#>Definition: ¶

<#>Average Time to Provide a Physical Collocation Arrangement measures the average elapsed time between the date a collocation COBO payment is received and the date the CLEC is notified that the physical node is completed, for the total number of physical nodes completed in the reporting period.¶

<#>Exclusions:¶

<#>Canceled orders.¶

<#>Orders where the customer requested a due date beyond the contractual date.¶ <#>CLEC-caused delays such as arranging final walk-through or accepting collocation space.¶

<#>Business Rules:¶

<#>The clock starts when SBC/Midwest receives, in compliance with the Commission Order, approved interconnection agreement or effective tariff, whichever is applicable, the Acceptance form, and applicable payment, from the CLEC and the clock stops when the CLEC receives notice in writing or other method agreed to by the parties that the collocation arrangement is complete and ready for CLEC occupancy. SBC Midwest will turn over the APOT with the notice of job completion if the CLEC has submitted their second fiftypercent (50%) payment prior to the due date.¶
<#>Levels of Disaggregation:¶

<#>Physical Collocation (include New and Augments for the approved Types)¶

<#>Calculation:¶

<#>∑[(Date Physical Node Is Complete) - (Date Collocation COBO Payment Is Received)] ÷ Total Physical Nodes Completed¶

<#>Report Structure: . ¶

<#>Reported for - ¶

<#>CLEC¶

... [24]

March 17, 2006 Page 182 of 216 SBC MIDWEST PERFORMANCE MEASUREMENT USER GUIDE

Version 2.5

Redlined Version 2.0d for 2005 6MR Agreed-To Changes Implemented
Thru February 2005

Thru February 2005

Deleted:

Formatted: Indent: Left: 228 pt, First line: 24 pt, Space After: 0 pt

Deleted:

Formatted: Indent: Left: 108 pt, Space After: 0 pt

Directory Assistance Database

110. Percentage of Updates Completed into the DA Database within 72 Hours for Facility-Based CLECs

Definition:

The percentage of DA database updates completed within 72 hours of receipt of the update from the CLEC for directory changes.

Exclusions:

- Weekends and Holidays, except for Martin Luther King Day and Good Friday.
- CLEC caused errors.
- Updates rejected due to incorrect/invalid data from the facility-based CLEC (e.g. missing a zip code, incomplete phone number, etc.)

Business Rules:

For manual updates, the date and time stamp on fax updates starts the clock and the date and time when the listing is updated stops the clock. On manual requests received after 4:00 p.m. the clock will start at 7:30 a.m. the following day.

For electronic updates, the clock starts at 4:00 p.m. on the date of arrival and stops when the listing is updated. Electronic orders received after 4:00 p.m. will not be processed until the following workday.

The update clerk's work hours are 7:30 a.m. to 4:00 p.m. Monday through Friday in accordance with the time zone of the receiving center.

Levels of Disaggregation:

- IN, MI, OH, WI = None
- IL = Manual and Electronic

Calculation:

(# of updates completed within 72 hours ÷ total updates completed) * 100

Report Structure:

Reported for -

- CLEC
- All CLECs for facility-based providers
- SBC Midwest Affiliate

Measurement Type:

IL/IN/MI/WI OH

March 17, 2006 Page 183 of 216

SBC MIDWEST PERFORMANCE MEASUREMENT USER GUIDE

Version 2.5

Redlined Version 2.0d for 2005 6MR Agreed-To Changes Implemented
Thru February 2005

Thru February 2005

Poleted:

Formatted: Indent: Left: 228 pt, First line: 24 pt, Space After: 0 pt

Poleted:

Formatted: Indent: Left: 108 pt, Space After: 0 pt

Tier 1RemediedLowTier 2NoneNone

Benchmark:

- IN, MI, OH, WI = 95% updated within 72 hours
- IL = Manual orders are 95% updated within 72 hours and Electronic orders are parity with SBC Midwest Retail

March 17, 2006 Page 184 of 216

SBC MIDWEST PERFORMANCE MEASUREMENT USER GUIDE

Version 2.5

Redlined Version 2.0d for 2005 6MR Agreed-To Changes Implemented
Thru February 2005

Thru February 2005

Deleted:

Formatted: Indent: Left: 228 pt, First line: 24 pt, Space After: 0 pt

Deleted:

Formatted: Indent: Left: 128 pt, First line: 24 pt, Space After: 0 pt

Formatted: Font: 14 pt, Bold

Formatted: Indent: Left: 108 pt, Space After: 0 pt

112. Percentage DA Database Accuracy For Manual Updates for Facility-Based CLECs

Definition:

The percentage of DA records that were updated by SBC Midwest correctly. The data required to calculate this measurement will be provided by the CLEC. The CLEC will provide the number of records transmitted and the errors found. SBC Midwest will verify the records determined to be in error to validate that the records were input by SBC Midwest incorrectly.

Exclusions:

- Errors not submitted within 10 days of order confirmation receipt.
- CLEC caused errors
- Weekends and Holidays, except for Martin Luther King Day and Good Friday.
- Updates rejected due to incorrect/invalid data from the facility-based CLEC (e.g. missing a zip code, incomplete phone number, etc

Business Rules:

This measure includes, for the month, all updates that required manual intervention in the denominator. The numerator reflects those updates included in the denominator that were not reported by the CLEC <u>and</u> confirmed by SBC to have been updated in error.

Levels of Disaggregation:

• None

Calculation:

(# of manually handled updates without SBC Midwest caused errors. ÷ Total updates that required manual intervention) *100

Report Structure:

Reported for -

- CLEC
- All CLECs for facility-based providers
- SBC Midwest Affiliate

Measurement Type:

IL/IN/MI/WI OH
Tier 1 Remedied Low
Tier 2 None None

Benchmark:

• 97%

March 17, 2006 Page 185 of 216

SBC MIDWEST PERFORMANCE MEASUREMENT USER GUIDE

Version 2.5

Redlined Version 2.0d for 2005 6MR Agreed-To Changes Implemented
Thru February 2005

Thru February 2005

Poleted:

Formatted: Indent: Left: 228 pt, First line: 24 pt, Space After: 0 pt

Poleted:

Formatted: Indent: Left: 108 pt, Space After: 0 pt

113. Percentage of Electronic Updates that Flow Through the Update Process Without Manual Intervention

Definition:

Percentage of electronic updates from entry to distribution that progress through SBC Midwest ordering systems to ALPSS for Illinois, Michigan, Ohio and Wisconsin. Percentage of electronic updates from entry to distribution that progress through SBC Midwest ordering systems to DA for Indiana.

Exclusions:

- Updates rejected due to incorrect/invalid data received from the CLEC (e.g. missing zip code, incomplete phone number, etc.).
- CLEC caused errors
- Weekends and Holidays

Business Rules:

The number of updates, for facility-based providers, that flow through SBC Midwest's ordering systems and are passed to ALPSS or DA without manual intervention, divided by the total number of updates issued within the reporting period.

Levels of Disaggregation:

• None

Calculation:

(# of updates of that flow through to ALPSS or DA \div Total updates received in the month) * 100

Report Structure:

Reported for -

- CLEC
- All CLECs for facility-based providers
- SBC Midwest Affiliate.

Measurement Type:

Tier 1 - None

Tier 2 – None

Benchmark:

- IN, MI, OH, WI = 97%
- IL = Parity with SBC Midwest Retail.

March 17, 2006 Page 186 of 216

ale	

Version 2.5

Formatted: Indent: Left: 228 pt, First line: 24 pt, Space After: 0 pt

Deleted: 0d

Formatted: Font: 14 pt, Bold

Formatted: Indent: Left: 108 pt,

Space After: 0 pt

Redlined Version 2.0d for 2005 6MR Agreed-To Changes Implemented Thru February 2005

> Deleted: CLEC WI 4 Accuracy of Processing CLEC Corrections Based on Review of Directory Information (Issue L)¶

<#>Definition:¶

<#>Measures number of errors in final review and in printed directory that were not corrected after notice by CLEC of needed correction.¶

<#>Exclusions:¶

<#>Listings with incorrect information submitted by CLEC.¶

<#>Business Rules:¶

<#>Directory listings are submitted for a first review (first pre-BOC), and then after corrections are made, for a final review (second pre-BOC) prior to publication. The first pre-BOC will be provided 45 calendar days in advance of the directory close date. The second pre-BOC, if requested, will be provided 15 calendar days in advance of directory close. CLECs will be required to request the second pre-BOC 30 calendar days before the directory close date. In order for changes from the first pre-BOC to be entered on the second pre-BOC, CLECs must provide those changes not less than 4 business days before the delivery of the second pre-BOC. This is measured on a per-book basis. ¶

<#>Levels of Disaggregation:¶

<#>First Pre-BOC¶

<#>Second Pre-BOC¶
<#>Calculation:¶
<#>(# of listings without errors after correction requested ÷ Total updates submitted) *100¶

<#>Report Structure:¶

<#>Reported for - ¶
<#>CLEC¶

<#>All CLECs for facility-based providers, ¶
<#>SBC Midwest Affiliate.¶

[25]

<#>Measurement Type:¶

<#>If the benchmark is not met f

March 17, 2006 Page 187 of 216 SBC MIDWEST PERFORMANCE MEASUREMENT USER GUIDE

Version 2.5

Redlined Version 2.0d for 2005 6MR Agreed-To Changes Implemented
Thru February 2005

Thru February 2005

Deleted:

Formatted: Indent: Left: 228 pt,
First line: 24 pt, Space After: 0 pt
Deleted: 0d

Formatted: Font: 14 pt, Bold
Formatted: Indent: Left: 108 pt,
Space After: 0 pt

Coordinated Conversions

114. Percentage of Premature Disconnects (Coordinated Cutovers)

Definition:

Percentage of coordinated cutovers where SBC Midwest prematurely disconnects the customer 10 minutes or more prior to the CLEC call to start the CHC or scheduled time for an FDT conversion.

Exclusions:

• None

Business Rules:

A CHC premature disconnect occurs any time SBC Midwest disconnects the CLEC customer 10 or more minutes prior to the CLEC calling to initiate the CHC for CHC orders, or 10 minutes or more prior to the scheduled time for FDT orders. CHC and FDT orders, by definition, must consist of 1-24 lines, therefore this measure only includes orders with 1-24 lines.

Levels of Disaggregation:

- Coordinated Hot Cuts LNP with Loop
- Frame Due Time LNP with Loop

Calculation:

(# of prematurely disconnected CHC/FDT LNP with Loop orders \div total coordinated CHC/FDT LNP with Loop orders) * 100

Report Structure:

Reported for -

- CLEC
- All CLECs
- SBC Midwest Affiliate

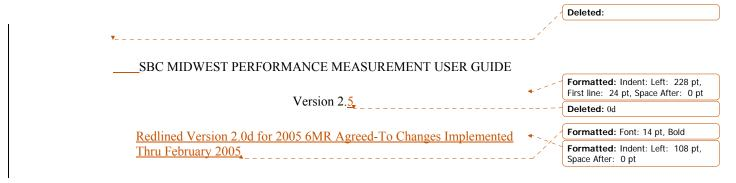
Measurement Type:

IL/IN/MIWI OH
Tier 1 Remedied High
Tier 2 Remedied High

Benchmark:

• 2% or less premature disconnects as defined in the Business Rule section above.

March 17, 2006 Page 188 of 216



114.1. CHC/FDT LNP with Loop Provisioning Interval

Definition:

The % of CHC/FDT LNP with Loop Lines completed by SBC Midwest within the established provisioning intervals.

Exclusions:

- CHC/FDT LNP with Loop with greater than 24 loops (including multiple LSRs totaling 25 or more lines to the same customer premise on the due date).
- CLEC caused delays (e.g., no dial tone from CLEC: CLEC translations) that do not allow SBC Midwest the opportunity to complete CHC/FDT LNP with Loop within the designated interval.
- IDLC (pair gain systems) identified on or before the due date.
- Any order in the FMOD process

Business Rules:

The start time is at the direction of the CLEC and based on a negotiated and scheduled time for coordinated hot cut orders (CHC). For CHC orders, the clock starts when the CLEC calls the SBC Midwest LOC to initiate the conversion, and ends when SBC Midwest called the CLEC to notify that the cutover has been completed. For FDT orders, the clock starts at the scheduled due time and ends when the SBC Midwest technician completes the crossconnect to the CLEC facilities. This measurement only includes Coordinated Hot Cuts and FDT orders with 1-24 loops. A conversion with 25 or more lines (including multiple orders totaling 25 or more lines to the same customer premise on the same due date) is considered a project and is negotiated with the CLEC at the time of conversion.

Levels of Disaggregation:

- CHC/LNP with loop
 - \circ < 10 lines
 - o 10-24 lines
- FDT/LNP with loop
 - o < 10 lines
 - o 10-24 lines

Calculation:

(Total CHC/FDT LNP with Loop Lines within the designated interval ÷ total CHC/FDT LNP with Loop lines) * 100.

Report Structure:

Reported by -

CLEC

March 17, 2006 Page 189 of 216

SBC MIDWEST PERFORMANCE MEASUREMENT USER GUIDE

Version 2.5

Version 2.5

Redlined Version 2.0d for 2005 6MR Agreed-To Changes Implemented
Thru February 2005

Thru February 2005

Deleted:

Formatted: Indent: Left: 228 pt, First line: 24 pt, Space After: 0 pt

Deleted: 0d

Formatted: Font: 14 pt, Bold

Formatted: Indent: Left: 108 pt, Space After: 0 pt

All CLECs

SBC Midwest Affiliate

Measurement Type:

IL/IN/MI/WI OH
Tier 1 Remedied Med
Tier 2 Remedied Med

Benchmark:

- CHC/FDT LNP with Loop for < 10 Lines 90% within one hour.
- CHC/FDT LNP with Loop for 10-24 Lines 90% within two hours.

March 17, 2006 Page 190 of 216

SBC MIDWEST PERFORMANCE MEASUREMENT USER GUIDE

Version 2.5

Redlined Version 2.0d for 2005 6MR Agreed-To Changes Implemented
Thru February 2005

Thru February 2005

Deleted:

Formatted: Indent: Left: 228 pt,
First line: 24 pt, Space After: 0 pt

Deleted: 0d

Formatted: Font: 14 pt, Bold

Formatted: Indent: Left: 108 pt,
Space After: 0 pt

115. Percentage of SBC Midwest Caused Delayed Coordinated Cutovers

Definition:

CHC Percentage of SBC Midwest caused late coordinated cutovers in excess of "X" (30, 60 and 120) minutes from the time the CLEC calls to initiate a CHC plus the allowed appropriate interval for the cut.

FDT Percentage of SBC Midwest caused late coordinated cutovers in excess of "X" (30, 60 and 120) minutes after the scheduled cut time.

Exclusions:

• Any order in the FMOD process

Business Rules:

A coordinated cutover is delayed if SBC Midwest's work is not complete within "X" (30, 60, and 120) minutes after the scheduled plus allowable work time for the cutover.

- For CHC orders any delay is calculated starting from the time the CLEC calls to initiate the CHC plus the appropriate time interval allowed for the cut to be completed in (1 hour for CHC orders with less than 10 lines, 2 hours for CHC orders with 10-24 lines) until the time of completion of the CHC work.
- For FDT Orders the delay is calculated starting from the scheduled time for the FDT cutover.

CHC and FDT orders, by definition, must consist of 1-24 lines, therefore this measure only includes orders with 1-24 lines

Levels of Disaggregation:

- CHC LNP with Loop
- FDT LNP with Loop

Calculation:

(# of SBC Midwest caused late coordinated CHC/FDT LNP with Loop orders in excess of "X" (30, 60 and 120) minutes ÷ total coordinated CHC/FDT LNP with Loop orders) * 100

Report Structure:

Reported for -

- CLEC
- All CLECs
- SBC Midwest Affiliate

Measurement Type:

IL/IN/MI/WI OH
Tier 1 Remedied Low
Tier 2 None None

March 17, 2006 Page 191 of 216

SBC MIDWEST PERFORMANCE MEASUREMENT USER GUIDE

Version 2.5

Redlined Version 2.0d for 2005 6MR Agreed-To Changes Implemented
Thru February 2005

Thru February 2005

Deleted:

Formatted: Indent: Left: 228 pt,
First line: 24 pt, Space After: 0 pt

Deleted: 0d

Formatted: Font: 14 pt, Bold

Formatted: Indent: Left: 108 pt,
Space After: 0 pt

Benchmark:

8% or less of SBC Midwest coordinated conversions delayed beyond (>) 30 minutes, 2% delayed beyond (>) 60 minutes, or 1% delayed beyond (>) 120 minutes. Remedies are paid on the worst performance of coordinated conversions measured at >30, >60, >120 Minutes.

March 17, 2006 Page 192 of 216

SBC MIDWEST PERFORMANCE MEASUREMENT USER GUIDE

Version 2.5

Redlined Version 2.0d for 2005 6MR Agreed-To Changes Implemented
Thru February 2005

Thru February 2005

Deleted:

Formatted: Indent: Left: 228 pt, First line: 24 pt, Space After: 0 pt

Deleted:

Formatted: Indent: Left: 108 pt, Space After: 0 pt

115.1 Percent Provisioning Trouble Reports (PTR)

Definition:

Measures the percent of CHC/FDT circuits for which the CLEC submits a trouble report on a completed order on the day of conversion.

Exclusions:

- Reports for which the trouble is attributable to the SBC Midwest network (unless SBC Midwest had knowledge of the trouble prior to the due date.
- IDLC (pair gain systems) identified on or before the due date
- Non-measured reports (CPE, Interexchange, and Information reports).

Business Rules:

The percent of CHC/FDT circuits for which the CLEC submits a trouble report on a completed order on the day of conversion, or before noon on the next LOC business day. CHC and FDT orders, by definition, must consist of 1-24 lines, therefore this measure only includes orders with 1-24 lines

Levels of Disaggregation:

- CHC
- FDT

Calculation:

(Count of CHC/FDT circuits for which the CLEC submits a trouble report on a completed order on the day of conversion or before noon on the next LOC business day after conversion ÷ total # of CHC/FDT circuits converted) * 100.

Report Structure:

Reported by -

- CLEC
- All CLECs
- SBC Midwest Affiliate

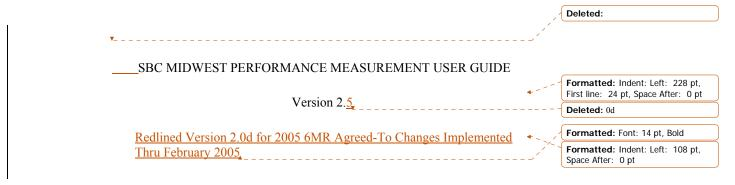
Measurement Type:

IL/IN/MI/WI OH
Tier 1 Remedied High
Tier 2 Remedied High

Benchmark:

2%

March 17, 2006 Page 193 of 216



115.2 Mean Time To Restore – Provisioning Trouble Report (PTR)

Definition:

Average duration of the outage from the receipt of the PTR to the time it is cleared.

Exclusions:

- Non-measured reports (CPE, Interexchange, and Information reports).
- No access to the end user's location.

Business Rules:

The start time is when the report is received. The stop time is when the report is cleared. CHC and FDT orders, by definition, must consist of 1-24 lines, therefore this measure only includes orders with 1-24 lines

Levels of Disaggregation:

- CHC
- FDT

Calculation:

 Σ [(Date and time PTR is closed with the customer) - (date and time PTR is received)] \div total PTRs.

Report Structure:

Reported by -

- CLEC
- All CLECs
- SBC Midwest Affiliate

Measurement Type:

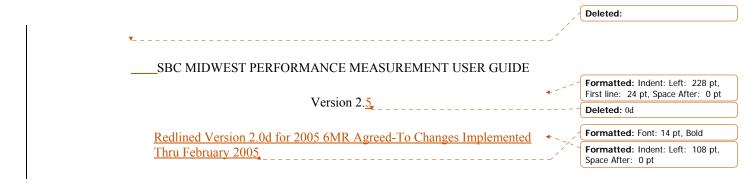
Tier 1 – None

Tier 2 - None

Benchmark:

• Diagnostic

March 17, 2006 Page 194 of 216



<u>NXX</u>

117. Percent NXXs Loaded and Tested Prior to the LERG Effective Date

Definition:

The percent of NXXs loaded and tested prior to the LERG effective date.

Exclusions:

None

Business Rules:

Data for the initial NXX(s) in a local calling area will be based on the LERG effective date or completion of the initial interconnection trunk group(s), whichever is longer. Data for additional NXXs in the local calling area will be based on the LERG effective date.

Levels of Disaggregation:

• None

Calculation:

(# of NXXs loaded and tested by LERG effective date \div total NXXs loaded and tested) * 100

Report Structure:

Reported for -

- CLEC
- All CLECs
- SBC Midwest
- SBC Midwest Affiliate

Measurement Type:

IL/IN/MI/WI OH
Tier 1 Remedied High
Tier 2 Remedied High
Subject to a per measure limit

Benchmark:

• Parity with SBC Midwest Retail

March 17, 2006 Page 195 of 216

Deleted: SBC MIDWEST PERFORMANCE MEASUREMENT USER GUIDE Formatted: Indent: Left: 228 pt, First line: 24 pt, Space After: 0 pt Version 2.5 Deleted: 0d Formatted: Font: 14 pt, Bold Redlined Version 2.0d for 2005 6MR Agreed-To Changes Implemented Formatted: Indent: Left: 108 pt, Space After: 0 pt Thru February 2005 Deleted: 118. Average Delay Days for NXX Loading and Testing¶ <#>¶ <#>Definition:¶
<#>Average calendar days from due date to completion date on company missed NXX orders.¶ **XXX of the content of the co calling area will be based on the LERG effective date or completion of the initial interconnection trunk group(s), whichever is longer. Data for additional NXXs in the local calling area will be based on the LERG effective date. <#>Levels of Disaggregation:¶ <#>None ¶
<#>Calculation:¶ <#>∑(Completion Date – LERG effective date) - Total SBC Midwest caused late orders¶ <#>Report Structure:¶
<#>Reported for - ¶
<#>CLEC¶
<#>All CLECs¶

<#>All CLECS¶

<#>SBC Midwest¶

<#>SBC Midwest Affiliate¶

<#>Measurement Type:¶

<#>IL/IN/MI/WI

<#>Benchmark:¶
Parity with SBC Midwest Retail.

<#>Tier 1 Remedied
<#>Tier 2 None .

None¶

OH¶

Low¶

March 17, 2006 Page 196 of 216

SBC MIDWEST PERFORMANCE MEASUREMENT USER GUIDE

Version 2.5

Redlined Version 2.0d for 2005 6MR Agreed-To Changes Implemented
Thru February 2005

Thru February 2005

Deleted:

Formatted: Indent: Left: 228 pt,
First line: 24 pt, Space After: 0 pt

Deleted: 0d

Formatted: Font: 14 pt, Bold

Formatted: Indent: Left: 108 pt,
Space After: 0 pt

119. Mean Time to Repair

Definition:

Average duration of NXX trouble reports from the receipt of the customer trouble report to the time that the trouble report is cleared.

Exclusions:

• None

Business Rules:

The start time is when the report is received. The stop time is when the trouble report is cleared. SBC Midwest will contact the CLEC to close the trouble.

Levels of Disaggregation:

• None

Calculation:

[Σ (Date and time trouble report is cleared with the customer – Date and time trouble report is received) \div (Total NXX trouble reports)]

Report Structure:

Reported for -

- CLEC
- All CLECs
- SBC Midwest
- SBC Midwest Affiliate

Measurement Type:

IL/IN/MI/WI OH
Tier 1 Remedied High
Tier 2 Remedied High

Benchmark:

• Parity with SBC Midwest Retail.

March 17, 2006 Page 197 of 216

SBC MIDWEST PERFORMANCE MEASUREMENT USER GUIDE

Version 2.5

Redlined Version 2.0d for 2005 6MR Agreed-To Changes Implemented
Thru February 2005

Thru February 2005

Deleted:

Formatted: Indent: Left: 228 pt, First line: 24 pt, Space After: 0 pt

Deleted: 0d

Formatted: Formatted: Formatted: Formatted: Indent: Left: 108 pt, Space After: 0 pt

Bona Fide Request Process (BFRs)

120. Percentage of Requests Processed Within 30 Business Days

Definition:

Percentage of Bona Fide Requests processed within 30 business days.

Exclusions:

• Weekends and Holidays.

Business Rules:

The clock starts when SBC Midwest receives the application. The clock stops when SBC Midwest completes application processing.

Levels of Disaggregation:

• None

Calculation:

(# of number of requests processed within 30 days ÷ total requests) * 100

Report Structure:

Reported for -

- CLEC
- All CLECs
- SBC Midwest Affiliate

Measurement Type:

Tier 1 - None

Tier 2 – None

Benchmark:

- 90% within 30 business days = IN, MI, OH, WI.
- IL = Parity with SBC Midwest Affiliate.

March 17, 2006 Page 198 of 216

leted:

Version 2.5

Formatted: Indent: Left: 228 pt, First line: 24 pt, Space After: 0 pt

Deleted: 0d

Formatted: Font: 14 pt, Bold

Formatted: Indent: Left: 108 pt,

Space After: 0 pt

Redlined Version 2.0d for 2005 6MR Agreed-To Changes Implemented Thru February 2005

> Deleted: 121. Percentage of Quotes Provided for Authorized BFRs Within 90 Calendar Days or the CLEC's ICAspecified interval (whichever is less)¶ <#>¶

<#>Definition:¶

(#>Pertention: ¶
(#>Percentage of quotes provided in response to authorized Bona Fide
Requests (authorized preliminary analysis from CLEC) within 90 calendar days or the CLEC's ICA-specified interval. ¶

<#>Exclusions:¶
<#>Weekends and Holidays.¶

<#>Business Rules:¶
<#>The clock starts when SBC Midwest
receives the authorization. The clock stops when SBC Midwest responds back to the authorization request with a quote.

<#>Levels of Disaggregation:¶

<#>None¶

<#>Calculation:¶

<#>(# of requests processed within 90) <#/><# of requests processed within 90
calendar days + total # of requests) * 100¶
<#>Report Structure:¶
<#>Reported for - ¶
<#>CLEC¶

<#>All CLECs¶ <#>SBC Midwest Affiliate¶

<#>Measurement Type:¶
<#>IL/IN/MI/WI

OH¶ Tier 1 Remedied

High¶

<#>Tier 2 Remedied

High¶

<#>Subject to a per measure limit¶

***>Surject to a per ineasure minit |

***>Benchmark: ¶

***=90% within 90 calendar days or the CLEC's ICA-specified interval whichever is less = IN, MI, OH, WI. ¶

IL = Parity with SBC Midwest Affiliate

March 17, 2006 Page 199 of 216 SBC MIDWEST PERFORMANCE MEASUREMENT USER GUIDE

Version 2.5

Redlined Version 2.0d for 2005 6MR Agreed-To Changes Implemented
Thru February 2005

Thru February 2005

Deleted:

Formatted: Indent: Left: 228 pt, First line: 24 pt, Space After: 0 pt

Deleted:

Formatted: Indent: Left: 108 pt, Space After: 0 pt

Change Management

124. Timely Resolution of Significant Software Failures Related with Releases

Definition:

Measures timely resolution of software errors after a Release that is having a significant impact on CLEC business activity.

Exclusions:

• Error where a workaround transparent to the CLEC is available (workaround in this sense does not include manual faxing to the LSC or any other action required by the CLEC) that is different from what would be required if the software had not failed.

Business Rules:

Software errors identified in production within two weeks of the release with no work-arounds that have a disabling affect on CLECs ability to conduct business. Significant or disabling effect on the CLEC is defined as an inability to pass to SBC Midwest, or receive back from SBC Midwest, order activity on more than 10% of the CLEC LSRs relative to normal work volumes. This impact will be viewed on a per CLEC basis, upon notification by the CLEC to the OSS Help Desk that they are impacted. Problem resolution time will start being measured from the time the problem is reported to the help desk to the time the software fix is implemented or a workaround that does not require the CLEC to do anything different from what would be required if the software had not failed is in place. For Tier 1 damages, the CLEC is responsible for reporting the problem to the OSS Help Desk in order for this measure to apply to the individual CLECs and will be paid to those identified with an impact of 10% or more as outlined above.

Levels of Disaggregation:

None

Calculation:

(# Significant Software Failures resolved within 48 hours ÷ Total Significant Software Failures)*100

Report Structure:

 Reported by CLEC on a SBC Midwest Regional basis (non-state specific). (Company level reporting,)

Measurement Type:

IL/IN/MI/WI OH

March 17, 2006 Page 200 of 216

SBC MIDWEST PERFORMANCE MEASUREMENT USER GUIDE

Version 2.5

Redlined Version 2.0d for 2005 6MR Agreed-To Changes Implemented
Thru February 2005

Thru February 2005

Deleted:

Formatted: Indent: Left: 228 pt,
First line: 24 pt, Space After: 0 pt

Deleted: 0d

Formatted: Font: 14 pt, Bold

Formatted: Indent: Left: 108 pt,
Space After: 0 pt

Tier 1RemediedHighTier 2RemediedHigh

Benchmark:

• 95% completed within 48 hours or 2 days.

March 17, 2006 Page 201 of 216

124.1 Test Environment Availability

Definition:

Extent that the Joint Test Environment is actually available to CLECs.

Exclusions:

• None

Business Rules:

The total "Scheduled system available hours" is the cumulative number of hours during the reporting period that SBC Midwest has committed to provide CLECs access to the Joint Test Environment. "Hours functionality is available during the scheduled available hours" is the actual number of hours, during scheduled system available hours, during which the Joint Test Environment is actually available for testing purposes. The actual time available is divided by the scheduled time available and the result multiplied by 100 to produce the "Percent system availability" measure.

Scheduled system available hours is Monday through Friday, 8:00AM to 5:00PM CT (except as noticed to the industry via Accessible Letter). "Hours functionality is available during the scheduled available hours" is calculated from the date/time a CLEC reports its inability to access the Joint Test Environment to the date/time the reporting CLEC is able to access the Joint Test Environment, based on records maintained by SBC Midwest's Joint Test Environment Availability Team.

Only situations where the inability of the CLEC to access the Joint Test Environment is confirmed to be due to a problem within the control of SBC Midwest are to be included in this measure. Situations where a CLEC cannot access the Joint Test Environment due to problems outside the control of SBC Midwest (e.g. internal CLEC network connectivity or performance issues) will not be included in this PM

Levels of Disaggregation:

- Pre-Order
- Order

Calculation:

[(Hours functionality is available during the scheduled available hours) \div Scheduled system available hours] * 100

Report Structure:

• Reported on an aggregate CLEC basis and a SBC Midwest-region basis (non-state specific). (Company level reporting.)

Measurement Type:

March 17, 2006 Page 202 of 216

SBC MIDWEST PERFORMANCE MEASUREMENT USER GUIDE

Version 2.5

Redlined Version 2.0d for 2005 6MR Agreed-To Changes Implemented
Thru February 2005

Thru February 2005

Deleted:

Formatted: Indent: Left: 228 pt,
First line: 24 pt, Space After: 0 pt

Deleted: 0d

Formatted: Font: 14 pt, Bold

Formatted: Indent: Left: 108 pt,
Space After: 0 pt

• None

Benchmark:

• Diagnostic

March 17, 2006 Page 203 of 216

MI 15 Change Management

Definition:

Change management measures timeliness of change notifications for final requirements to implementation as defined and agreed upon in the SBC Competitive Local Exchange Carrier (CLEC) 13-State Interface Change Management Process ("CMP"). Interfaces to which this measure applies also will be defined in the CMP.

Exclusions:

- Clarification Notes.
- Any Approved Exceptions.
- Emergency Situations
- · Regulatory Mandated Changes

Business Rules:

Calendar Days is to be used in the calculation of this measure. Notification is received when the Final Release Requirements are noticed to CLECs via an Accessible Letter. Calculation is based on the number of Notifications made within the reporting period (the denominator), with the numerator being the number of those Notifications issued "X" days or more in advance of the announced implementation date.

Levels of Disaggregation:

- Changes to Existing Interfaces
 - o Gateway
 - o GUI
- Introductions of New Interfaces
 - o Gateway
 - GUI
- Retirements of Existing Interfaces -- Wholesale Interfaces
 - o Gateway
 - o GUI

Calculation:

(Number of Notifications issued on time) \div (Number of Notifications in the reporting period) * 100

Report Structure:

 Reported on an SBC Midwest regional basis (non-state specific). Company level reporting.

Measurement Type:

IL/IN/MI/WI OH

March 17, 2006 Page 204 of 216

SBC MIDWEST PERFORMANCE MEASUREMENT USER GUIDE

Version 2.5

Redlined Version 2.0d for 2005 6MR Agreed-To Changes Implemented
Thru February 2005

Thru February 2005

Deleted:

Formatted: Indent: Left: 228 pt,
First line: 24 pt, Space After: 0 pt

Deleted: 0d

Formatted: Font: 14 pt, Bold

Formatted: Indent: Left: 108 pt,
Space After: 0 pt

Tier 1 None None Tier 2 Remedied Low

Remedies apply to only Gateway Changes and Introductions disaggregations.

Benchmark:

95% or greater notices should be on time as defined by the advance notification intervals for Final Requirements for each disaggregation as defined in the SBC Competitive Local Exchange Carrier (CLEC) 13-State Interface Change Management Process ("CMP") found at https://clec.sbc.com/clec/. Click on Gold bar "Change Management Process". Click on "SBC All Regions" then scroll down to "SBC Competitive Local Exchange Carrier (CLEC) 13-State Interface Change Management Process".

Formatted: Indent: Left: -2.7 pt

Formatted: Bullets and Numbering

March 17, 2006 Page 205 of 216

Deleted:

SBC MIDWEST PERFORMANCE MEASUREMENT USER GUIDE

Version 2.5

Redlined Version 2.0d for 2005 6MR Agreed-To Changes Implemented Thru February 2005,

Formatted: Indent: Left: 228 pt, First line: 24 pt, Space After: 0 pt

Deleted: 0d

Formatted: Font: 14 pt, Bold

Formatted: Indent: Left: 108 pt,

Space After: 0 pt

Deleted: Attachment One¶

Advanced and Nascent Services¶ ¶ In order to ensure parity and benchmark

performance where CLECs order low volumes of advanced and nascent services, SBC Midwest will make increased voluntary payments to the State Treasury's in the SBC Midwest region on those measurements listed under "Qualifying Measurements" below. Such increased voluntary payments will only apply when there are more than 10 and less than 100 observations for a Qualifying Measurement on average statewide for a three-month period with respect to the following order categories:¶ The following are the qualifying submeasures (if within a qualifying measurement):¶ INCASULCING IN. IN. UNE loop and port combinations; Resold ISDN; ISDN UNE loop and port combinations; BRI loop with test access; and State of the loop and port combinations. DSL loops.¶ Qualifying Measurements:¶ Provisioning Measurements: PMs 28, 44, 56 – Percent Installs Completed Within Customer Requested Due Date¶ PMs 35, 46, 59 - Installation Trouble Reports Within "X" Days¶ PM 1.1 – Average Response Time for Loop Qualification Information¶ Maintenance Measurements:¶
PMs 38, 66 – % Missed Repair

only if SBC Midwest fails to pro ... [26]

Formatted: Indent: Left: 18 pt

The increased voluntary payments referenced in section 1.0 will be made

PMs 41, 53, 69 – % Repeat Reports¶
PMs 39, 52, 67 – Mean Time to Restore¶
PMs 37.1, 54.1, 65.1 – Trouble Report

Commitments

Rate¶

March 17, 2006 Page 206 of 216

Deleted:

SBC MIDWEST PERFORMANCE MEASUREMENT USER GUIDE

Version 2.5

Redlined Version 2.0d for 2005 6MR Agreed-To Changes Implemented

Thru February 2005

Formatted: Indent: Left: 228 pt, First line: 24 pt, Space After: 0 pt

Deleted: 0d

Formatted: Font: 14 pt, Bold

Formatted: Indent: Left: 108 pt,

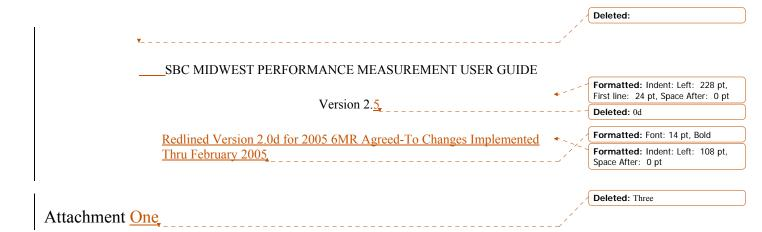
Space After: 0 pt

Deleted: Attachment Two ¶ Performance Measures with Remedy Limits ¶ Measurements That Are Subject to Per Occurrence Damages or Assessment With a Cap¶ Percent Response Received Within "X" Seconds - OSS Interfaces (PM 2)¶ Percent Firm Order Confirmations (FOCs) Received Within "X" Hours/Days (PM 5)¶ Percent Mechanized Completions Returned Within One Day of Work Completion (PM 7.1)¶ Percent Rejects Returned Within "X" Hours (PM 10)¶ Mechanized Provisioning Accuracy (PM 12)¶ Order Process Percent Flow Through (PM 13)¶
Percent of Accurate and Complete Formatted Mechanized Bills Via EDI or BDT (PM 15).¶ Percent of Usage Records Transmitted Correctly (PM 16)¶ Billing Timeliness (Wholesale Bill) (PM Percent Trunk Blockage (Call Blockage) (PM 70)¶ Measurements That Are Subject To

Per Measure Damages or Assessments¶
¶
OSS Interface Availability (PM 4)¶
Local Service Center (LSC) Grade Of
Service (GOS) (PM 22)¶

Local Operations Center (LOC) Grade of Service (GOS) (PM 25)¶
Common Transport Trunk Blockage (PM 71)¶
Percent NXXs Loaded and Tested Prior to the LERG Effective Date (PM 117)¶
Percentage of Quotes Provided for Authorized BFRs Within 90 Cal(... [27]

March 17, 2006 Page 207 of 216



Performance Measures Subject to Tier 1 and Tier 2 Damages/Assessments Identified as High, Medium, and Low

Note: This table identifies the Performance Measures that are subject to damages/assessments in the 5 SBC Midwest States. The table also identifies the specific Measurement Type for Ohio. For the State of Michigan, Performance Measures shown below as Subject to Tier 1 and Tier 2 Damages/Assessments are at the Medium level., and these Performance Measures are Remedied in the other State Plans.

	Subject to Tier-1 Damages			Su	bject to T ssessme	ier-2	
	Low	Med	High	Low	Med	High	_
Pre-Ordering/Ordering							
1.1 Average Response Time For Manual Loop Make-Up Information	✓	-	-	-	Χ	-	
1.3 Accuracy of Actual Loop Makeup Information provided for DSL Orders	✓	-	-	-	Χ	-	
Percent Responses Received Within "X" Seconds-OSS Interfaces	✓	-	-	-	Χ	-	
4. OSS Interface Availability	-	-	-	-	-	Χ	
5. % Firm Order Confirmations (FOCs) Returned Within "X" Hours/Days	✓	-	-	-	Χ	-	
7.1 Percent Mechanized Completions Returned Within 1 Day Of Work Completion	✓	_	_	-	_	_	
9. Percent Rejects	-	-	-	-	-	-	
10. Percent Mechanized Rejects Returned Within "X:" Hours	-	√-	-	-	-	-	
12. Mechanized Provisioning Accuracy	✓	-	-	Χ	-	_	
13. Order Process Percent Flow Through	✓	-	-	-	-	Χ	····•
13.1 Total Order Process Flow Through	-	-	-	_	_	_	***
MI-2 Percentage of Orders Given Jeopardy Notices within 24 Hours of the Due Date	√-	-	_	-	-	_	

Measurement Groups

Measurement Groups

March 17, 2006 Page 208 of 216

	, }	Deleted:
¥	//	
SBC MIDWEST PERFORMANCE MEASUREMENT USER GUIDE		
W : 0.5	*	Formatted: Indent: Left: 228 pt, First line: 24 pt, Space After: 0 pt
Version 2. <u>5</u>		Deleted: 0d
Redlined Version 2.0d for 2005 6MR Agreed-To Changes Implemented	* . /	Formatted: Font: 14 pt, Bold
Thru February 2005		Formatted: Indent: Left: 108 pt,

	Measurement Groups Subject to Tier-1 Damages			Measurement Groups Subject to Tier-2 Assessments				
	Low	Med	High	Low	Med	High		
MI-11 Average Interface Outage Notification	_	_	_	_	_	_		
MI-13 Percent Mechanized Line Loss Notifications returned within 1 Day of Work Completion	V			Χ	-	-		
C WI-1 Average Delay In Original FOC Due Date Due to FMOD Delay Notice	-	_	-	-	-	-		
C WI-6 Percent Form A Received Within the Interval Ordered by the Commission (FMOD)	-	_	✓	-	-	Χ	Deleted:	
C WI-7 Percent Forms B, C, D, and E Received Within 72 Hours of Form A (FMOD)	-	_	✓	-	-	Χ	'\	
C WI-8 Percent FOC with New Due Date Returned Within 24 Hours of Form B (FMOD)	✓	_	-	-	✓	-	Deleted: ¶	
C WI-9_Percent Form C Quote Returned Within the Interval Ordered by the Commission (FMOD)	-	-	✓	-	-	Χ		
illing								
15. Percent of Accurate And Complete Formatted Mechanized Bills	✓	_	-	-	-	Χ		
16. Percent Of Billing Records Transmitted Correctly	✓	-	-	-	-	-		
17. Billing Completeness	-	-	-	-	-	-		
17.1 Post to Bill Notification Timeliness	✓	-	-	-	Χ	-		
18. Billing Timeliness (Wholesale Bill)	✓	-	-	_	-	Χ		
19. Daily Usage Feed Timeliness	-	-	-	-	-	-		
126. Bill Accuracy	-	-	-	-	-	_		
CLEC BLG-3 Percent of Billing Claim Resolution Notifications Sent within 30 Business Days (remedies paid beginning six months after implementation)	▼	-	- -	-	-	-		
iscellaneous Administrative								
21.1 Average Time Placed on Hold at LSC	-	-	-	-	-	-		
						.		

March 17, 2006 Page 209 of 216

leted:	

Version 2.5

Redlined Version 2.0d for 2005 6MR Agreed-To Changes Implemented

Thru February 2005

Formatted: Indent: Left: 228 pt, First line: 24 pt, Space After: 0 pt

Deleted: 0d

Formatted: Font: 14 pt, Bold

Formatted: Indent: Left: 108 pt, Space After: 0 pt

	Measurement Groups Subject to Tier-1 Damages		Measurement Groups Subject to Tier-2 Assessments				
	Low	Med	High	Low	Med	High	_
22. LSC Grade Of Service (GOS)	_	-	_	-	_	Χ	***
22.1. Mechanized Customer Production Support Center Grade of Service	<u>-</u>	-	-	-	_	-	·
24.1 Average Time Placed on Hold at LOC	-	-	-	-	-	-	**G
25. LOC Grade Of Service (GOS)	-	-	-	-	-	Χ	
rovisioning – Resale POTS and UNE-P			3				
29. Percent SBC Midwest Caused Missed Due Dates	<u>-</u>	<u>-</u>	<u> ✓</u>	=	<u>=</u>	X	Deleted: -
30. Percent SBC Midwest Missed Due Dates Due To Lack Of Facilities	_	-	✓	-	-	Χ	Deleted: -
35. Percent Trouble Reports Within 30 Days (I-30) Of Installation	-	-	✓	-	-	Х	Deleted: -
aintenance – Resale POTS and UNE-P							Deleted: -
37.1 Trouble Report Rate Net of Installation and Repeat Reports	-	-	✓	-	-	X	Deleted: -
38. Percent Missed Repair Commitments	-	-	✓	-	-	Χ	
39. Receipt To Clear Duration	-	-	✓	-	-	Χ	
40. Percent Out Of Service (OOS) < 24 Hours	-	✓	_	-	-	-	
41. Percent Repeat Reports	-	-	✓	-	-	Χ	
C WI-5 Percentage of Protectors Not Moved After Technician Visit	-	-	✓	-	-	Χ	ф иниция
rovisioning – Resale Specials							
43. Average Installation Interval	-	-	-	-	-	-	
44. Percent Installations Completed Within Customer Requested Due Date	_	-	✓	-	-	Χ	
45. Percent SBC Midwest Caused Missed Due Dates	_	-	_	-	_	-	
46. Percent Trouble Reports Within 30 Days (I-30) Of Installation	-	-	✓	-	-	Х	
47. Percent SBC Midwest Missed Due Dates Due To Lack Of Facilities	-	-	✓	-	-	Χ	

March 17, 2006 Page 210 of 216

leted:

Version 2.5

Redlined Version 2.0d for 2005 6MR Agreed-To Changes Implemented

Formatted: Indent: Left: 228 pt, First line: 24 pt, Space After: 0 pt

Deleted: 0d

Formatted: Font: 14 pt, Bold

Formatted: Indent: Left: 108 pt, Space After: 0 pt

		urement to Tier-1	Groups Damages	Measurement Groups Subject to Tier-2 Assessments		
	Low	Med	High	Low	Med	High
49. Average Delay Days For SBC Midwest Missed Due Dates 50. Percent SBC Midwest Caused Missed Due	- -	-	-	-	-	-
Dates > 30 days		-√	-	-	-	-
Maintenance – Resale Specials						
52. Mean Time To Restore	-	-	✓	-	-	Χ
53. Percent Repeat Reports	-	-	✓	-	-	Х
54.1 Trouble Report Rate Net of Installation and Repeat Reports	_	-	✓	-	-	
Provisioning – UNE						
55. Average Installation Interval	_	_	-	-	-	_
55.2 Average Installation Interval - LNP w/ Loop	_	_	_	-	-	_
56. Percent Installations Completed Within Customer Requested Due Date	_	-	✓	-	-	Χ
56.1. Percent Installations Completed Within the Customer Requested Due Date for Loop with LNP	_	-	✓	-	-	Χ
58. Percent SBC Midwest Caused Missed Due Dates	-	-	-	-	-	-
59. Percent Trouble Within 30 Days (I-30) Of Installation	_	_	✓	-	-	Χ
60. Percent SBC Midwest Missed Due Dates Due To Lack Of Facilities	_	_	✓	-	-	Χ
62. Average Delay Days For SBC Midwest Missed Due Dates	-	-	-	-	-	-
63. Percent SBC Midwest Caused Missed Due Dates > 30 days		√-	-	-	-	-
WI-1 Percent No-Access for UNE Loops - Provisioning	-	-	_	-	-	_
WI-9 Percent Facility Modification_Orders	-	-	-	-	-	_
C WI-11 Percentage of Due Dates Met (FMOD)	-	-	-	-	-	-
IN-1 Percent Loop Acceptance Testing (LAT)	✓	-	-	-	-	-
			**************************************		• • • • • • • • • • • • • • • • • • • •	•

Thru February 2005

March 17, 2006 Page 211 of 216

leted:

Version 2.<u>5</u>_____

Redlined Version 2.0d for 2005 6MR Agreed-To Changes Implemented

Thru February 2005

Formatted: Indent: Left: 228 pt, First line: 24 pt, Space After: 0 pt

Deleted: 0d

Formatted: Font: 14 pt, Bold

Formatted: Indent: Left: 108 pt, Space After: 0 pt

							·
	Measurement Groups Subject to Tier-1 Damages		Measurement Groups Subject to Tier-2 Assessments				
	Low	Med	High	Low	Med	High	
Completed on or prior to the Completion Date							
laintenance – UNE	<u>.</u>	Ī	.==			ā	
65.1 Trouble Report Rate Net of Installation and Repeat Reports	-	_	✓	-	_	Χ	
66. Percent Missed Repair Commitments	-	-	✓	-	-	Χ	
67. Mean Time To Restore	-	-	✓	-	-	Χ	
68. Percent Out Of Service (OOS) < 24 Hours	-	✓	-	-	-	-	
69. Percent Repeat Reports	-	-	✓	-	-	Χ	
WI-2 Percent of Trouble Reports with No Access for UNE Loops - Maintenance	-	-	_	-	-	_	
nterconnection Trunks						***************************************	
70. Percent Trunk Blockage (Call Blockage)	-	-	✓	-	-	Χ	
70.1 Trunk Blockage Exclusions	_	_	-	_	_	-	
71. Common Transport Trunk Blockage	-	-	-	_	-	Χ	
73. Percent Installations Completed Within Customer Requested Due Date	-	-	✓	-	-	Χ	a = 1
75. Percent SBC Midwest Caused Missed Due Dates greater than 30 days		-√	-	-	-	- 1	
76. Average Trunk Restoration Interval	✓	-	-	-	-	-	
78. Average Interconnection Trunk Installation Interval	_	-	-	-	-	-	\ \ \
ocal Number Portability (LNP)							
91. Percent LNP Only Orders within the Customer Requested Due Date	_	-	✓	-	-	Χ	
96. Percent Premature Disconnects for LNP Orders	✓	-	_	-	-	_	
97. Percent of Time SBC Midwest applies the 10-digit Trigger Prior to the LNP Order Due date.	- -	-	✓	-	-	Χ	
98. Percent LNP Trouble Reports within 30	-	-	✓	-	-	Χ	

March 17, 2006 Page 212 of 216

days of Installation

-	eted:
Del	eteu.

Version 2.<u>5</u>

Redlined Version 2.0d for 2005 6MR Agreed-To Changes Implemented

Thru February 2005

Formatted: Indent: Left: 228 pt, First line: 24 pt, Space After: 0 pt

Deleted: 0d

Formatted: Font: 14 pt, Bold

Formatted: Indent: Left: 108 pt, Space After: 0 pt

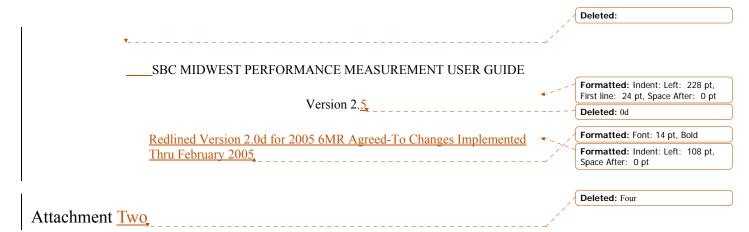
		Measurement Groups Subject to Tier-1 Damages		Measurement Groups Subject to Tier-2 Assessments			
	Low	Med	High	Low	Med	High]
99. Average Delay Days for SBC Midwest Missed Due Dates.(For Stand-Alone LNP Orders)	-	-	- I	-	-	-	parameter and the second
101. Percent Out of Service < 60 Minutes	-	✓	-	-	Χ	-	•
1	<u></u>					<u> </u>	vē.
102. Average Time To Clear Errors (Facility Based Providers)	✓	-	-	-	_	-	
104. Average Time Required to Update 911 Database (Facility Based Providers)	✓	_	_	-	-	_	المسلكولين الم
oles, Conduit, and Rights of Way							
105. Percentage of requests processed within 35 days	✓	-	-	-	-	-	
ollocation							111
07. Percentage Missed Collocation Due Dates	-	-	✓	-	-	Χ	
109. Percent of requests processed within the ariffed timelines	✓	-	-	-	-	-	
rectory Assistance Database							
110. Percentage of updates completed into the DA Database within 72 Hours for Facility Based CLECs	✓	-	-	-	-	-	
112. Percentage DA Database Accuracy For Manual Updates for Facility Based CLECs	✓	-	-	-	-	-	
113. Percentage of Electronic Updates that Flow Through the update process without Manual intervention	-	-	-	-	-	-	
oordinated Conversions							
114. Percent Pre-mature Disconnects (Coordinated Cutovers)	-	-	✓	-	-	Χ	
114.1 CHC/FDT LNP w/Loop Provisioning Interval	_	✓	-	-	Χ	-	
115. Percentage of SBC Midwest caused delayed Coordinated Cutovers	✓	-	-	-	-	-	

March 17, 2006 Page 213 of 216

	/	Deleted:
v	/	
SBC MIDWEST PERFORMANCE MEASUREMENT USER GUIDE		
Version 2. <u>5</u>	*	Formatted: Indent: Left: 228 pt, First line: 24 pt, Space After: 0 pt
		Deleted: 0d
Redlined Version 2.0d for 2005 6MR Agreed-To Changes Implemented	*	Formatted: Font: 14 pt, Bold
Thru February 2005	/` \	Formatted: Indent: Left: 108 pt, Space After: 0 pt

	Measurement Groups Subject to Tier-1 Damages			Measurement Groups Subject to Tier-2 Assessments				
	Low	Med	High	Low	Med	High		
115.1 Percent Provisioning Trouble Reports	-	_	✓	_	_	Χ		
115.2 Percent Mean Time to Restore - Provisioning Trouble Reports (PTR)	-	-	-	-	-	-		
NXX								
117. Percent NXXs loaded and tested prior to the LERG effective date	-	-	✓	-	-	Χ		-
119. Mean Time to Repair	-	_	✓	-	-	Χ	II.	
Bona Fide Request Process (BFRs)						ā	111	Deleted: Percentage of requests
120. Percentage of Requests Processed Within 30 Business Days	-	-	-	-	-	_	11/	processed within 90 Calendar Days or the CLEC's ICA-specified interval (whichever is less)
Change Management							111	Formatted: Font color: Auto
124. Timely Resolution of Significant Software Failures Related With Releases	-	_	✓	-	_	Χ	" ' '	
124.1 Test Environment Availability	-	-	-	-	-	_	,	[4
MI-15 Change Management	-	-	_	Χ	_	_	"	

March 17, 2006 Page 214 of 216



Percentage of Missed Collocation Due Dates Damages and Assessments Methodology

The following methodology will apply in calculating Tier 1 liquidated damages and Tier 2 assessments for the percentage of missed collocation due dates measurement.

Tier 1:

- 1. The benchmark will be 95% of Collocations completed within the due date. For example, if a CLEC has 30 collocations complete in the study month, SBC Midwest can miss one due date and still be in compliance. In this case no damages would apply. If, two due dates out of 30 were missed, SBC Midwest would be out of compliance. In this case, damages would be payable on the number of collocations required to be back within the 95% benchmark.
- Damages are calculated based on the percentage of days that SBC Midwest misses the due
 date using the per occurrence values in the business rules, multiplied by the number of
 days from completion to due date.
- 3. In order to determine which collocations to use in the damage calculation, the missed collocation due dates will be ranked based on the number of days missed from highest to lowest. SBC Midwest will pay damages on the highest number of days missed until the number of collocations missed is within the benchmark. For example, if there were three misses which had missed days of 20, 15 and three, SBC Midwest would pay damages on 35 (20+15) missed days. In this example, SBC Midwest would pay 35*(95%-90%)*150 = \$262.50
- 4. Should a remedy plan in effect call for the use of the K-table, the collocation measurement will be used in the determination of the "K" number of allowances (based on the number of collocations). In addition, it may also be excluded as defined in the business rules in the order of progression also contained there. The number of underlying data points used for the purposes of determining the order of exclusion will be the same total days late for collocation projects calculated above (35 in the previous example). Should a remedy plan not include the K-table component, this paragraph #4is not applicable.
- All collocation completions in a month will be considered for the calculation of liquidated damages.
- 6. The critical Z-value will not be subtracted from the benchmark to determine compliance.

March 17, 2006 Page 215 of 216

SBC MIDWEST PERFORMANCE MEASUREMENT USER GUIDE

Version 2.5

Redlined Version 2.0d for 2005 6MR Agreed-To Changes Implemented
Thru February 2005

Thru February 2005

Deleted:

Formatted: Indent: Left: 228 pt, First line: 24 pt, Space After: 0 pt

Deleted: 0d

Formatted: Font: 14 pt, Bold

Formatted: Indent: Left: 108 pt, Space After: 0 pt

Tier 2:

- 1. Assessments will be applicable when the measurement has been out of compliance for three consecutive months for the aggregate of all CLEC collocations.
- 2. Compliance will be defined as described in the Tier 1 damages above.
- 3. If assessments are applicable, the rolling three month average for days missed will be used to calculate the total assessments payable to the State Treasury.

March 17, 2006 Page 216 of 216

_	1: [1] Formatted	CDT User	3/17/2006 2:44 PM
	nt: Left: 228 pt, First line: 2		
_	e 1: [2] Formatted	CDT User	8/6/2005 7:56 AM
	14 pt, Bold		
	e 1: [3] Formatted	CDT User	3/17/2006 2:47 PM
	nt: Left: 108 pt, Space After	-	
_	2: [4] Style Definition	CDT User	3/17/2006 2:43 PM
	8: Space After: 18 pt		
_	e 1: [5] Formatted nt: Left: 228 pt, First line: 2	4 pt Space After: 0 pt	3/17/2006 2:44 PM
	1 /	1 / 1	
_	e 1: [6] Formatted	CDT User	8/6/2005 7:56 AM
	14 pt, Bold		
	e 1: [7] Formatted	CDT User	3/17/2006 2:47 PM
	nt: Left: 108 pt, Space After	-	
_	e 1: [8] Formatted	CDT User	3/17/2006 2:44 PM
	nt: Left: 228 pt, First line: 2		
_	e 1: [9] Formatted	CDT User	8/6/2005 7:56 AM
	14 pt, Bold		
_	e 1: [10] Formatted	CDT User	3/17/2006 2:47 PM
Inder	nt: Left: 108 pt, Space After	: 0 pt	
_	e 4: [11] Deleted	CDT User	11/11/2005 10:40 AM
	e of Contents 1		
	Ordering/Ordering 5	an Manual I aan Malsa IIn I	-Commeties 5
1.1 1.3	C 1	or Manual Loop Make-Up II Makeup Information Provid	
2.		sponses Received within "X"	
4.	OSS Interface Availability	_	seconds
5.	•	rmations (FOCs) Returned V	Vithin "X" Hours/Days
	14	,	,
5.2	Percentage of Unsolicited	FOCs by Reason Code 19)
7.1	Percent Mechanized Com	pletions Sent/Made Availabl	e Within One Day Of Work
	pletion 20		
9.	Percent Rejects 21		
10.	Percent Rejects Returned		
10.4	<u> </u>	1 2	3
12.	Mechanized Provisioning	_	
13. 13.1	Order Process Percent Flo Total Order Process Perce		
MI 2		en Jeopardy Notices Within 2	24 Hours of the Due Date
1411 2	28	on scopardy rotices within 2	24 Hours of the Due Dute
MI 9	. Percentage Missing FOCs	30	
	0. Percent Time-out Transac		
	1. Average Interface Outage		
	2. Average Time to Clear Se		

MI 13. Percent Mechanized Line Loss Notifications Returned Within One Day Of Work
Completion 34
MI 13.1 Average Delay Days For Mechanized Line Loss Notifications 35
MI 16 Percentage Rejected Query Notices 37
CLEC WI 1 Average Delay in Original FOCs Due Dates Due to Delay Notices (Issue
F) 38
CLEC WI 6 FMOD Process: Percent Form A Received Within the Interval Ordered by
the Commission. 39
CLEC WI 7 FMOD Process: Percent Forms B, C, D, and E Received Within 72 Hours
of Form A 40
CLEC WI 8 FMOD Process: Form B - Percent FOC with New Due Date Returned
Within 24 Hours 41
CLEC WI 9 FMOD Process: Percent Form C Quote Returned Within the Interval
Ordered by the Commission 42
Billing 43
15. Percent of Accurate and Complete Formatted Mechanized Bills Via EDI or BDT
43
16. Percent of Usage Records Transmitted Correctly 44
17. Billing Completeness 45
17.1 Post to Bill Notification Timeliness 46
18. Billing Timeliness (Wholesale Bill) 47
19. Daily Usage Feed Timeliness 48
20. Unbillable Usage 49
125. Percent Matching UNE-P Provisioning & Billing DB Records 50
126. Bill Accuracy 51
CLEC BLG-2 Percent of Billing Claims Acknowledged within 5 Business Days
53
CLEC BLG-3 Percent of Billing Claim Resolution Notifications Sent within 30
Business Days 55
Miscellaneous Administrative 57
21.1 Average Time Placed on Hold at LSC 57
22. Local Service Center (LSC) Grade Of Service (GOS) 58
22.1 Mechanized Customer Production Support Center (MCPSC) Grade Of Service
(GOS) 59
24.1 Average Time Placed on Hold at LOC 60
25. Local Operations Center (LOC) Grade Of Service (GOS) 61
Resale POTS and UNE Loop and Port Combinations - Provisioning 62
27. Mean Installation Interval 62
28. Percent POTS/UNE-P Installations Completed Within the Customer Requested
Due Date 64
29. Percent SBC Midwest Caused Missed Due Dates 66
30. Percent SBC Midwest Missed Due Dates Due To Lack Of Facilities 68
32. Average Delay Days For SBC Midwest Caused Missed Due Dates 69
35. Percent Trouble Reports Within 30 Days (I-30) of Installation 71
35.1 Percent UNE-P Trouble Reports On the Completion Date 73
Resale POTS and UNE Loop and Port Combinations - Maintenance 74

37.1 Trouble Report Rate Net of Installation and Repeat Reports 74 38. Percent Missed Repair Commitments 75 39. Receipt To Clear Duration 77 40. Percent Out Of Service (OOS) < 24 Hours 79 Percent Repeat Reports 41. 80 CLEC WI 5 Percentage of protectors not moved after technician visit (Issue O) 82 Resale Specials and UNE Loop and Port Combinations combined by SBC Midwest (excludes "Access" orders) - Provisioning 83 Average Installation Interval 83 Percent Specials Installations Completed Within Customer Requested Due Date 44. 45. Percent SBC Midwest Caused Missed Due Dates 87 Percent Trouble Reports Within 30 Days (I-30) of Installation 46. 89 Percent SBC Midwest Missed Due Dates Due To Lack Of Facilities 91 47. 49. Average Delay Days For SBC Midwest Caused Missed Due Dates 93 50. Percent SBC Midwest Caused Missed Due Dates > 30 days 94 Resale Specials & UNE Loop and Port Combinations combined by SBC Midwest (excludes "Access" orders) - Maintenance 95 52. Mean Time To Restore 95 53. 97 Percent Repeat Reports 54.1 Trouble Report Rate Net of Installation and Repeat Reports 99 Unbundled Network Elements (UNES) - Provisioning 100 Average Installation Interval 100 55. 55.2 Average Installation Interval for Loop With LNP 104 Percent Installations Completed Within Customer Requested Due Date 56. 106 56.1 Percent Installations Completed Within the Customer Requested Due Date for Loop With LNP 109 Percent SBC Midwest Caused Missed Due Dates 58. 111 59. Percent Trouble Reports Within 30 Days (I-30) of Installation, 114 Percent SBC Midwest Missed Due Dates Due To Lack Of Facilities 60. 117 62. Average Delay Days For SBC Midwest Caused Missed Due Dates 119 63. Percent SBC Midwest Caused Missed Due Dates > 30 days 121 WI 1 Percent No Access – UNE Loops Provisioning 123 WI 9 Percent Facility Modification Orders 124 FMOD Forms B, C, D, Percentage of Due Dates Met CLEC WI 11 Percent Loop Acceptance Testing (LAT) Completed on or Prior to the IN 1 Completion Date 126 Unbundled Network Elements (UNEs) - Maintenance 127 Trouble Report Rate Net of Installation and Repeat Reports 127 65.1 66. Percent Missed Repair Commitments 130 Mean Time To Restore 67. 131 Percent Out Of Service (OOS) < "24" Hours 134 68. 69. Percent Repeat Reports 135 WI 2 Percent No Access (Percent of Trouble Reports with No Access) – UNE Loops

138

Interconnection Trunks 139	
70. Percentage of Trunk Blockage (Call Blockage) 139	
70.1 Trunk Blockage Exclusions 141	
71. Common Transport Trunk Group Blockage 142	
73. Percent Installations Completed Within Customer Requested Due Date –	
Interconnection Trunks 143	
74. Average Delay Days For Missed Due Dates – Interconnection Trunks 145	
75. Percentage SBC Midwest Caused Missed Due Dates > 30 Days – Interconnection	or
Trunks 146	
76. Average Trunk Restoration Interval – Interconnection Trunks 147	
77. Average Trunk Restoration Interval for Service-Affecting Trunk Groups 148	
78. Average Interconnection Trunk Installation Interval 149	
Local Number Portability (LNP) 150	
91. Percentage of LNP Only Orders within the Customer Requested Due Date 150	
93. Percentage of Time Customer Accounts Restructured by the LNP Only	
Completion Date 151	
96. Percentage Pre-Mature Disconnects for LNP Orders 152	
97. Percentage of Time SBC Midwest Applies the 10-digit Trigger Prior to the LNF)
Order Due Date 153	
98. Percentage LNP Trouble Reports within 30 Days of Installation 154	
99. Average Delay Days for SBC Midwest Missed Due Dates (For Stand-Alone LN	P
lines) 155	
101. Percent Out of Service < 60 minutes 156	
911 157	
102. Average Time To Clear Errors 157	
103. Percent Accuracy for 911 Database Updates (Facility-Based Providers) 158	
104. Percent of 911 Updates Processed Within the Established Timeline (Facility	
Based Providers) 159	
104.1 The Average Time It Takes To Unlock the 911 Record 160	
Poles, Conduit and Rights of Way 161	
105. Percentage of Field Survey Requests Processed Within X Business Days 161	
106. Average Days Required to Process a Field Survey Request 162	
MI 5. Structure Requests Completed Outside of Interval 163	
Collocation 164	
107. Percentage Missed Collocation Due Dates 164	
108. Average Delay Days for SBC Midwest Missed Due Dates 165	
109. Percent of Requests Processed Within the Established Timelines 166	
MI 4. Average Time to Provide a Collocation Arrangement 167	
Directory Assistance Database 168	
110. Percentage of Updates Completed into the DA Database within 72 Hours for	
Facility-Based CLECs 168	

Percentage DA Database Accuracy For Manual Updates for Facility-Based

113. Percentage of Electronic Updates that Flow Through the Update Process Without

112.

CLECs169

Manual Intervention 170

CLEC WI 4 Accuracy of Processing CLEC Corrections Based on Review of Directory Information (Issue L) 171

Coordinated Conversions 172

- 114. Percentage of Premature Disconnects (Coordinated Cutovers) 172
- 114.1. CHC/FDT LNP with Loop Provisioning Interval 173
- 115. Percentage of SBC Midwest Caused Delayed Coordinated Cutovers 175
- 115.1 Percent Provisioning Trouble Reports (PTR) 176
- 115.2 Mean Time To Restore Provisioning Trouble Report (PTR) 177

NXX 178

- 117. Percent NXXs Loaded and Tested Prior to the LERG Effective Date 178
- 118. Average Delay Days for NXX Loading and Testing 179
- 119. Mean Time to Repair 180

Bona Fide Request Process (BFRs) 181

- 120. Percentage of Requests Processed Within 30 Business Days 181
- 121. Percentage of Quotes Provided for Authorized BFRs Within 90 Calendar Days or the CLEC's ICA-specified interval (whichever is less) 182

Change Management 183

- 124. Timely Resolution of Significant Software Failures Related with Releases 183
- 124.1 Test Environment Availability 184

MI 15 Change Management 185

Attachment One 187

Advanced and Nascent Services 187

Attachment Two 189

Performance Measures with Remedy Limits 189

Attachment Three 190

Performance Measures Subject to Tier 1 and Tier 2 Damages/Assessments Identified as

High, Medium, and Low 190

Attachment Four 197

Percentage of Missed Collocation Due Dates Damages and Assessments Methodology 197

Page 27: [12] Deleted CDT User 12/7/2005 4:42 F

10.4 Percentage of Orders Given Jeopardy Notices

Definition:

Percentage of orders given jeopardy notices measures the number of orders for which jeopardy notices are sent to customers as a percentage of the total number of orders due in the calendar month.

Exclusions:

CLEC End User-Initiated Jeopardy Codes.

Service orders that fall into, or are completed thru, the FMOD process.

Orders that are received from a CLEC with a same-day due date.

Business Rules:

An 870 is a jeopardy notice that is sent to the CLEC to notify them that an LSR order's confirmed due date is in jeopardy of being missed. Unsolicited FOCs will be counted as Jeopardies. The calculation is based on 870 notices sent during

system processing hours. System processing hours can be found on the CLEC Online website. This information can be accessed in the following manner:

1) Go to CLEC Online, 2) Select CLEC Handbook, 3) Choose a Midwest State, 4) Select OSS, 5) Select Operating Hours. (The spreadsheet portion shows the interface hours while the footnote will show the processing hours for each region.)

Levels of Disaggregation:

Resale POTS

Field Work (FW)

Non-Field Work (NFW)

Resale Specials

Field Work (FW)

Non-Field Work (NFW)

Unbundled Loops

Field Work (FW)

Non-Field Work (NFW)

UNE-P

Field Work (FW)

Non-Field Work (NFW)

Calculation:

[(# of orders receiving jeopardy notices) ÷ (Total orders due in the calendar month)] *100

Report Structure:

Reported for -

CLEC

All CLECs

SBC Midwest Affiliate

Measurement Type:

Tier 1 - None

Tier 2 - None

Benchmark:

Not to exceed 5% of orders given jeopardy notices.

Page 40: [13] Deleted

CDT User

11/11/2005 8·07 AM

MI 13.1 Average Delay Days For Mechanized Line Loss Notifications

Definition:

Average business days from completion of work to the date the line loss notification was sent/made available to the CLEC for line loss notifications that miss the standard of one business day.

Exclusions:

Line Loss Notifications that are delayed due to a CLEC cause that prevents SBC Midwest from completing the order and thus sending the line loss notification

Business Rules:

Days are calculated by subtracting the date the line loss notification was sent/made available to the losing CLEC from the work completion date. The date that the last service order associated with the winning carrier's service request is provisioned is the work completion date. The calculation is based on business days, using a full 24-hour day. Only those notifications that were sent/made available outside the one business day standard are included in this measure.

This measure includes all product/ordering scenarios for which loss notifications are to be sent according to the business rules documented on CLEC OnLine website, including retail winbacks.

Where CLEC accesses SBC Midwest – LEC's systems using a non-SBC required Service Bureau Provider, the measurement of SBC Midwest – LEC's performance shall not include Service Bureau Provider processing, availability or response time.

Levels of Disaggregation:

All (combination of two disaggregations below)

SBC Winback (SBC Retail is the "winning" carrier, CLEC is losing carrier)

CLEC-to-CLEC (CLEC A is "winning" carrier, CLEC B is "losing" carrier)

Calculation:

 Σ (Work completion date for line loss notifications sent outside the standard – Date LLN sent/made) \div (total line loss notifications sent outside the standard)

Report Structure:

Reported for -

CLEC

All CLECs

SBC Midwest Affiliate.

Measurement Type:

IL/ IN/OH/WI MI

Tier 1 None Remedied
Tier 2 None Remedied

Benchmark:

MI - Average Delay of 4 Days; Remedies apply only to the "All" disaggregation; SBC Winback and CLEC-to-CLEC results are not separately subject to remedies . The number of payable occurrences shall be determined by the specified calculation logic in the remedy plan, except that the number of payable occurrences shall not exceed the number of LLNs delayed by more than 4 days.

IL/IN/OH/WI - Diagnostic

Page 55: [14] Deleted

CDT User

11/11/2005 8:08 AM

125. Percent Matching UNE-P Provisioning & Billing DB Records

Definition:

Percent of UNE-P circuit-level ACIS CSR records with posted service order activity that would generate a monthly recurring charge, that match the corresponding UNE-P circuit level CABS billing records.

Exclusions:

Circuits with pending UNE-P service order activity between ACIS and CABS as of the end of the reporting month (posted to ACIS but not yet posted to CABS) where the activity is unposted to CABS for less than 30 calendar days from the completion date will be excluded from the test sample.

UNE-P orders/circuits that post to ACIS but are not designed to post to CABS (e.g. Directory Listings updates).

UNE-P orders/circuits that post to billing in CABS but are not designed to post to the ACIS CSR (e.g., UNE loops, interconnection trunks).

Business Rules:

A statistically valid sample of circuit-level billable provisioning records updated in, or added to, ACIS in the report month will be compared to the corresponding recurring billing record updated in, or added to, CABS. The comparison will assess all updates to CABS for UNE-P services and/or features that generate monthly recurring charges. The statistically valid sample will be established from the total number of UNE-P service orders that process from ACIS to CABS in the reporting month. The number of records compared will be sufficient to assure 95% confidence in the test result.

If any of the bill-affecting services and/or features do not match when the corresponding ACIS and CABS UNE-P circuit records are compared, the update will be deemed a "miss" for reporting purposes.

Levels of Disaggregation:

None

Calculation:

(# of matching UNE-P ACIS/CABS records ÷ total number of records sampled) * 100

Report Structure:

Reported for all CLECs in the aggregate

Measurement Type:

Tier 1 - None

Tier 2 - None

Benchmark:

95%

Page 58: [15] Deleted

CDT User

11/11/2005 8:09 AM

CLEC BLG-2 Percent of Billing Claims Acknowledged within 5 Business Days

Definition:

Measures the percent of time that SBC Midwest acknowledges CLEC billing claims/disputes within 5 business days of receipt by SBC Midwest.

Exclusions:

Rejected Claims

Claims received on non-standard forms Holidays and Weekends Excludes Access and LSB Billing claims

Exclusion definitions are detailed on CLEC Online and can be found in the Billing Adjustments and Claims section of the CLEC Online Handbook at https://clec.sbc.com/clec/hb/.

Business Rules:

The purpose of this measure is to track the percentage of billing claims that are acknowledged in 5 business days. Acknowledged claims are entered into the billing claims tracking system. The start time for this measure is the date of receipt by SBC Midwest. Day of receipt shall be considered Day zero (0) for computing acknowledgement performance. The end time is the date the acknowledgement (confirmation letter) is sent to the CLEC.

Claims are included in the result in the month the acknowledgement is sent.

Any valid Local claims sent to the e-mail address of

AICS-TC.Billing@Ameritech.com

will be included. Any claims that are incorrectly sent to this e-mail address will be rejected.

Any valid Collocation claims sent to the e-mail address of

AITCBLCL@txmail.sbc.com

will be included. Any claims that are incorrectly sent to this e-mail address will be rejected.

Levels of Disaggregation:

Collocation (agreed to be reported only on a diagnostic basis)

All Other Local Claims

Calculation:

(# of billing claims acknowledged within 5 business days \div total # of billing claims acknowledged) * 100

Report Structure:

Reported for -

CLEC

All CLECs

SBC Midwest Affiliate

Measurement Type:

Tier 1 - None

Tier 2 - None

Benchmark:

Collocation – Diagnostic

All Other Local Claims – Diagnostic

Page 66: [16] Deleted CDT User 11/11/2005 8:09 AM

27. Mean Installation Interval

Definition:

Average business days from application date to completion date for N, T, C orders.

Exclusions:

CLEC caused and/or end-user caused misses.

Orders where the requested due date is greater than the standard/offered installation interval. CIA Centrex excluded if customer requested due dates greater than 5 business days. Orders that are not N, T, and C orders.

UNE-P Orders if included in a project (as mutually agreed upon by CLECs and SBC Midwest or as defined as Projects on the CLEC Online website).

[The steps for access to the above Project information are: 1) Go to CLEC Online, 2) Select CLEC Handbook, 3) Choose a SBC Midwest State, 4) Select Ordering, 5) Select Due Date Matrix, 6) Select Resale matrix or UNE matrix.]

Orders for ISDN product

Business Rules:

The clock starts on the Application Date, which is the day that SBC Midwest receives a correct Service Order except in the case of a manually submitted order (facsimile, US Mail, or other hard-copy delivery service), when the clock starts at FOC date/time. The clock stops on the Completion Date, which is the day that SBC Midwest personnel complete the service order activity. Orders are included in the month they are posted. There are 2 types of No Field Work orders in the measurement. A) Same Day Due orders defined as distribution time EQUAL or BEFORE 3:00 p.m. and Application Date = Distribution Date = Due Date; and B) Next Day Due orders defined as distribution time AFTER 3:00 p.m. and Application Date = Distribution Date and Due Date is one business day after Application Date. If the order is Same Day Due, then the interval is (Completion – Application Date). If the order is Next Day Due, then the interval is [(Completion – Next Business Day) + 1]. UNE-Ps are also reported at order level.

If an order is completed on a Saturday, Sunday, or Holiday, SBC Midwest will include that day in the calculation of interval.

Levels of Disaggregation:

Geographic

POTS

Business class of service

Field Work (FW)

No Field Work (NFW)

Residence class of service

Field Work (FW)

No Field Work (NFW)

CIA Centrex

Field Work (FW)

No Field Work (NFW)

UNE-P

Business class of service

Field Work (FW)

No Field Work (NFW)

Residence class of service

Field Work (FW)

No Field Work (NFW)

Calculation:

 $[\sum (Completion date - application date)] \div (Total orders completed)$

Report Structure:

Reported for -

CLEC

All CLECs

SBC Midwest

SBC Midwest Affiliate

Measurement Type:

Tier 1 – None

Tier 2 – None

Benchmark:

Resale POTS Parity - compared to SBC Midwest Retail (N, T, C order types), Business and Residence respectively.

UNE-P Parity - compared to SBC Midwest Retail (N, T, C order types), Business and Residence respectively.

CIA Centrex Field Work Parity with SBC Midwest Centrex (N, T, C order types) and No Field Work compared to a 4-day interval.

Page 67: [17] Deleted

CDT User

11/11/2005 8:10 AM

28. Percent POTS/UNE-P Installations Completed Within the Customer Requested Due Date

Definition:

Measure of orders completed within the customer requested due date when that date is later than or equal to the offered due date/interval or, if expedited (accepted or not accepted), the date agreed to by SBC Midwest.

Exclusions:

CLEC caused and/or end-user caused misses.

All orders except N, T, and C orders.

Facility misses as counted in PM 30.

Orders for ISDN products

Business Rules:

The clock starts on the Application Date, which is the day that SBC Midwest receives a correct Service Order. The clock stops on the Completion Date, which is the day that SBC Midwest personnel complete the service, order activity. Orders are included in the month they are posted. Due dates for No Field Work orders will be assigned as defined on the CLEC Online website. UNE-Ps are also reported at order level

If an order is completed on a Saturday, Sunday, or Holiday, SBC Midwest will include that day in the calculation of interval.

If an order is submitted on a non LSC business day and requires manual processing, then the order will be processed as if it were submitted on the next LSC business day.

Due dates for Field Work orders are determined by the company offered interval at the time that the order is received, unless an expedite has been accepted by SBC Midwest. If the CLEC submits an expedite which is not accepted or the LSR contains an invalid due date, the SBC Midwest agreed to due date will be substituted for the customer requested due date and included in this measure.

Due dates for No Field Work orders will be the due date requested on the LSR, except that, for a No Field Work order submitted after 3:00 p.m. and the due date requested is the same business day, the due date will be the next business day, unless an expedite has been accepted by SBC Midwest.

Levels of Disaggregation:

Geographic

POTS

Business class of service

Field Work (FW)

No Field Work (NFW)

Residence class of service

Field Work (FW)

No Field Work (NFW)

CIA Centrex

Field Work (FW)

No Field Work (NFW)

UNE-P

Business class of service (Including UNE-P Projects)

Field Work (FW)

No Field Work (NFW)

Residence class of service (Including UNE-P Projects)

Field Work (FW)

No Field Work (NFW)

UNE-P projects are as mutually agreed upon by CLECs and SBC Midwest or as defined as Projects on the CLEC Online website.

[The steps for access to the above Project information are: 1) Go to CLEC Online, 2) Select CLEC Handbook, 3) Choose a SBC Midwest State, 4) Select Ordering, 5) Select Due Date Matrix, 6) Select Resale matrix or UNE matrix.]

Calculation:

(# of orders installed within the requested interval ÷ total number of orders) * 100

Report Structure:

Reported for -

CLEC

All CLECs

SBC Midwest

SBC Midwest Affiliate

Measurement Type:

IL/IN/MI/WI OH

Tier 1 Remedied High Tier 2 Remedied High

Benchmark:

Resale POTS Field Work Parity compared to SBC Midwest Retail Field Work (N, T, C order types), Business and Residence respectively.

Resale POTS No Field Work measured against a benchmark of 97%

UNE-P Field Work Parity compared to SBC Midwest Retail Field Work (N, T, C order types), Business and Residence respectively.

UNE-P No Field Work measured against a benchmark of 97%

CIA Centrex Field Work Parity compared to SBC Midwest Centrex Field Work (N, T, C order types)

CIA Centrex No Field Work compared to 95% within a 5-day interval.

Page 72: [18] Deleted

CDT User

11/11/2005 8:10 AM

32. Average Delay Days For SBC Midwest Caused Missed Due Dates

Definition:

Average calendar days from due date to completion date on company missed orders.

Exclusions:

Orders that are not N, T, or C.

Orders for ISDN products

Business Rules:

Includes orders missed due to company reasons that are selected based on the missed reason code. This measure is reported at an order level.

Levels of Disaggregation:

Geographic

POTS

Business class of service

Field Work (FW)

No Field Work (NFW)

Residence class of service

Field Work (FW)

No Field Work (NFW)

UNE-P

Business class of service

Field Work (FW)

No Field Work (NFW) Residence class of service Field Work (FW) No Field Work (NFW)

Calculation:

 Σ (Completion date – due date) \div (total completed orders with a SBC Midwest caused missed due date)

Report Structure:

Reported for -

CLEC

All CLECs

SBC Midwest

SBC Midwest Affiliate

Measurement Type:

Tier 1 – None

Tier 2 – None

Benchmark:

Resale POTS Field Work Parity compared to SBC Midwest Retail Field Work (N, T, C order types), Business and Residence respectively.

Resale POTS No Field Work Parity compared to SBC Midwest Retail No Field Work (N, T, C order types), Business and Residence respectively.

UNE-P Field Work Parity compared to SBC Midwest Retail Field Work (N, T, C order types), Business and Residence respectively.

UNE-P No Field Work Parity compared to SBC Midwest Retail No Field Work (N, T, C order types), Business and Residence respectively.

Page 75: [19] Deleted

CDT User

11/11/2005 8:10 AM

35.1 Percent UNE-P Trouble Reports On the Completion Date

Definition:

Percent of C orders for UNE-P conversions that receive an electronic or manual trouble report on the day of completion.

Exclusions:

Subsequent reports. A subsequent report is a repair report that is received while an existing repair report is open on the same number.

Reports caused by customer provided equipment (CPE) or wiring.

Disposition codes "11" (except subcode 11), "12", & "13" reports (excludable reports). Orders for ISDN products

Business Rules:

Includes reports received on the day of completion for UNE-P conversion orders. The denominator for this measure is the total count of UNE-P orders posted within the reporting month. The numerator is the number of trouble reports received at any time on the day of completion. These will be reported the month that the trouble report is closed.

Levels of Disaggregation:

Geographic

UNE -P No Field Work (NFW)

Calculation:

(Count of initial electronic or manual trouble reports received on the day of service order completion ÷ total # of orders) * 100

Report Structure:

Reported for POTS Resale by -

CLEC

All CLECs

SBC Midwest

Measurement Type:

Tier 1 – None

Tier 2 – None

Benchmark:

Diagnostic. The results of this measurement are included in PM 35. Damages and assessments will be paid based on the PM 35 results.

Page 160: [20] Deleted

CDT User

11/11/2005 8:12 AM

77. Average Trunk Restoration Interval for Service-Affecting Trunk Groups

Definition:

The average time to restore service-affecting trunk groups.

Exclusions:

Non-measured tickets (CPE, Interexchange, or Information

No Access/Delayed Maintenance

Business Rules:

Service affecting is defined as 20% of a trunk group out-of-service that causes trunk group blockage. The clock starts on receipt of a trouble ticket from the CLEC that identifies a service affecting condition. The clock stops after completion of work by SBC Midwest.

Levels of Disaggregation:

Tandem trunk groups.

911

OS/DA

SS7

Interconnection Trunks

Non-Tandem trunk groups.

911

OS/DA

SS7

Interconnection Trunks

Calculation:

 Σ [(Date and time trouble report is cleared) - (date and time trouble report is received)] \div total service affecting trunk group trouble reports

Report Structure:

Reported for -

CLEC

All CLECs

SBC Midwest

SBC Midwest Affiliate

Measurement Type:

IL/IN/MI/WI OH

Tier 1 Remedied High Tier 2 Remedied High

Benchmark:

Tandem trunk groups-all disaggregations – 1 hour

Non-Tandem trunk groups – all disaggregations – 2 hours.

Page 171: [21] Deleted CDT User 11/11/2005 8:15 AM

103. Percent Accuracy for 911 Database Updates (Facility-Based Providers)

Definition:

The percentage of 911 records that were updated by SBC Midwest in error.

Exclusions:

CLEC Caused Errors.

Business Rules:

The data required to calculate this measurement will be provided by the CLEC based on the compare file. CLEC requests a compare file in writing through their assigned SBC Midwest Account Manager. This request should provide the requesting company's name (per CLEC interconnection or resale agreement), ACNA, requested geographic area (e.g., state, NPA, etc.), if the compare file is requested by email, diskette, CD-ROM, and the CLEC contact name, number, and e-mail address. Upon request, SBC Midwest will provide, within 14 business days of request receipt, an electronic compare file. CLEC will be provided a file that contains all customer information for the geographic area that they request (e.g., state, NPA, etc.). The file can be provided via CR-ROM, diskette, paper or as an electronic file (transmitted) The CLEC will provide the number of records transmitted and the errors found. SBC Midwest will verify the records determined to be in error to validate that the records were input by SBC Midwest incorrectly. An update is completed without error if the database completely and accurately reflects the activity specified on the order submitted by the CLEC.

Levels of Disaggregation:

None

Calculation:

(# of SBC Midwest caused update errors ÷ Total updates) * 100

Report Structure:

Reported for -

CLEC

All CLECs

SBC Midwest

SBC Midwest Affiliate.

Measurement Type:

IL/IN/MI/WI OH

Tier 1 Remedied Low None None

Benchmark:

Parity with SBC Midwest Retail.

Page 177: [22] Deleted

CDT User

11/11/2005 8:14 AM

MI 5. Structure Requests Completed Outside of Interval

Definition:

Structure Requests Completed Outside of Interval measures the number of requests to view SBC Midwest structure records that are not completed within the standard time interval as a percentage of requests completed in the reporting period.

Exclusions:

Requests for SBC Midwest to perform record checks.

Business Rules:

Structure includes poles, ducts, conduit and rights-of-way that are owned or controlled by SBC Midwest. The request is counted in the period in which the request is completed. Changes to the request will be deemed to be a new request and will result in a new date being established for the priority queue. Requests received after 12:00 noon Eastern Standard Time are considered received the following business day. Interval calculation is based on business days.

Information Access includes requests for viewing (or copies). A field survey is a physical check of manholes and/or poles to determine availability of space for placing the attaching Party's facilities. Make Ready is any construction work necessary to prepare SBC Midwest structure for attachment or occupancy by an attaching Party.

Levels of Disaggregation:

Information Access

Field Survey

Make Ready

Calculation:

(# of Structure Requests Completed Outside of the Standard Time Interval \div Total Structure Requests Completed) * 100

Report Structure:

Reported for -

CLEC

All CLECs

SBC Midwest Affiliate.

Measurement Type:

Tier 1 - None

Tier 2 - None

Benchmark:

Diagnostic

Page 180: [23] Deleted CDT User 11/11/2005 8:15 AM

108. Average Delay Days for SBC Midwest Missed Due Dates

Definition:

The average delay days caused by SBC Midwest to complete collocation facilities.

Exclusions:

If the CLEC has not submitted their second fifty percent (50%) payment prior to the space being turned over, SBC Midwest will exclude the job from reporting. For instances where the payment has rightfully been withheld, (the account manager provides the notification to proceed), the job is not excluded

Business Rules:

This includes orders completed after the due date, due to a SBC Midwest reason. Due Date Extensions will be extended when mutually agreed to by SBC Midwest and the CLEC or when a CLEC fails to complete work items for which they are responsible.

Levels of Disaggregation:

New

Augments

(Note: All approved types, e.g. Cages, Cageless, etc. are now included in these two disaggregations.)

Calculation:

 Σ (Date collocation work completed - collocation due date) ÷ SBC Midwest caused missed collocation completions.

Report Structure:

Reported for -

CLEC

All CLECs

SBC Midwest Affiliate

Measurement Type:

IL/IN/ MI/WI OH

Tier 1 Remedied Low Tier 2 None None

Benchmark:

Delay days not to exceed 10% of standard interval for IN, MI, OH and WI.

The average delay days is compared to the weighted average of the different tariffed intervals within the levels of disaggregation.

Page 182: [24] Deleted CDT User 11/11/2005 8:16 AM

MI 4. Average Time to Provide a Collocation Arrangement

Definition:

Average Time to Provide a Physical Collocation Arrangement measures the average elapsed time between the date a collocation COBO payment is received and the date the CLEC is notified that the physical node is completed, for the total number of physical nodes completed in the reporting period.

Exclusions:

Canceled orders.

Orders where the customer requested a due date beyond the contractual date.

CLEC-caused delays such as arranging final walk-through or accepting collocation space.

Business Rules:

The clock starts when SBC/Midwest receives, in compliance with the Commission Order, approved interconnection agreement or effective tariff, whichever is applicable, the Acceptance form, and applicable payment, from the CLEC and the clock stops when the CLEC receives notice in writing or other method agreed to by the parties that the collocation arrangement is complete and ready for CLEC occupancy. SBC Midwest will turn over the APOT with the notice of job completion if the CLEC has submitted their second fifty-percent (50%) payment prior to the due date.

Levels of Disaggregation:

Physical Collocation (include New and Augments for the approved Types)

Calculation:

 Σ [(Date Physical Node Is Complete) - (Date Collocation COBO Payment Is Received)] ÷ Total Physical Nodes Completed

Report Structure:

Reported for -

CLEC

All CLECs

SBC Midwest Affiliate

Measurement Type:

Tier 1 - None

Tier 2 - None

Benchmark:

Diagnostic

Page 187: [25] Deleted CDT User 11/11/2005 8:16 AM

CLEC WI 4 Accuracy of Processing CLEC Corrections Based on Review of Directory Information (Issue L)

Definition:

Measures number of errors in final review and in printed directory that were not corrected after notice by CLEC of needed correction.

Exclusions:

Listings with incorrect information submitted by CLEC.

Business Rules:

Directory listings are submitted for a first review (first pre-BOC), and then after corrections are made, for a final review (second pre-BOC) prior to publication. The first pre-BOC will be provided 45 calendar days in advance of the directory close date. The second pre-BOC, if requested, will be provided 15 calendar days in advance of directory close. CLECs will be required to request the second pre-BOC 30 calendar days before the directory close date. In order for changes from the first pre-BOC to be entered on the second pre-BOC, CLECs must provide those changes not less than 4 business days before the delivery of the second pre-BOC. This is measured on a per-book basis.

Levels of Disaggregation:

First Pre-BOC

Second Pre-BOC

Calculation:

(# of listings without errors after correction requested ÷ Total updates submitted) *100

Report Structure:

Reported for -

CLEC

All CLECs for facility-based providers,

SBC Midwest Affiliate.

Measurement Type:

If the benchmark is not met for corrections requested after the first review, the \$200 charge for the second pre-BOC will be waived by SBC Midwest Directory Operations. If the Benchmark is not met for corrections requested after the second pre-BOC, the remedy will be

IL/IN/MI/WI OH

Tier 1 Remedied High Tier 2 None None

Benchmark:

For corrections requested in the review of the first pre-BOC 95% must be corrected in the second pre-BOC

For corrections noted in the review of the second pre-BOC 99% of those corrections requested initially must be corrected in the final published directory.

Page 206: [26] Deleted CDT User 11/11/2005 8:19 AM

Attachment One

Advanced and Nascent Services

In order to ensure parity and benchmark performance where CLECs order low volumes of advanced and nascent services, SBC Midwest will make increased voluntary payments to the State Treasury's in the SBC Midwest region on those measurements listed under "Qualifying Measurements" below. Such increased voluntary payments will only apply when there are more than 10 and less than 100 observations for a Qualifying Measurement on average statewide for a three-month period with respect to the following order categories:

The following are the qualifying sub-measures (if within a qualifying measurement):

UNE loop and port combinations;

Resold ISDN:

ISDN UNE loop and port combinations;

BRI loop with test access; and

DSL loops.

Qualifying Measurements:

Provisioning Measurements:

PMs 28, 44, 56 – Percent Installs Completed Within Customer Requested Due Date

PMs 35, 46, 59 – Installation Trouble Reports Within "X" Days

PM 1.1 – Average Response Time for Loop Qualification Information

Maintenance Measurements:

PMs 38, 66 – % Missed Repair Commitments

PMs 41, 53, 69 – % Repeat Reports

PMs 39, 52, 67 – Mean Time to Restore

PMs 37.1, 54.1, 65.1 – Trouble Report Rate

The increased voluntary payments referenced in section 1.0 will be made only if SBC Midwest fails to provide parity or benchmark service for the above measurements as determined by the use (where appropriate) of the Modified Z-test and a Critical Z-value for either:

3 consecutive months; or

6 months or more in a calendar year.

The increased voluntary payments will only be calculated on the rolling average of occurrences or measurements, as appropriate, where SBC Midwest has failed to provide parity or benchmark performance for 3 consecutive months. If SBC Midwest fails to provide parity or benchmark performance in Illinois for 6 or more months in a calendar year, the increased voluntary payments will be calculated as if all such months were missed consecutively.

If, for the three months that are utilized to calculate the rolling average, there were 100 observations or more on average for the qualifying measurement or sub-measurement, then no increased voluntary payments will be made to the State Treasury's in the SBC Midwest region. However, if during this same time frame there either is (i) an average of more than 10 but less than 100 observations for a qualifying sub-measure on a statewide basis or (ii) an average of more than 10 but less than 100 for a non-qualifying sub-measure within a qualifying measure where the measure's average is more than 10 but less than 100 observations, then SBC Midwest shall calculate the payments to be made in

addition to the normal payment to the State Treasury's in the SBC Midwest region by first applying the normal Tier 2 assessment calculation methodology to that qualifying measurement, and then doubling (multiplying by 2) that amount. The effect of this calculation results in total payment being made at three times the normal amount alone.

Any payments made hereunder shall be subject to the annual threshold set forth in the remedy plan.

Page 207: [27] Deleted CDT User 11/11/2005 8:20 AM

Attachment Two

Performance Measures with Remedy Limits

Measurements That Are Subject to Per Occurrence Damages or Assessment With a Cap

Percent Response Received Within "X" Seconds – OSS Interfaces (PM 2)

Percent Firm Order Confirmations (FOCs) Received Within "X" Hours/Days (PM 5)

Percent Mechanized Completions Returned Within One Day of Work Completion (PM 7.1)

Percent Rejects Returned Within "X" Hours (PM 10)

Mechanized Provisioning Accuracy (PM 12)

Order Process Percent Flow Through (PM 13)

Percent of Accurate and Complete Formatted Mechanized Bills Via EDI or BDT (PM 15).

Percent of Usage Records Transmitted Correctly (PM 16)

Billing Timeliness (Wholesale Bill) (PM 18)

Percent Trunk Blockage (Call Blockage) (PM 70)

Measurements That Are Subject To Per Measure Damages or Assessments

OSS Interface Availability (PM 4)

Local Service Center (LSC) Grade Of Service (GOS) (PM 22)

Local Operations Center (LOC) Grade of Service (GOS) (PM 25)

Common Transport Trunk Blockage (PM 71)

Percent NXXs Loaded and Tested Prior to the LERG Effective Date (PM 117)

Percentage of Quotes Provided for Authorized BFRs Within 90 Calendar Days or the CLEC's ICA-specified interval (whichever is less) (PM 121)

	Page 208: [28] Deleted	CDT User		11/11	/2005 8:5	55 AM	
5.2 P	ercentage of Unsolicited FOCs b	oy Reason 🔒 💄	_	-		-	-
Code							

Page 208: [29] Deleted CDT User 12/7/2005 4:43 PM

10.4 Percent of Orders Given Jeopardy Notices	-	-	-	-	-	-
Page 208: [30] Deleted CI	OT User			11/11/200	05 8:55 AM	
MI-9 Percent Missing FOCs	-	-	_	-	-	_
MI-10 Percent Time-Out Transactions	-	-	_	-	-	_
Page 209: [31] Deleted CI	OT User			11/11/200	05 8:57 AM	
MI-12 Average Time to Clear Service Order Areas	-	-	_	-	-	=
Page 209: [32] Deleted CI	OT User			11/11/200	05 8:57 AM	
MI-13.1 Average Delay Days for Mechanized Line Loss Notifications* (damages/assessments apply only in Michigan)	-	√ -	-	-	Χ	-
MI-16 Percentage Rejected Query Notices	-	-	_	-	-	=
Page 209: [33] Deleted CI	OT User			11/11/200	05 8:59 AM	
20. Unbillable Usage	-	-	-	-	-	-
125. Percent Matching UNE-P Provisioning & Billing DB Records	-	-	_	-	-	=
Page 209: [34] Deleted CI	OT User			11/11/200	05 8:59 AM	
CLEC BLG-2 Percent of Billing Claims Acknowledged within 5 Business Days	-	-	-	-	-	-
Page 210: [35] Deleted CI	OT User			11/11/200	05 9:00 AM	
27. Mean Installation Interval	-	-	-	-	-	-
28. Percent POTS/UNE-P Installations Completed Within the Customer Requested Dud Date	- Э	-	✓	-	-	X
Page 210: [36] Deleted CI	OT User			11/11/200	05 9:01 AM	
32. Average Delay Days For SBC Midwest Missed Due Dates	-	-	-	-	-	-
Page 210: [37] Deleted CI	OT User			11/11/200	05 9:01 AM	
35.1 Percent UNE-P Trouble Reports On the Completion Date	-	-	-	-	-	-
	OT User			11/11/200	05 9:01 AM	
74. Average Delay Days For Missed Due Dates	-	-	-	-	-	-
Page 212: [39] Deleted CI	OT User			11/11/200	05 9:01 AM	
77. Average Trunk Restoration Interval for Service Affecting Trunk Groups	-	-	✓	-	-	Χ
Page 212: [40] Deleted CI	OT User			11/11/200	05 9:01 AM	-
93. Percent of time Customer Accounts Restructured by the LNP Only Completion Date	✓	-	-	-	-	-
Page 213: [41] Deleted CI	OT User			11/11/200	05 9:02 AM	
103. Percent Accuracy for 911 database updates (Facility Based Providers)	✓	-	-	-	-	-
Page 213: [42] Deleted CI	T Hear			11/11/200	NE O. O.2 ANA	

104.1 The Average Time it takes to Unlock the 911 record	-	-	-	-	-	-
Page 213: [43] Deleted CD	CDT User 11/11/2005 9:04 AM					
106. Average Days Required to Process a Request	-	-	-	-	-	-
MI-5 Structure Requests Completed Outside of Interval	-	-	_	-	-	=
Page 213: [44] Deleted CD	CDT User 11/11/2005 9:06 AM					
108. Average Delay Days For SBC Midwest Missed Due Dates	✓	-	-	-	-	-
Page 213: [45] Deleted CD	Page 213: [45] Deleted CDT User 11/11/2005 9:06 AM					
MI-4 Average Time to Provide a Collocation Arrangement	-	-	_	-	-	_
Page 213: [46] Deleted CD	T User			11/11/200	5 9:06 AM	
C WI-4 Accuracy of Processing CLEC Corrections Based on Review of Directory Information	-	-	✓	-	-	-
Page 214: [47] Deleted CD	T User			11/11/200	05 9:07 AM	
118. Average Delay Days for NXX loading and testing	✓	-	-	-	-	-
Page 214: [48] Deleted CD	T User			11/11/200	5 9:07 AM	
121. Percentage of Quotes Provided for Authorized BFRs within 30 business days	-	-	✓	-	-	Χ
Page 214: [49] Deleted CD	T User			8/5/2005	11:31 PM	
CLEC BLG-5 Rate Table Correction Timeliness	_	_	_	_	_	_