

BellSouth Interconnection Services

675 West Peachtree Street Atlanta, Georgia 30375

Carrier Notification SN91083858

Date: October 22, 2003

To: Competitive Local Exchange Carriers (CLEC)

Subject: CLECs – (Documentation/Guides) - Update to the BellSouth Local Ordering Handbook

(LOH) 14.0a for New Local Service Ordering Guide 6 (LSOG6) and EDI Local

Mechanization Specifications 6 (ELMS6) for Release 14.0

This is to advise that BellSouth has identified the following documentation defects in the LOH 14.0a for ELMS 6 Release 14.0.

| CCP Number | Description Of The Change |
|---------------|---|
| 1392 | The field WSOP has been deleted form the R/C/O tables for LSOG6/ELMS6 under REQTYP P and REQTYP M (form UNE P Centrex) to correct the documentation. The WSOP field is electronic only, and today REQTYP P and REQTYP M are manual only. |
| 1389 | Updated R/C/O Tables for the new DID/DOD/PBX Service Form to be implemented with 14.0. |
| 1419 | (Additional Update) Modify the DFDT and CHC fields for LNP to resale. |
| | UPDATE Change 'LSCP' to "LCSL" on the added Note under Conditional Usage Notes for the CHC and DFDT fields. |
| 1432 | Correct QNR to QR in 14.0 Pre-Order LOH, on page 2-198. |
| 1433 | Correct "Estimated Service Date Query" fields for LSO, MI and LQTY. Change fields from Conditional to Optional. This is in response to Vendor Question # 093003LN1. |
| 1437 | In the Data Dictionary, for the LACT field, add business rule 2: When ACT=V and ELT=C and TOS=1 or 3, and existing listings are changing or remaining the same, then LACT D & N must be used. |
| 1440 | Requesting the attached documentation be added to BellSouth Local Ordering Handbook- Section 3.0 Ordering, Section 2 General Local Service Ordering Information, to advise the CLEC community that a request to change the class of servcie from Residence to Business or Business to Residence is a manual process. Mechanization of this process is currently scheduled in Release 16.0 with feature F-21692. |
| 1434 | Update 'alphabetical' arrangement for TAG/LENS and EDI Data Dictionary |
| 1441 | Modifications to the response section of the LOH |
| 1438 | Modify RNUM field data characterics on the DID/DOD/PBX form |
| 1431 | Modifications to Line share/Line Splitting R/C/O and data dictionary fields |

| CCP Number | Description Of The Change |
|---------------|--|
| 1435 | Enhancing the documentation within the interval guide to include notes regarding weekend and holiday considerations surrounding due dates and adding interval information where the information was absent before. |
| 1443 | Update the MI field to show that the valid entries of A and B are valid for REQTYP N DID, but will have to be submitted manually. Provided a manual business rule. |

Please refer to the attachments for specific details of the changes listed above.

These changes will be reflected in the next update of the ELMS 6 Release 14.0/LOH Version 14.0b, scheduled to be posted November 24, 2003.

A summary of all changes within this document will be listed in the **Summary of Changes Section**. This update can be found on the BellSouth Interconnection Services' Web site in the Customer Guides Section at:

http://www.interconnection.bellsouth.com/guides/html/leo.html

Please contact your BellSouth Local Support Manager with any questions.

Sincerely,

ORIGINAL SIGNED BY JERRY HENDRIX

Jerry Hendrix – Assistant Vice President BellSouth Interconnection Services

Attachments



CCP 1392 Attachment Listed Below

The following tables show the Required, Conditional and Optional (R/C/O) fields on the valid forms/screens for this product. All unmentioned fields are either invalid, not applicable, prohibited or not supported. When fields are populated which are not supported

by BellSouth, these not supported fields will be ignored. Populating any other fields may result in a fatal reject or a clarification of the service request.

Please note the following codes:

- Optional fields marked with an asterisk (*) force at least one of the conditional fields to become required when populated.
- Fields used only for manual orders are followed by (M).
- Fields used only for electronic orders are followed by (E).
- For fields marked with a DOUBLE asterisk (**) please refer to the field in the Data Dictionary

for additional clarification.

See the Data Dictionary Section for additional information on each field.

ACT Tables: Regtyp P, BellSouth® Centrex®

ACT= B: LSR

| Required | | |
|------------------|------------------|------------|
| ACT (M) | BAN1 (M) | CC (M) |
| D/TSENT (M) | DDD (M) | INIT (M) |
| INIT-FAX NO. (M) | INIT-TEL NO. (M) | PG_OF_ (M) |
| PON (M) | REQTYP (M) | SC (M) |
| TOS (M) | | |
| Conditional | | |
| AN (M) | ATN (M) | LOCQTY (M) |
| NOR (M) | RPON (M) | SUP (M) |
| VER (M) | | |
| <u>Optional</u> | | |
| REMARKS (M) | | |
| ACT= B: EU | | |
| Required | | |
| NAME (M) | PG_OF_ (M) | PON (M) |
| Conditional | | |
| AN (M) | ATN (M) | SANO (M) |



ATTACHMENT SN91083858

SASS (M)

SASD (M) VER (M) SASF (M)





ACT= C: LSR

Required

CC (M) ACT (M) BAN1 (M)

D/TSENT (M) DDD (M) IMPCON (M)

INIT-FAX NO. (M) IMPCON-TEL NO. (M) INIT (M)

INIT-TEL NO. (M) PG_OF_(M) PON (M) TOS (M)

REQTYP (M) SC (M)

Conditional

ALT-IMPCON-TEL NO. (M) AN (M) ATN (M)

> LOCQTY (M) LSCP (M)

NOR (M) PROJECT (M) RPON (M)

SUP (M) VER (M)

Optional

ALBR (M) ALT-IMPCON* (M) APPTIME-DDD (M)

DFDT (M) LSCP (M) MEU (M) REMARKS (M) RORD (M) VTA (M)

ACT= C: EU

Required

LOCNUM (M) NAME (M) PG_OF_(M)

PON (M)

Conditional

AN (M) ATN (M) DNUM (M)

DQTY (M) IWCON (M) IWCON-TEL NO. (M)

LD1 (M) LD2 (M) LD3 (M)

LV1 (M)

LV2 (M) LV3 (M) SANO (M) SASN (M) TC NAME (M) TC PER (M) TC TO PRI (M) TC TO SEC (M) VER (M)

Optional

ACC (M) DISC NBR* (M) IWO* (M)

LCON (M) LCON-TEL NO. (M) LOCNUM (M)

REMARKS (M) TC OPT* (M) WSOP (M)





ACT= D: LSR

Required

 ACT (M)
 BAN1 (M)
 CC (M)

 D/TSENT (M)
 DDD (M)
 INIT (M)

 INIT-FAX NO. (M)
 INIT-TEL NO. (M)
 PG_OF_ (M)

 PON (M)
 REQTYP (M)
 SC (M)

TOS (M)

Conditional

AN (M) ATN (M) LOCQTY (M)

NOR (M) RPON (M)

SUP (M) IMPCON-TEL No. (M) ALT-IMPCON-TEL NO.(M)

VER (M)

Optional

 ALT-IMPCON* (M)
 DFDT (M)
 IMPCON* (M)

 REMARKS (M)
 RORD (M)
 VTA (M)

ACT= D: EU

Required

CITY (M) NAME (M) PG_OF_ (M)

PON (M) STATE (M)

Conditional

AN (M) ATN (M)

 DNUM (M)
 DQTY (M)
 TC NAME (M)

 TC PER (M)
 TC TO PRI (M)
 TC TO SEC (M)

TCID (M) VER (M)

Optional

DISC NBR* (M) TC OPT* (M)

ACT= L: LSR

Required

 ACT (M)
 BAN1 (M)
 CC (M)

 D/TSENT (M)
 DDD (M)
 INIT (M)

 INIT-FAX NO. (M)
 INIT-TEL NO. (M)
 PG_OF_ (M)

 PON (M)
 REQTYP (M)
 SC (M)

TOS (M)



TC TO SEC (M)

VER (M)



ACT Tables: Regtyp P, BellSouth® Centrex®

Conditional

AN (M) ATN (M) LOCQTY (M) NOR (M) RPON (M) SUP (M)

VER (M)

Optional

RORD (M) REMARKS (M)

ACT= L: EU

Required

CITY (M) NAME (M) PG_OF_(M) PON (M) SASN (M) STATE (M)

ZIP (M)

Conditional

AAI (M) AN (M) ATN (M) LD1 (M) LD2 (M) LD3 (M) LV1 (M) LV2 (M) LV3 (M) SANO (M) SASD (M) SASF (M) SASS (M) SATH (M) TC OPT (M)

TC PER (M)

VER (M) TC TO PRI (M)

Optional

ACC (M) LCON (M) LCON-TEL NO. (M)

REMARKS (M)

ACT= N: LSR

Required

ACT (M) BAN1 (M) CC (M) DDD (M) IMPCON (M) D/TSENT (M)

IMPCON-TEL NO. (M) INIT (M) INIT-FAX NO. (M)

INIT-TEL NO. (M) PG_OF_(M) PON (M) REQTYP (M) TOS (M) SC (M)

VTA (M)

Conditional

ALT-IMPCON-TEL NO. (M) AN (M) ATN (M) LOCQTY (M) PROJECT (M) NOR (M) RPON (M) SUP (M)



ATTACHMENT SN91083858

ACT Tables: Regtyp P, BellSouth® Centrex®

Optional

ALBR (M) ALT-IMPCON* (M) APPTIME-DDD (M)

DFDT (M) LSCP (M) MEU (M)

REMARKS (M) RORD (M)

ACT= N: EU

Required

 CITY (M)
 LOCNUM (M)
 NAME (M)

 PG_OF_ (M)
 PON (M)
 SASN (M)

STATE (M) ZIP (M)

Conditional

AAI (M) AN (M) ATN (M)

EUA (M) IWCON (M) IWCON-TEL NO. (M)

 LD1 (M)
 LD2 (M)
 LD3 (M)

 LV1 (M)
 LV2 (M)
 LV3 (M)

 SANO (M)
 SASD (M)
 SASF (M)

 SASS (M)
 SATH (M)
 VER (M)

Optional

ACC (M) IWO* (M) LCON (M)

LCON-TEL NO. (M)

REMARKS (M) WSOP

ACT= S: LSR

Required

 ACT (M)
 BAN1 (M)
 CC (M)

 D/TSENT (M)
 DDD (M)
 INIT (M)

 INIT-FAX NO. (M)
 INIT-TEL NO. (M)
 PG_OF_ (M)

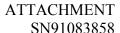
 PON (M)
 REQTYP (M)
 SC (M)

TOS (M)

Conditional

 AN (M)
 ATN (M)
 LOCQTY (M)

 NOR (M)
 RPON (M)
 SUP (M)





REMARKS (M) RORD (M)

ACT= S: EU

Required

 CITY (M)
 LOCNUM (M)
 NAME (M)

 PG_OF_ (M)
 PON (M)
 SASN (M)

STATE (M) ZIP (M)

Conditional

 AAI (M)
 LD1 (M)
 LD2 (M)

 LD3 (M)
 LV1 (M)
 LV2 (M)

 LV3 (M)
 SANO (M)
 SANO (M)

 SASD (M)
 SASS (M)
 SASS (M)

SATH (M) VER (M)

Optional

ACC (M) LCON (M) LCON-TEL NO. (M)

REMARKS (M)

ACT= T: LSR

Required

 ACT (M)
 BAN1 (M)
 CC (M)

 D/TSENT (M)
 DDD (M)
 DDDO (M)

 IMPCON (M)
 IMPCON-TEL NO. (M)
 INIT (M)

 INIT-FAX NO. (M)
 INIT-TEL NO. (M)
 PG_OF_ (M)

 PON (M)
 REQTYP (M)
 SC (M)

TOS (M)

Conditional

 ALT-IMPCON-TEL NO. (M)
 AN (M)
 ATN (M)

 LOCQTY (M)
 LSO (M)
 NOR (M)

 PROJECT (M)
 RPON (M)
 SUP (M)

VER (M)

Optional

ALBR (M) ALT-IMPCON* (M) APPTIME-DDD (M)

 DFDT (M)
 LSCP (M)
 MEU (M)

 REMARKS (M)
 RORD (M)
 VTA (M)





ACT= T: EU

| Required |
|----------|
|----------|

 CITY (M)
 LOCNUM (M)
 NAME (M)

 PG_OF_ (M)
 PON (M)
 SASN (M)

STATE (M) ZIP (M)

Conditional

AAI (M) AN (M) ATN (M) DNUM (M) DQTY (M) EUA (M) IWCON (M) IWCON-TEL NO. (M) LD1 (M) LD2 (M) LD3 (M) LV1 (M) LV2 (M) LV3 (M) SANO (M) SASD (M) SASF (M) SASS (M) SATH (M) TC NAME (M) TC PER (M) TC TO PRI (M) TC TO SEC (M) TCID (M)

VER (M)

Optional

ACC (M) DISC NBR* (M) IWO* (M)

LCON (M) LCON-TEL NO. (M) REMARKS (M)

TC OPT* (M) WSOP (M)

ACT= V: LSR

Required

 ACT (M)
 BAN1 (M)
 CC (M)

 D/TSENT (M)
 DDD (M)
 IMPCON (M)

 IMPCON-TEL NO. (M)
 INIT (M)
 INIT-FAX NO. (M)

 INIT-TEL NO. (M)
 MI (M)
 PG_OF_ (M)

 PON (M)
 REQTYP (M)
 SC (M)

TOS (M) VTA (M)

Conditional

 ALT-IMPCON-TEL NO. (M)
 AN (M)
 ATN (M)

 LOCQTY (M)
 MEU (M)
 NOR (M)

 PROJECT (M)
 RPON (M)
 SUP (M)





| | _ | 41 | _ | n | \sim |
|---|---|----|---|---|--------|
| U | μ | u | О | ш | a |

 ALT-IMPCON* (M)
 APPTIME-DDD (M)
 DFDT (M)

 LSCP (M)
 REMARKS (M)
 RORD (M)

ACT= V: EU

Required

 CITY (M)
 ELT (M)
 LOCNUM (M)

 NAME (M)
 PG_OF_ (M)
 PON (M)

 SASN (M)
 STATE (M)
 ZIP (M)

Conditional

 AAI (M)
 AN (M)
 ATN (M)

 DNUM (M)
 DQTY (M)
 EAN (M)

 EATN (M)
 EUA (M)
 FB-BILLNM (M)

 FB-CITY (M)
 FB-FLOOR (M)
 FB-ROOM (M)

 FB-STATE (M)
 FB-STREET (M)
 FB-ZIP CODE (M)

IWCON (M) IWCON-TEL NO. (M) LD1 (M) LD2 (M) LD3 (M) LV1 (M) LV2 (M) LV3 (M) SANO (M) SASD (M) SASF (M) SASS (M) TC PER (M) SATH (M) TC NAME (M) TC TO PRI (M) TC TO SEC (M) TCID (M)

TEL NO-FBCON (M) VER (M)

Optional

 ACC (M)
 DISC NBR* (M)
 EUMI (M)

 FBI* (M)
 IWO* (M)
 LCON (M)

 LCON-TEL NO. (M)
 REMARKS (M)
 TC OPT* (M)

WSOP (M)

ACT= W: LSR

Required

 ACT (M)
 BAN1 (M)
 CC (M)

 D/TSENT (M)
 DDD (M)
 INIT (M)

 INIT-FAX NO. (M)
 INIT-TEL NO. (M)
 PG_OF_ (M)

 PON (M)
 REQTYP (M)
 SC (M)

TOS (M)



ATTACHMENT SN91083858

ACT Tables: Reqtyp P, BellSouth® Centrex®

Conditional

AN (M) LOCQTY (M)

NOR (M) RPON (M) SUP (M)

VER (M)

Optional

REMARKS (M) RORD (M)

ACT= W: EU

Required

 CITY (M)
 LOCNUM (M)
 NAME (M)

 PG_OF_ (M)
 PON (M)
 SASN (M)

STATE (M) ZIP (M)

Conditional

AAI (M) ATN (M)

 EAN (M)
 EATN (M)
 FB-BILLNM (M)

 FB-CITY (M)
 FB-FLOOR (M)
 FB-ROOM (M)

 FB-SBILLNM (M)
 FB-STATE (M)
 FB-STREET (M)

 FB-ZIP CODE (M)
 LD1 (M)
 LD2 (M)

 LD3 (M)
 LV1 (M)
 LV2 (M)

 LV3 (M)
 SANO (M)
 SASD (M)

 SASF (M)
 SATH (M)

TEL NO-FBCON (M) VER (M)

Optional

ACC (M) FBI* (M) LCON (M)

LCON-TEL NO. (M) REMARKS (M)



The following tables show the Required, Conditional and Optional (R/C/O) fields on the valid forms/screens for this product. All unmentioned fields are either invalid, not applicable, prohibited or not supported. When fields are populated which are not supported

by BellSouth, these not supported fields will be ignored. Populating any other fields may result in a fatal reject or a clarification of the service request.

Please note the following codes:

- Optional fields marked with an asterisk (*) force at least one of the conditional fields to become required when populated.
- Fields used only for manual orders are followed by (M).
- Fields used only for electronic orders are followed by (E).
- For fields marked with a DOUBLE asterisk (**) please refer to the field in the Data Dictionary

for additional clarification.

See the Data Dictionary Section for additional information on each field.

ACT Tables: Regtyp P, ESSX®

ACT= B: LSR

SASS (M)

| Required ACT (M) | BAN1 (M) | CC (M) |
|-------------------------|------------------|------------|
| D/TSENT (M) | DDD (M) | INIT (M) |
| INIT-FAX NO. (M) | INIT-TEL NO. (M) | PG_OF_ (M) |
| PON (M) | REQTYP (M) | SC (M) |
| TOS (M) | | |
| <u>Conditional</u> | | |
| AN (M) | ATN (M) | LOCQTY (M) |
| NOR (M) | RPON (M) | SUP (M) |
| VER (M) | | |
| Optional REMARKS (M) | | |
| ACT= B: EU | | |
| Required | | |
| NAME (M) | PG_OF_ (M) | PON (M) |
| Conditional | | |
| AN (M) | ATN (M) | SANO (M) |
| SASD (M) | SASF (M) | SASN (M) |





ACT= C: LSR

Required

ACT (M) BAN1 (M) CC (M)

D/TSENT (M) DDD (M) IMPCON (M)

IMPCON-TEL NO. (M) INIT (M) INIT-FAX NO. (M)

 INIT-TEL NO. (M)
 PG_OF_ (M)
 PON (M)

 REQTYP (M)
 SC (M)
 TOS (M)

Conditional

ALT-IMPCON-TEL NO. (M) AN (M) ATN (M)

IMPCON-TEL NO. (M) LOCQTY (M) NOR (M) PROJECT (M)

RPON (M)

SUP (M) VER (M)

Optional

ALBR (M) ALT-IMPCON* (M) APPTIME-DDD (M)

 DFDT (M)
 LSCP (M)
 MEU (M)

 REMARKS (M)
 RORD (M)
 VTA (M)

ACT= C: EU

Required

LOCNUM (M) NAME (M) PG_OF_ (M)

PON (M)

Conditional

AN (M) ATN (M) DNUM (M)

DQTY (M) IWCON (M) IWCON-TEL NO. (M)

LD1 (M) LD2 (M)

LV1 (M)

 LV2 (M)
 LV3 (M)
 SANO (M)

 SASD (M)
 SASF (M)
 SASN (M)

 SASS (M)
 TC NAME (M)
 TC PER (M)

 TC TO PRI (M)
 TC TO SEC (M)
 VER (M)

Optional

 ACC (M)
 DISC NBR* (M)
 IWO* (M)

 LCON (M)
 LCON-TEL NO. (M)
 LOCNUM (M)

REMARKS (M) TC OPT* (M) WSOP (M)





ACT= D: LSR

Required

 ACT (M)
 BAN1 (M)
 CC (M)

 D/TSENT (M)
 DDD (M)
 INIT (M)

 INIT-FAX NO. (M)
 INIT-TEL NO. (M)
 PG_OF_ (M)

 PON (M)
 REQTYP (M)
 SC (M)

TOS (M)

Conditional

 AN (M)
 ATN (M)
 LOCQTY (M)

 NOR (M)
 RPON (M)
 SUP (M)

VER (M) ALT-IMPCON-TEL NO. (M) IMPCON-TEL NO. (M)

Optional

 ALT-IMPCON* (M)
 DFDT (M)
 IMPCON* (M)

 REMARKS (M)
 RORD (M)
 VTA (M)

ACT= D: EU

Required

CITY (M) NAME (M) PG_OF_ (M)

PON (M) STATE (M)

Conditional

AN (M) ATN (M)

 $\begin{array}{ccc} \mathsf{DNUM}\,(\mathsf{M}) & \mathsf{DQTY}\,(\mathsf{M}) & \mathsf{TC}\,\,\mathsf{NAME}\,(\mathsf{M}) \\ \mathsf{TC}\,\,\mathsf{PER}\,(\mathsf{M}) & \mathsf{TC}\,\,\mathsf{TO}\,\,\mathsf{PEI}\,(\mathsf{M}) & \mathsf{TC}\,\,\mathsf{TO}\,\,\mathsf{SEC}\,(\mathsf{M}) \end{array}$

TCID (M) VER (M)

Optional

DISC NBR* (M) TC OPT* (M)

ACT= L: LSR

Required

 ACT (M)
 BAN1 (M)
 CC (M)

 D/TSENT (M)
 DDD (M)
 INIT (M)

 INIT-FAX NO. (M)
 INIT-TEL NO. (M)
 PG_OF_ (M)

 PON (M)
 REQTYP (M)
 SC (M)

TOS (M)



ATTACHMENT SN91083858

ACT Tables: Regtyp P, ESSX®

Conditional

 AN (M)
 ATN (M)
 LOCQTY (M)

 NOR (M)
 RPON (M)
 SUP (M)

VER (M)

Optional

REMARKS (M) RORD (M)

ACT= L: EU

Required

 CITY (M)
 NAME (M)
 PG_OF_ (M)

 PON (M)
 SASN (M)
 STATE (M)

ZIP (M)

Conditional

AAI (M) AN (M) ATN (M)

TC OPT (M)

TC PER (M) TC TO SEC (M) VER (M)

Optional

ACC (M) LCON (M) LCON-TEL NO. (M)

REMARKS (M)

ACT= S: LSR

Required

 ACT (M)
 BAN1 (M)
 CC (M)

 D/TSENT (M)
 DDD (M)
 INIT (M)

 INIT-FAX NO. (M)
 INIT-TEL NO. (M)
 PG_OF_ (M)

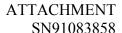
 PON (M)
 REQTYP (M)
 SC (M)

TOS (M)

Conditional

 AN (M)
 ATN (M)
 LOCQTY (M)

 NOR (M)
 RPON (M)
 SUP (M)





Optional

REMARKS (M) RORD (M)

ACT= S: EU

Required

 CITY (M)
 LOCNUM (M)
 NAME (M)

 PG_OF_ (M)
 PON (M)
 SASN (M)

STATE (M) ZIP (M)

Conditional

 AAI (M)
 LD1 (M)
 LD2 (M)

 LD3 (M)
 LV1 (M)
 LV2 (M)

 LV3 (M)
 SANO (M)
 SANO (M)

 SASD (M)
 SASS (M)
 SASS (M)

SATH (M) VER (M)

Optional

ACC (M) LCON (M) LCON-TEL NO. (M)

REMARKS (M)

ACT= T: LSR

Required

 ACT (M)
 BAN1 (M)
 CC (M)

 D/TSENT (M)
 DDD (M)
 DDDO (M)

 IMPCON (M)
 IMPCON-TEL NO. (M)
 INIT (M)

 INIT-FAX NO. (M)
 INIT-TEL NO. (M)
 PG_OF_ (M)

 PON (M)
 REQTYP (M)
 SC (M)

TOS (M)

Conditional

 ALT-IMPCON-TEL NO. (M)
 AN (M)
 ATN (M)

 LOCQTY (M)
 LSO (M)
 NOR (M)

 PROJECT (M)
 RPON (M)
 SUP (M)

VER (M)

Optional

ALBR (M) ALT-IMPCON* (M) APPTIME-DDD (M)

 DFDT (M)
 LSCP (M)
 MEU (M)

 REMARKS (M)
 RORD (M)
 VTA (M)





ACT= T: EU

Required

 CITY (M)
 LOCNUM (M)
 NAME (M)

 PG_OF_ (M)
 PON (M)
 SASN (M)

STATE (M) ZIP (M)

Conditional

AAI (M) AN (M) ATN (M) DNUM (M) DQTY (M) EUA (M) IWCON (M) IWCON-TEL NO. (M) LD1 (M) LD2 (M) LD3 (M) LV1 (M) LV2 (M) LV3 (M) SANO (M) SASD (M) SASF (M) SASS (M) SATH (M) TC NAME (M) TC PER (M)

TC TO PRI (M) TC TO SEC (M) TCID (M)

VER (M)

Optional

ACC (M) DISC NBR* (M) IWO* (M)

LCON (M) LCON-TEL NO. (M) REMARKS (M)

TC OPT* (M) WSOP (M)

ACT= V: LSR

Required

ACT (M) BAN1 (M) CC (M)

 D/TSENT (M)
 DDD (M)
 IMPCON (M)

 IMPCON-TEL NO. (M)
 INIT (M)
 INIT-FAX NO. (M)

 INIT-TEL NO. (M)
 MI (M)
 PG_OF_ (M)

PON (M) REQTYP (M) SC (M)

TOS (M) VTA (M)

Conditional

 ALT-IMPCON-TEL NO. (M)
 AN (M)
 ATN (M)

 LOCQTY (M)
 MEU (M)
 NOR (M)

 PROJECT (M)
 RPON (M)
 SUP (M)





| | nı | ın | а |
|---|----|-------|---|
| • | P | 4 | u |

 ALT-IMPCON* (M)
 APPTIME-DDD (M)
 DFDT (M)

 LSCP (M)
 REMARKS (M)
 RORD (M)

ACT= V: EU

Required

 CITY (M)
 ELT (M)
 LOCNUM (M)

 NAME (M)
 PG_OF_ (M)
 PON (M)

 SASN (M)
 STATE (M)
 ZIP (M)

Conditional

 AAI (M)
 AN (M)
 ATN (M)

 DNUM (M)
 DQTY (M)
 EAN (M)

 EATN (M)
 EUA (M)
 FB-BILLNM (M)

 FB-CITY (M)
 FB-FLOOR (M)
 FB-ROOM (M)

 FB-STATE (M)
 FB-STREET (M)
 FB-ZIP CODE (M)

IWCON (M) IWCON-TEL NO. (M) LD1 (M) LD2 (M) LD3 (M) LV1 (M) LV2 (M) LV3 (M) SANO (M) SASD (M) SASF (M) SASS (M) SATH (M) TC NAME (M) TC PER (M) TC TO PRI (M) TC TO SEC (M) TCID (M) TEL NO-FBCON (M) VER (M) LSCP (M)

Optional

 ACC (M)
 DISC NBR* (M)
 EUMI (M)

 FBI* (M)
 IWO* (M)
 LCON (M)

 LCON-TEL NO. (M)
 REMARKS (M)
 TC OPT* (M)

WSOP (M)

ACT= W: LSR

Required

 ACT (M)
 BAN1 (M)
 CC (M)

 D/TSENT (M)
 DDD (M)
 INIT (M)

 INIT-FAX NO. (M)
 INIT-TEL NO. (M)
 PG_OF_ (M)

 PON (M)
 REQTYP (M)
 SC (M)

TOS (M)



ATTACHMENT SN91083858

ACT Tables: Regtyp P, ESSX®

Conditional

 AN (M)
 ATN (M)
 LOCQTY (M)

 NOR (M)
 RPON (M)
 SUP (M)

VER (M)

Optional

REMARKS (M) RORD (M)

ACT= W: EU

Required

 CITY (M)
 LOCNUM (M)
 NAME (M)

 PG_OF_ (M)
 PON (M)
 SASN (M)

STATE (M) ZIP (M)

Conditional

AAI (M) ATN (M)

 EAN (M)
 EATN (M)
 FB-BILLNM (M)

 FB-CITY (M)
 FB-FLOOR (M)
 FB-ROOM (M)

 FB-SBILLNM (M)
 FB-STATE (M)
 FB-STREET (M)

 FB-ZIP CODE (M)
 LD1 (M)
 LD2 (M)

 LD3 (M)
 LV1 (M)
 LV2 (M)

 LV3 (M)
 SANO (M)
 SASD (M)

 SASF (M)
 SATH (M)

TEL NO-FBCON (M) VER (M)

Optional

ACC (M) FBI* (M) LCON (M)

LCON-TEL NO. (M) REMARKS (M)



The following tables show the Required, Conditional and Optional (R/C/O) fields on the valid forms/screens for this product. All unmentioned fields are either invalid, not applicable, prohibited or not supported. When fields are populated which are not supported

by BellSouth, these not supported fields will be ignored. Populating any other fields may result in a fatal reject or a clarification of the service request.

Please note the following codes:

- Optional fields marked with an asterisk (*) force at least one of the conditional fields to become required when populated.
- Fields used only for manual orders are followed by (M).
- Fields used only for electronic orders are followed by (E).
- For fields marked with a DOUBLE asterisk (**) please refer to the field in the Data Dictionary


for additional clarification.

See the Data Dictionary Section for additional information on each field.

ACT Tables: Regtyp P, MultiServ® / MultiServ PLUS®

ACT= B: LSR

| Required | | |
|-------------------------|------------------|------------|
| ACT (M) | BAN1 (M) | CC (M) |
| D/TSENT (M) | DDD (M) | INIT (M) |
| INIT-FAX NO. (M) | INIT-TEL NO. (M) | PG_OF_ (M) |
| PON (M) | REQTYP (M) | SC (M) |
| TOS (M) | | |
| <u>Conditional</u> | | |
| AN (M) | ATN (M) | LOCQTY (M) |
| NOR (M) | RPON (M) | SUP (M) |
| VER (M) | | |
| Optional REMARKS (M) | | |
| ACT= B: EU | | |
| Required | | |
| NAME (M) | PG_OF_ (M) | PON (M) |
| <u>Conditional</u> | | |
| AN (M) | ATN (M) | SANO (M) |
| SASD (M) | SASF (M) | SASS (M) |
| | | |





ACT= C: LSR

Required

ACT (M) BAN1 (M) CC (M)

D/TSENT (M) DDD (M) IMPCON (M)

IMPCON-TEL NO. (M) INIT-FAX NO. (M)

 INIT-TEL NO. (M)
 PG_OF_ (M)
 PON (M)

 REQTYP (M)
 SC (M)
 TOS (M)

Conditional

 ALT-IMPCON-TEL NO. (M)
 AN (M)
 ATN (M)

 IMPCON-TEL NO. (M)
 LOCQTY (M)
 LSCP (M)

 NOR (M)
 PROJECT (M)
 RPON (M)

SUP (M) VER (M)

Optional

ALBR (M) ALT-IMPCON* (M) APPTIME-DDD (M)

 DFDT (M)
 LSCP (M)
 MEU (M)

 REMARKS (M)
 RORD (M)
 VTA (M)

ACT= C: EU

Required

LOCNUM (M) NAME (M) PG_OF_ (M)

PON (M)

Conditional

AN (M) ATN (M) DNUM (M)

DQTY (M) IWCON (M) IWCON-TEL NO. (M)

LD1 (M) LD2 (M)

LV1 (M)

 LV2 (M)
 LV3 (M)
 SANO (M)

 SASN (M)
 TC NAME (M)
 TC PER (M)

 TC TO PRI (M)
 TC TO SEC (M)
 VER (M)

Optional

 ACC (M)
 DISC NBR* (M)
 IWO* (M)

 LCON (M)
 LCON-TEL NO. (M)
 LOCNUM (M)

REMARKS (M) TC OPT* (M) WSOP (M)





ACT= D: LSR

Required

 ACT (M)
 BAN1 (M)
 CC (M)

 D/TSENT (M)
 DDD (M)
 INIT (M)

 INIT-FAX NO. (M)
 INIT-TEL NO. (M)
 PG_OF_ (M)

 PON (M)
 REQTYP (M)
 SC (M)

TOS (M)

Conditional

 AN (M)
 ATN (M)
 LOCQTY (M)

 NOR (M)
 RPON (M)
 SUP (M)

VER (M)

Optional

 ALT-IMPCON* (M)
 DFDT (M)
 IMPCON* (M)

 REMARKS (M)
 RORD (M)
 VTA (M)

ACT= D: EU

Required

CITY (M) NAME (M) PG_OF_ (M)

PON (M) STATE (M)

Conditional

AN (M) ATN (M)

 $\begin{array}{ccc} \mathsf{DNUM}\,(\mathsf{M}) & \mathsf{DQTY}\,(\mathsf{M}) & \mathsf{TC}\,\,\mathsf{NAME}\,(\mathsf{M}) \\ \mathsf{TC}\,\,\mathsf{PER}\,(\mathsf{M}) & \mathsf{TC}\,\,\mathsf{TO}\,\,\mathsf{PRI}\,(\mathsf{M}) & \mathsf{TC}\,\,\mathsf{TO}\,\,\mathsf{SEC}\,(\mathsf{M}) \end{array}$

TCID (M) VER (M)

Optional

DISC NBR* (M) TC OPT* (M)

ACT= L: LSR

Required

 ACT (M)
 BAN1 (M)
 CC (M)

 D/TSENT (M)
 DDD (M)
 INIT (M)

 INIT-FAX NO. (M)
 INIT-TEL NO. (M)
 PG_OF_ (M)

 PON (M)
 REQTYP (M)
 SC (M)

TOS (M)





Conditional

 AN (M)
 ATN (M)
 LOCQTY (M)

 NOR (M)
 RPON (M)
 SUP (M)

VER (M)

Optional

REMARKS (M) RORD (M)

ACT= L: EU

Required

 CITY (M)
 NAME (M)
 PG_OF_ (M)

 PON (M)
 SASN (M)
 STATE (M)

ZIP (M)

Conditional

AAI (M) AN (M) ATN (M) LD1 (M) LD2 (M) LD3 (M) LV1 (M) LV2 (M) LV3 (M) SANO (M) SASD (M) SASF (M) SASS (M) SATH (M) TC OPT (M) TC PER (M) TC TO SEC (M) VER (M)

Optional

ACC (M) LCON (M) LCON-TEL NO. (M)

REMARKS (M)

ACT= N: LSR

Required

 ACT (M)
 BAN1 (M)
 CC (M)

 D/TSENT (M)
 DDD (M)
 IMPCON (M)

 IMPCON-TEL NO. (M)
 INIT (M)
 INIT-FAX NO. (M)

 INIT-TEL NO. (M)
 PG_OF_ (M)
 PON (M)

 REQTYP (M)
 SC (M)
 TOS (M)

VTA (M)

Conditional

 ALT-IMPCON-TEL NO. (M)
 AN (M)
 ATN (M)

 LOCQTY (M)
 NOR (M)
 PROJECT (M)

 RPON (M)
 SUP (M)
 VER (M)

MEU VTA



ATTACHMENT SN91083858

ACT Tables: Regtyp P, MultiServ® / MultiServ PLUS®

Optional

ALBR (M) ALT-IMPCON* (M) APPTIME-DDD (M)

DFDT (M) LSCP (M) MEU (M)

REMARKS (M) RORD (M)

ACT= N: EU

Required

CITY (M) LOCNUM (M) NAME (M) PG_OF_(M) PON (M) SASN (M)

STATE (M) ZIP (M)

Conditional

AAI (M) AN (M) ATN (M)

EUA (M) IWCON (M) IWCON-TEL NO. (M)

LD1 (M) LD2 (M)

LD3 (M)

LV1 (M) LV2 (M)

> LV3 (M) SANO (M)

SASD (M) SASF (M)

SASS (M) VER (M) SATH (M)

Optional

ACC (M) IWO* (M) LCON (M) WSOP (M)

LCON-TEL NO. (M) REMARKS (M)

ACT= S: LSR


Required

CC (M) ACT (M) BAN1 (M) INIT (M) D/TSENT (M) DDD (M) INIT-FAX NO. (M) INIT-TEL NO. (M) PG_OF_(M) PON (M) REQTYP (M) SC (M)

TOS (M)

Conditional

AN (M) LOCQTY (M) ATN (M) NOR (M) RPON (M) SUP (M)





Optional

REMARKS (M) RORD (M)

ACT= S: EU

Required

 CITY (M)
 LOCNUM (M)
 NAME (M)

 PG_OF_ (M)
 PON (M)
 SASN (M)

STATE (M) ZIP (M)

Conditional

AAI (M) LD1 (M) LD2 (M)
LD3 (M) LV1 (M) LV2 (M)

LV3 (M) SANO (M)

SASD (M) SASF (M) SASS (M)

SATH (M) VER (M)

Optional

ACC (M) LCON (M) LCON-TEL NO. (M)

REMARKS (M)

ACT= T: LSR

Required

 ACT (M)
 BAN1 (M)
 CC (M)

 D/TSENT (M)
 DDD (M)
 DDDO (M)

 IMPCON (M)
 IMPCON-TEL NO. (M)
 INIT (M)

 INIT-FAX NO. (M)
 INIT-TEL NO. (M)
 PG_OF_ (M)

 PON (M)
 REQTYP (M)
 SC (M)

TOS (M)

Conditional

 ALT-IMPCON-TEL NO. (M)
 AN (M)
 ATN (M)

 LOCQTY (M)
 LSO (M)
 NOR (M)

 PROJECT (M)
 RPON (M)
 SUP (M)

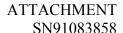
VER (M)

Optional

ALBR (M) ALT-IMPCON* (M) APPTIME-DDD (M)

 DFDT (M)
 LSCP (M)
 MEU (M)

 REMARKS (M)
 RORD (M)
 VTA (M)





ACT= T: EU

Required

LOCNUM (M) NAME (M) CITY (M) PG_OF_(M) PON (M) SASN (M)

STATE (M) ZIP (M)

Conditional

AAI (M) AN (M) ATN (M) DNUM (M) DQTY (M) EUA (M) IWCON (M) IWCON-TEL NO. (M) LD1 (M) LD2 (M) LD3 (M) LV1 (M) LV2 (M) LV3 (M) SANO (M) SASD (M) SASF (M) SASS (M) SATH (M) TC NAME (M) TC PER (M)

TC TO PRI (M) TC TO SEC (M) TCID (M)

VER (M)

Optional

ACC (M) DISC NBR* (M) IWO* (M)

LCON (M) LCON-TEL NO. (M) REMARKS (M)

TC OPT* (M) WSOP (M)

ACT= V: LSR

Required

ACT (M) BAN1 (M) CC (M)

D/TSENT (M) DDD (M) IMPCON (M)

IMPCON-TEL NO. (M) INIT (M) INIT-FAX NO. (M)

INIT-TEL NO. (M) MI (M) MI (M)

PON (M) PG_OF_(M) REQTYP (M)

SC (M) TOS (M) VTA (M)

Conditional

ALT-IMPCON-TEL NO. (M) AN (M) ATN (M) LOCQTY (M) MEU (M) NOR (M) PROJECT (M) RPON (M) SUP (M)





| 0 | pf | tio | nal |
|---|----|-----|-----|
| | | | |

 ALT-IMPCON* (M)
 APPTIME-DDD (M)
 DFDT (M)

 LSCP (M)
 REMARKS (M)
 RORD (M)

ACT= V: EU

Required

 CITY (M)
 ELT (M)
 LOCNUM (M)

 NAME (M)
 PG_OF_ (M)
 PON (M)

 SASN (M)
 STATE (M)
 ZIP (M)

Conditional

 AAI (M)
 AN (M)
 ATN (M)

 DNUM (M)
 DQTY (M)
 EAN (M)

 EATN (M)
 EUA (M)
 FB-BILLNM (M)

 FB-CITY (M)
 FB-FLOOR (M)
 FB-ROOM (M)

 FB-STATE (M)
 FB-STREET (M)
 FB-ZIP CODE (M)

IWCON (M) IWCON-TEL NO. (M) LD1 (M) LD2 (M) LD3 (M) LV1 (M) LV2 (M) LV3 (M) SANO (M) SASD (M) SASF (M) SASS (M) TC PER (M) SATH (M) TC NAME (M) TC TO PRI (M) TC TO SEC (M) TCID (M)

TEL NO-FBCON (M) VER (M)

Optional

 ACC (M)
 DISC NBR* (M)
 EUMI (M)

 FBI* (M)
 IWO* (M)
 LCON (M)

 LCON-TEL NO. (M)
 REMARKS (M)
 TC OPT* (M)

WSOP (M)

ACT= W: LSR

Required

 ACT (M)
 BAN1 (M)
 CC (M)

 D/TSENT (M)
 DDD (M)
 INIT (M)

 INIT-FAX NO. (M)
 INIT-TEL NO. (M)
 PG_OF_ (M)

 PON (M)
 REQTYP (M)
 SC (M)

TOS (M)





Conditional

 AN (M)
 ATN (M)
 LOCQTY (M)

 NOR (M)
 RPON (M)
 SUP (M)

VER (M)

Optional

REMARKS (M) RORD (M)

ACT= W: EU

Required

 CITY (M)
 LOCNUM (M)
 NAME (M)

 PG_OF_ (M)
 PON (M)
 SASN (M)

STATE (M) ZIP (M)

Conditional

 $\mathsf{AAI}\,(\mathsf{M}) \qquad \qquad \mathsf{AN}\,(\mathsf{M}) \qquad \qquad \mathsf{ATN}\,(\mathsf{M})$

 EAN (M)
 EATN (M)
 FB-BILLNM (M)

 FB-CITY (M)
 FB-FLOOR (M)
 FB-ROOM (M)

 FB-SBILLNM (M)
 FB-STATE (M)
 FB-STREET (M)

 FB-ZIP CODE (M)
 LD1 (M)
 LD2 (M)

 LD3 (M)
 LV1 (M)
 LV2 (M)

 LV3 (M)
 SANO (M)
 SASD (M)

 SASF (M)
 SATH (M)

TEL NO-FBCON (M) VER (M)

Optional

ACC (M) FBI* (M) LCON (M)

LCON-TEL NO. (M) REMARKS (M)



The following tables show the Required, Conditional and Optional (R/C/O) fields on the valid forms/screens for this product. All unmentioned fields are either invalid, not applicable, prohibited or not supported. When fields are populated which are not supported

by BellSouth, these not supported fields will be ignored. Populating any other fields may result in a fatal reject or a clarification of the service request.

Please note the following codes:

- Optional fields marked with an asterisk (*) force at least one of the conditional fields to become required when populated.
- Fields used only for manual orders are followed by (M).
- Fields used only for electronic orders are followed by (E).
- For fields marked with a DOUBLE asterisk (**) please refer to the field in the Data Dictionary

for additional clarification.

See the Data Dictionary Section for additional information on each field.

ACT Tables: Regtyp P, MultiServ® / MultiServ PLUS®

ACT= B: LSR

| Required | | |
|-------------------------|------------------|------------|
| ACT (M) | BAN1 (M) | CC (M) |
| D/TSENT (M) | DDD (M) | INIT (M) |
| INIT-FAX NO. (M) | INIT-TEL NO. (M) | PG_OF_ (M) |
| PON (M) | REQTYP (M) | SC (M) |
| TOS (M) | | |
| <u>Conditional</u> | | |
| AN (M) | ATN (M) | LOCQTY (M) |
| NOR (M) | RPON (M) | SUP (M) |
| VER (M) | | |
| Optional REMARKS (M) | | |
| ACT= B: EU | | |
| Required | | |
| NAME (M) | PG_OF_ (M) | PON (M) |
| <u>Conditional</u> | | |
| AN (M) | ATN (M) | SANO (M) |
| SASD (M) | SASF (M) | SASS (M) |
| | | |





ACT= C: LSR

Required

CC (M) ACT (M) BAN1 (M)

D/TSENT (M) DDD (M) IMPCON (M)

INIT-FAX NO. (M) IMPCON-TEL NO. (M) INIT (M)

INIT-TEL NO. (M) PG_OF_(M) PON (M) TOS (M)

REQTYP (M) SC (M)

Conditional

ALT-IMPCON-TEL NO. (M) AN (M) ATN (M) IMPCON-TEL NO. (M) LOCQTY (M) LSCP (M) NOR (M) PROJECT (M) RPON (M)

SUP (M) VER (M)

Optional

ALBR (M) ALT-IMPCON* (M) APPTIME-DDD (M)

DFDT (M) LSCP (M) MEU (M) REMARKS (M) RORD (M) VTA (M)

ACT= C: EU

Required

LOCNUM (M) NAME (M) PG_OF_(M)

PON (M)

Conditional

AN (M) ATN (M) DNUM (M)

DQTY (M) IWCON (M) IWCON-TEL NO. (M)

LD1 (M) LD2 (M) LD3 (M)

LV1 (M)

LV2 (M) LV3 (M) SANO (M) SASN (M) TC NAME (M) TC PER (M) TC TO PRI (M) TC TO SEC (M) VER (M)

Optional

ACC (M) DISC NBR* (M) IWO* (M)

LCON (M) LCON-TEL NO. (M) LOCNUM (M)

REMARKS (M) TC OPT* (M) WSOP (M)





ACT= D: LSR

Required

 ACT (M)
 BAN1 (M)
 CC (M)

 D/TSENT (M)
 DDD (M)
 INIT (M)

 INIT-FAX NO. (M)
 INIT-TEL NO. (M)
 PG_OF_ (M)

 PON (M)
 REQTYP (M)
 SC (M)

TOS (M)

Conditional

 AN (M)
 ATN (M)
 LOCQTY (M)

 NOR (M)
 RPON (M)
 SUP (M)

VER (M)

Optional

 ALT-IMPCON* (M)
 DFDT (M)
 IMPCON* (M)

 REMARKS (M)
 RORD (M)
 VTA (M)

ACT= D: EU

Required

CITY (M) NAME (M) PG_OF_ (M)

PON (M) STATE (M)

Conditional

AN (M) ATN (M)

 $\begin{array}{ccc} \mathsf{DNUM}\,(\mathsf{M}) & \mathsf{DQTY}\,(\mathsf{M}) & \mathsf{TC}\,\,\mathsf{NAME}\,(\mathsf{M}) \\ \mathsf{TC}\,\,\mathsf{PER}\,(\mathsf{M}) & \mathsf{TC}\,\,\mathsf{TO}\,\,\mathsf{PRI}\,(\mathsf{M}) & \mathsf{TC}\,\,\mathsf{TO}\,\,\mathsf{SEC}\,(\mathsf{M}) \end{array}$

TCID (M) VER (M)

Optional

DISC NBR* (M) TC OPT* (M)

ACT= L: LSR

Required

 ACT (M)
 BAN1 (M)
 CC (M)

 D/TSENT (M)
 DDD (M)
 INIT (M)

 INIT-FAX NO. (M)
 INIT-TEL NO. (M)
 PG_OF_ (M)

 PON (M)
 REQTYP (M)
 SC (M)

TOS (M)





Conditional

 AN (M)
 ATN (M)
 LOCQTY (M)

 NOR (M)
 RPON (M)
 SUP (M)

VER (M)

Optional

REMARKS (M) RORD (M)

ACT= L: EU

Required

 CITY (M)
 NAME (M)
 PG_OF_ (M)

 PON (M)
 SASN (M)
 STATE (M)

ZIP (M)

Conditional

AAI (M) AN (M) ATN (M) LD1 (M) LD2 (M) LD3 (M) LV1 (M) LV2 (M) LV3 (M) SANO (M) SASD (M) SASF (M) SASS (M) SATH (M) TC OPT (M) TC PER (M) TC TO SEC (M) VER (M)

Optional

ACC (M) LCON (M) LCON-TEL NO. (M)

REMARKS (M)

ACT= N: LSR

Required

 ACT (M)
 BAN1 (M)
 CC (M)

 D/TSENT (M)
 DDD (M)
 IMPCON (M)

 IMPCON-TEL NO. (M)
 INIT (M)
 INIT-FAX NO. (M)

 INIT-TEL NO. (M)
 PG_OF_ (M)
 PON (M)

 REQTYP (M)
 SC (M)
 TOS (M)

VTA (M)

Conditional

 ALT-IMPCON-TEL NO. (M)
 AN (M)
 ATN (M)

 LOCQTY (M)
 NOR (M)
 PROJECT (M)

 RPON (M)
 SUP (M)
 VER (M)

MEU VTA



ATTACHMENT SN91083858

ACT Tables: Regtyp P, MultiServ® / MultiServ PLUS®

Optional

ALBR (M) ALT-IMPCON* (M) APPTIME-DDD (M)

DFDT (M) LSCP (M) MEU (M)

REMARKS (M) RORD (M)

ACT= N: EU

Required

 CITY (M)
 LOCNUM (M)
 NAME (M)

 PG_OF_ (M)
 PON (M)
 SASN (M)

STATE (M) ZIP (M)

Conditional

 $\mathsf{AAI}\,(\mathsf{M}) \qquad \qquad \mathsf{AN}\,(\mathsf{M}) \qquad \qquad \mathsf{ATN}\,(\mathsf{M})$

EUA (M) IWCON (M) IWCON-TEL NO. (M)

LD1 (M) LD2 (M)

LD3 (M)

LV1 (M) LV2 (M)

LV3 (M)

 SANO (M)
 SASD (M)
 SASF (M)

 SASS (M)
 SATH (M)
 VER (M)

Optional

 ACC (M)
 IWO* (M)
 LCON (M)

 LCON-TEL NO. (M)
 REMARKS (M)
 WSOP (M)

ACT= S: LSR

Required

 ACT (M)
 BAN1 (M)
 CC (M)

 D/TSENT (M)
 DDD (M)
 INIT (M)

 INIT-FAX NO. (M)
 INIT-TEL NO. (M)
 PG_OF_ (M)


 PON (M)
 REQTYP (M)
 SC (M)

TOS (M)

Conditional

 AN (M)
 ATN (M)
 LOCQTY (M)

 NOR (M)
 RPON (M)
 SUP (M)





Optional

REMARKS (M) RORD (M)

ACT= S: EU

Required

 CITY (M)
 LOCNUM (M)
 NAME (M)

 PG_OF_ (M)
 PON (M)
 SASN (M)

STATE (M) ZIP (M)

Conditional

AAI (M) LD1 (M) LD2 (M)
LD3 (M) LV1 (M) LV2 (M)

LV3 (M) SANO (M)

SASD (M) SASF (M) SASS (M)

SATH (M) VER (M)

Optional

ACC (M) LCON (M) LCON-TEL NO. (M)

REMARKS (M)

ACT= T: LSR

Required

 ACT (M)
 BAN1 (M)
 CC (M)

 D/TSENT (M)
 DDD (M)
 DDDO (M)

 IMPCON (M)
 IMPCON-TEL NO. (M)
 INIT (M)

 INIT-FAX NO. (M)
 INIT-TEL NO. (M)
 PG_OF_ (M)

 PON (M)
 REQTYP (M)
 SC (M)

TOS (M)

Conditional

 ALT-IMPCON-TEL NO. (M)
 AN (M)
 ATN (M)

 LOCQTY (M)
 LSO (M)
 NOR (M)

 PROJECT (M)
 RPON (M)
 SUP (M)


VER (M)

Optional

ALBR (M) ALT-IMPCON* (M) APPTIME-DDD (M)

 DFDT (M)
 LSCP (M)
 MEU (M)

 REMARKS (M)
 RORD (M)
 VTA (M)





ACT= T: EU

Required

LOCNUM (M) NAME (M) CITY (M) PG_OF_(M) PON (M) SASN (M)

STATE (M) ZIP (M)

Conditional

AAI (M) AN (M) ATN (M) DNUM (M) DQTY (M) EUA (M) IWCON (M) IWCON-TEL NO. (M) LD1 (M) LD2 (M) LD3 (M) LV1 (M) LV2 (M) LV3 (M) SANO (M) SASD (M) SASF (M) SASS (M) SATH (M) TC NAME (M) TC PER (M)

TC TO PRI (M) TC TO SEC (M) TCID (M)

VER (M)

Optional

ACC (M) DISC NBR* (M) IWO* (M)

LCON (M) LCON-TEL NO. (M) REMARKS (M)

TC OPT* (M) WSOP (M)

ACT= V: LSR

Required

ACT (M) BAN1 (M) CC (M)

D/TSENT (M) DDD (M) IMPCON (M)

IMPCON-TEL NO. (M) INIT (M) INIT-FAX NO. (M)

INIT-TEL NO. (M) MI (M) MI (M)

PON (M) PG_OF_(M) REQTYP (M)

SC (M) TOS (M) VTA (M)

Conditional

ALT-IMPCON-TEL NO. (M) AN (M) ATN (M) LOCQTY (M) MEU (M) NOR (M) PROJECT (M) RPON (M) SUP (M)





ACT Tables: Regtyp P, MultiServ® / MultiServ PLUS®

| 0 | pt | tio | nal |
|---|----|-----|-----|
| | | | |

 ALT-IMPCON* (M)
 APPTIME-DDD (M)
 DFDT (M)

 LSCP (M)
 REMARKS (M)
 RORD (M)

ACT= V: EU

Required

 CITY (M)
 ELT (M)
 LOCNUM (M)

 NAME (M)
 PG_OF_ (M)
 PON (M)

 SASN (M)
 STATE (M)
 ZIP (M)

Conditional

 AAI (M)
 AN (M)
 ATN (M)

 DNUM (M)
 DQTY (M)
 EAN (M)

 EATN (M)
 EUA (M)
 FB-BILLNM (M)

 FB-CITY (M)
 FB-FLOOR (M)
 FB-ROOM (M)

 FB-STATE (M)
 FB-STREET (M)
 FB-ZIP CODE (M)

IWCON (M) IWCON-TEL NO. (M) LD1 (M) LD2 (M) LD3 (M) LV1 (M) LV2 (M) LV3 (M) SANO (M) SASD (M) SASF (M) SASS (M) TC PER (M) SATH (M) TC NAME (M) TC TO PRI (M) TC TO SEC (M) TCID (M)

TEL NO-FBCON (M) VER (M)

Optional

 ACC (M)
 DISC NBR* (M)
 EUMI (M)

 FBI* (M)
 IWO* (M)
 LCON (M)

 LCON-TEL NO. (M)
 REMARKS (M)
 TC OPT* (M)

WSOP (M)

ACT= W: LSR

Required

 ACT (M)
 BAN1 (M)
 CC (M)

 D/TSENT (M)
 DDD (M)
 INIT (M)

 INIT-FAX NO. (M)
 INIT-TEL NO. (M)
 PG_OF_ (M)

 PON (M)
 REQTYP (M)
 SC (M)

TOS (M)





ACT Tables: Regtyp P, MultiServ® / MultiServ PLUS®

Conditional

 AN (M)
 ATN (M)
 LOCQTY (M)

 NOR (M)
 RPON (M)
 SUP (M)

VER (M)

Optional

REMARKS (M) RORD (M)

ACT= W: EU

Required

 CITY (M)
 LOCNUM (M)
 NAME (M)

 PG_OF_ (M)
 PON (M)
 SASN (M)

STATE (M) ZIP (M)

Conditional

 $\mathsf{AAI}\,(\mathsf{M}) \qquad \qquad \mathsf{AN}\,(\mathsf{M}) \qquad \qquad \mathsf{ATN}\,(\mathsf{M})$

 EAN (M)
 EATN (M)
 FB-BILLNM (M)

 FB-CITY (M)
 FB-FLOOR (M)
 FB-ROOM (M)

 FB-SBILLNM (M)
 FB-STATE (M)
 FB-STREET (M)

 FB-ZIP CODE (M)
 LD1 (M)
 LD2 (M)

 LD3 (M)
 LV1 (M)
 LV2 (M)

 LV3 (M)
 SANO (M)
 SASD (M)

 SASF (M)
 SATH (M)

TEL NO-FBCON (M) VER (M)

Optional

ACC (M) FBI* (M) LCON (M)

LCON-TEL NO. (M) REMARKS (M)



CCP 1389 Attachment Listed Below

4Reqtyp N

1.1DID Resale Service

1.1.1 Product Listing

DID/DOD/PBX

BellSouth utilizes a modified version of the OBF LSOG 6/ELMS 6 DID/DOD/PBX form/screen effective with the ELMS 6 implementation. This new and improved form allows ordering for the following platforms (UNE Port, UNE P and Resale) utilizing REQTYP N for all three products.

The P (Product) field on the LSR identifies the type of platform product being ordered (e.g., Resale).

Form Restriction:

<u>Separate forms/screens are required for each platform (EX: Resale, UNE Port and UNE P may not be combined on the same LSR request)</u>

Form Attributes:

The form is uniquely divided into sections, which accommodate the following ordering scenarios:

- -Telephone number requests
- -Trunk Requests
- -Trunk and Telephone number requests

Form Structure

Common Section-This section contains fields that are specific to both trunks and telephone numbers and is always required. The AD field in this section determines whether the TNA, TACT, or TACT/TNA R/C/O table is used to complete the LSR package.

Telephone Number Section-This section is used to order blocks or individual telephone numbers for DID/DOD, when no trunk or other service order activity is involved.

Trunk Service Detail Section-The trunk detail section is used to order trunks.

<u>Feature Section</u>-This section may be used in conjunction with the trunk section and is not applicable for the telephone number section.

<u>Transfer of Calls Detail Section-This section may be used in conjunction with the Telephone</u> Number or Trunk Service Detail Section.

The R/C/O tables are divided into the following categories:



TNA- Telephone Number Section

TACT-Trunk Service Detail Section

TACT/TNA-Telephone Number Section and Trunk Detail Section

Note: The Common Section, Feature Section, and Transfer of Calls Detail Section fields are incorporated in the appropriate TNA, TACT or a combination of TNS/TACT.

| | Forms/Screens for DID/DOD/PBX |
|------------|-------------------------------|
| <u>AD</u> | <u>A</u> |
| <u>TNA</u> | NCDVWX |

| | Forms/Screens for DID/DOD/PBX |
|-------------|-------------------------------|
| <u>AD</u> | <u>B</u> |
| <u>TACT</u> | NCDVWXP |

| | Forms/Screens for DID/DOD/PBX |
|-----------|-------------------------------|
| <u>AD</u> | <u>C</u> |
| TACT/TNA | NCDVWXP |

NOTE: When the AD is C both TNA and TACT is applicable. Use the R/C/O Tables at the TNA and TACT level to complete the form.

Product Description

This section provides a brief description of the product by platform (i.e. Resale, UNE-P etc...)

DID Resale

Direct Inward Dialing (DID) service is an inward only, trunk side service that enables customers to have fewer DID trunks/NARs than telephone numbers, while bypassing the PBX attendant.

With Non-DID PBX Service, inward or combination trunks originate in the central office and terminate in the customer's PBX common equipment. The PBX equipment generally switches each call to the PBX attendant, who screens the call and transfers it to the desired station.



With DID service, each PBX station to be dialed directly is assigned a seven-digit exchange telephone number. When one of these DID numbers is dialed directly, the central office equipment:

- Determines the signaling needed by the PBX
- Determines the number of digits to send
- Determines the trunks/NARs for sending the message
- Routes the incoming call to an inward trunk
- Passes dialed digit information to the customer's PBX so that the PBX may route the call directly to the desired station.

There are three major components of DID service:

- DID numbers (sold in blocks of 20)
- DID trunks or NARs
- DID terminations (one per DID trunk or NAR).

DID numbers and DID trunks are combined to provide DID Service. The number of DID trunks per DID station is dependent on the volume of anticipated incoming traffic. If the customer wants a combination of DID trunks and other trunks that go to an attendant, two or more Trunk Groups must be arranged.

A customer who anticipates growth may also reserve blocks of DID numbers. For example, if the customer's working DID numbers range from 6500 to 6559, the customer may wish to reserve two more blocks of 20 numbers, 6560 to 6599, so that their DID numbers may remain consecutive as the business grows. Rules and billing for reserved numbers vary by state. Refer to the State Tariffs for additional information.

DID is generally available in most central offices; however PSIMS should be checked for available facilities and the CRSG will provide the Route Index and Trunk Group Number required for ordering and provisioning. The customer is responsible for providing interception of calls to vacant or non-working assigned DID numbers.

When ordering new DID arrangements the customer must provide the following:

Type Of Start Dial Signal:

- Wink Start: The PBX can identify the first 3 or 4 digits of the station number being accessed. In order to identify the last 3 or 4 digits the central office must signal back to the PBX to prepare to accept these digits. The PBX then signals back to the central office to send the digits
- **Immediate Start:** As soon as the central office seizes a trunk, the central office machine immediately sends the called station digits back to the PBX for decoding
- **Delay Dial:** Same as Wink Start except signals are not used. Delayed time intervals are used in place of signals to perform the identification process.



Other Optional Types Of Signaling:

- **Dial Pulse:** transmits pulses that equate to rotary dial service. This is an automatic default that does not require an additional USOC
- Multi-Frequency: transmits tones that are similar to TouchTone.
- **Dual Tone Multi-Frequency:** transmits faster TouchTone signaling than Multi-frequency.

2-Wire Direct Inward Dial (DID) Trunk Port and Voice Grade Loop Combination (2-wire DID UNE Combination)

Product Listing

2-Wire Direct Inward Dial (DID) Trunk Port and Voice Grade Loop Combination (2-wire DID UNE Combination)

The 2-Wire DID trunk Port and Voice Grade Loop Combination is a **DESIGNED** service that combines a 2-Wire DID Trunk Port, Switching functionality, and a voice grade loop to create and end user to end user transmission path that provides DID local exchange service. This service is *only available* when a combination of elements currently exists on the BellSouth® network at the premise location. CLECs requesting service where the combination of elements to do exists at the premise location must combine the UNEs themselves in their collocation space.

Note: When both PBX and DID Trunks are on the same request, the second character of the TOS should be "J".

1.1.2 Ordering Forms/Screens

The following chart illustrates the required, conditional and optional forms/screens for ordering this service. Detailed information will follow to assist you in filling out each of these forms/screens.

| | Forms/Screens DID/PBX/DOD | | | | | | | | | | |
|----------|---|---|-------|--|-----------|--|--|--|--|--|---|
| LSR | LSR Hunting EU DL RS S PS NP LS LSNP RPL Form | | | | | | | | | | |
| R | | R | C [1] | | <u>€R</u> | | | | | | E |
| R = Requ | R = Required C = Conditional O = Optional | | | | | | | | | | |

[1] = DL form/screen is required when the ACT is N or T.




Completing the DL Form/Screen

If directory listings are required, refer to **REQTYP J** for more information on completing the DL form/screen.

Completing the LSR and EU Forms/Screens

Account level activities (ACT) <u>apply to the entire account</u>. A complete list of ACTs and their definition can be found in the Data Dictionary entry for ACT.

The following chart shows all of the valid account level activities for this service.



| | Valid Account Level Activities | | | | | | | | | | | |
|-----------------|--------------------------------|----------|----------|----------|---|----------|----------|--------------|---|----------|----------|--|
| <u>DID</u> | | | | | | | | | | | | |
| Platform | N | <u>C</u> | <u>D</u> | <u>R</u> | V | <u>S</u> | <u>B</u> | \mathbf{W} | L | <u>T</u> | <u>Y</u> | |
| Resale | X | X | X | | X | | | X | | X | | |
| UNE-P | X | X | X | | X | | | | | | | |

Electronic

Note: For REQTYP N ACT <u>C-C (Resale)</u> the only valid request are:

- Adding Telephone Numbers to an existing Block of Numbers
- Adding a Block of Telephone Numbers to an existing Block of Numbers.

The Required, Conditional and Optional (R/C/O) fields on the LSR and EU forms/screens will be given for every valid ACT code in the **ACT Tables** section.

Completing the DID/PBX/DOD Form/Screen



REQTYP N uses *unique* activities instead of the more common line and feature level activities. DID Trunk Activities apply to the specified trunk group only.

The DID/PBX/DOD form/screen may or may not be required depending on the account level activity. Each account level activity has valid DID Trunk Activities (DTKACTs). These DTKACTs determine how, or if, the DRS form/screen should be populated.

The following chart gives the valid DTKACTs for each account level activity (ACT) and the associated DRS form/screen usage.

| If ACT is: | Then DTKACT is: | And DRS form/screen is: | | |
|----------------|-----------------|-------------------------|--|--|
| <u>N</u> | Prohibited - | Not Required | | |
| C | N, C, V or W | Required- | | |
| D - | Prohibited - | Not Required | | |
| T - | Prohibited - | Not Required | | |
| V _ | N, C, V or W | Required - | | |
| ₩_ | Prohibited - | Not Required- | | |

The Required, Conditional and Optional (R/C/O) fields for the DRS form/screen are listed according to the DID Trunk Activity (DTKACT) in the **DTKACT Tables** Section.

1.1.3DID/DOD/PBX

BellSouth will implement a modified version of the OBF LSOG 6/ELMS 6 DID/DOD/PBX form/screen effective with the ELMS 6 implementation. This new and improved form allows ordering for the following platforms (UNE Port, UNE P and Resale) utilizing REQTYP N for all three products.

The P (Product) field on the LSR identifies the type of platform product being ordered (e.g., Resale).

Form Restriction:

Separate forms/screens are required for each platform (EX: Resale, UNE Port and UNE P may not be combined on the same LSR request)

Form Attributes:

The form is uniquely divided into sections, which accommodate the following ordering scenarios:

- -Telephone number requests
- -Trunk Requests
- -Trunk and Telephone number requests

Form Structure



Common Section-This section contains fields that are specific to both trunks and telephone numbers and is always required. The AD field in this section determines whether the TNA, TACT, or TACT/TNA R/C/O table is used to complete the LSR package.

Telephone Number Section This section is used to order blocks or individual telephone numbers for DID/DOD, when no trunk or other service order activity is involved.

Trunk Service Detail Section-The trunk detail section is used to order trunks.

Feature Section This section may be used in conjunction with the trunk section and is not applicable for the telephone number section.

Transfer of Calls Detail Section This section may be used in conjunction with the Telephone Number or Trunk Service Detail Section.

The R/C/O tables are divided into the following categories:

TNA- Telephone Number Section

TACT-Trunk Service Detail Section

TACT/TNA-Telephone Number Section and Trunk Detail Section

Note: The Common Section, Feature Section, and Transfer of Calls Detail Section fields are incorporated in the appropriate TNA, TACT or TACT/TNA R/C/O Tables.

| | Forms/Screens for DID/DOD/PBX |
|-----|-------------------------------|
| AD | A |
| TNA | NCDVWX |

| | Forms/Screens for DID/DOD/PBX |
|------|-------------------------------|
| AD | B |
| TACT | NCDVWXP |

| | Forms/Screens for DID/DOD/PBX |
|----------|-------------------------------|
| AD | B |
| TACT/TNA | NCDVWXP |



1.1.4ACT and TNA/TACT Tables

\\01gaf5142042011\bsc\Local Ordering Handbook\14\RCO Tables\n01t.doc

1.22-Wire Direct Inward Dial (DID) Trunk Port and Voice Grade Loop Combination (2-wire DID UNE Combination)

1.2.1Product Listing

2-Wire Direct Inward Dial (DID) Trunk Port and Voice Grade Loop Combination (2-wire DID UNE Combination)

The 2-Wire DID trunk Port and Voice Grade Loop Combination is a **DESIGNED** service that combines a 2-Wire DID Trunk Port, Switching functionality, and a voice grade loop to create and end user to end user transmission path that provides DID local exchange service. This service is *only available* when a combination of elements currently exists on the BellSouth® network at the premise location. CLECs requesting service where the combination of elements to do exists at the premise location must combine the UNEs themselves in their collocation space.

Note: When both PBX and DID Trunks are on the same request, the second character of the TOS should be "J"

1.2.2Ordering Forms/Screens

The following chart illustrates the required, conditional and optional forms/screens for ordering this service. Detailed information will follow to assist you in filling out each of these forms/screens.

| | Forms/Screens 2-wire DID UNE Combination | | | | | | | | | | | |
|--------------|---|---------|----|-----------------------------|----|-----|----|----|----|------|--------------------|---------------------------------------|
| SI | LSR | Hunting | EU | ÐŁ | RS | DRS | PS | NP | LS | LSNP | RP L | Propri etary |
| E | R | | R | C [1] | | | | | | | | R |
| <u>R - P</u> | R = Required C = Conditional O = Optional | | | | | | | | | | | |

|1| = DL form/screen is required when the ACT = N.

CLEC Forms On-Line





Refer to the ICS Web Portal page (www.interconnection.bellsouth.com), select 'Tools, Forms & Reports' on toolbar, select 'Forms and Templates', then select "CLEC Forms Online" or just go to CLEC Forms On Line web page located at:

http://www.interconnection.bellsouth.com/forms/html/lec_form.html

Then below the 'WebForms' table header, select "Click here to go to the WebForms Main Page" (http://interconnection.bellsouth.com/forms/html/webforms/stdsrch.html).

Completing the LSR and EU Forms/Screens

Account level activities (ACT) apply to the entire account. A complete list of ACTs and their definition can be found in the Data Dictionary entry for ACT.

The following chart shows all of the valid account level activities for this service.

| Valid Account Level Activities 2-wire DID UNE Combination | | | | | | | | | | |
|--|--|---|---|---|---|---|---|---|---|---|
| N | N C D T R V S B W L Y | | | | | | | | | |
| <u>X*</u> | | X | _ | _ | X | _ | _ | _ | _ | _ |
| | Note: "X" denotes valid account level activities. A dash () indicates a non-valid account level activity. | | | | | | | | | |

* = Currently, the Activity Type of N is allowed only in Georgia. Contact your Local Support Manager (LSM) for additional information.

The Required, Conditional and Optional (R/C/O) fields on the LSR and EU forms/screens will be given for every valid ACT code in the ACT Tables section.



1.2.3ACT and TNA/TACT Tables

\\01gaf5142042011\bsc\Local Ordering Handbook\14\RCO Tables\n02t.doc

1.3PBX Resale Service

1.3.1Product Listing

Private Branch Exchange service (PBX) Resale Service

Resale Services are those bundled services where the service provider is different from the network provider. Competitive Local Exchange Carriers (CLECs) can purchase telecommunications products, features and services from Local Exchange Carriers such as BellSouth®, for resale to their customers.

Private Branch Exchange Service, commonly known as PBX Service, provides various arrangements of switching and control equipment connecting users to local, long distance and private networks in addition to supporting communication between station users. The PBX System switching and control equipment is located on the customer side of the network interface. The customer is responsible for ordering services and options that are compatible with their PBX switch and maintaining hardware and software changes from the Network Interface to the PBX Switch as needed.

Note: When both PBX and DID Trunks are on the same request, the second character of the TOS should be "J".

Port Service (PBX Stand Alone Port)

Product Listing

Port Service (PBX Stand Alone Port)

A port is a point of access facility for signal transmission from the distribution frame in the central office to the switch, including the line card.

PBX UNE Combo (2-wire Voice Grade Port and Voice Grade Loop Combination)



Product Listing

PBX UNE Combo (2-wire Voice Grade Port and Voice Grade Loop Combination)

This service is defined as a combined unbundled 2-Wire line termination Loop and Port UNE Combination. The 2-Wire voice grade port and voice grade loop combination is an offering that combines a 2 Wire voice grade measured port switching functionality shared interoffice transport tandem switching accross a connect and a voice grade loop to create an end user to end user transmission path that provides basic local exchange service. This service includes access to all of the features, functions and capabilities that the central office switch is capable of providing. This service emulates the BellSouth® Retail PBX offering. This service is available for New, Subsequent Activity, Disconnect, Conversion/Switch-As-Is, and Conversion/Switch As Specified. This service will provide the equivalent of:

- 2-way PBX Business Combination Trunks
- 1-way PBX Business Out-Dial Trunks
- 1-way PBX Business Inward Trunks (Non-DID)
- Residence PBX Service (2-way Trunk).

Note: When both PBX and DID Trunks are on the same request, the second character of the TOS should be "J".

Based on the service, the following matrix indicates the proper department to receive the order request forms.

When ordering services through the LCSC, the CLEC should submit the LSR, EU, Port Service (PS) (or product specific form for complex services), and Directory Listing / Directory Service Caption Request forms/screens (if applicable).

The sections are ordered as follows:

- 2-wire Voice Grade Port, and
- Voice Grade Loop Combination.



1.3.2Ordering Forms/Screens

The following chart illustrates the required, conditional and optional forms/screens for ordering this service. Detailed information will follow to assist you in filling out each of these forms/screens.

| | Forms/Screens | | | | | | | | | | | |
|----------|--|----|----|----|--|----|----|----|------|-----|--|--|
| | Private Branch Exchange service (PBX) Resale Service | | | | | | | | | | | |
| LSR | Hunting | EU | DL | RS | DID/ DOD /PBX DDP <u>S</u> | PS | NP | LS | LSNP | RPL | | |
| R | R O R C C R | | | | | | | | | | | |
| R = Requ | R = Required C = Conditional O = Optional | | | | | | | | | | | |

[1] = Hunting is optional only when ACT is N, C, T or V. Otherwise, Hunting is prohibited.

[2] = DL form/screen is required when the ACT is N or T.

[3] = RS form/screen is required only when the ACT is N, C, T or V. Otherwise, the RS form/screen is not required.

Completing the DL Form/Screen

If directory listings are required, refer to **REQTYP J** for more information on completing the DL form/screen.

Completing the HUNTING Section on the LSR-HGI Form/Screen

Hunting is an optional feature only when the ACT is N, C, T or V. For more information on Hunting, refer to the Hunting Section.

Note: When ordering Hunting Service in conjunction with other service(s) refer to the Hunting section of the LOH-Local Ordering Handbook for processing the hunting portion of the LSR request.

Completing the LSR and EU Forms/Screens

Account level activities (ACT) <u>apply to the entire account</u>. A complete list of ACTs and their definition can be found in the Data Dictionary entry for ACT.



The following chart shows all of the valid account level activities for this service.

| Priv | Valid Account Level Activities Private Branch Exchange service (PBX) Resale Service | | | | | | | | | | |
|--|---|--|--|--|--|--|--|--|--|--|--|
| N C D T R V S B W L Y | | | | | | | | | | | |
| X | X X X X - X X | | | | | | | | | | |
| Note: "X" denotes valid account level activities. A dash () indicates a non-valid account level activity. | | | | | | | | | | | |

| | Valid Account Level Activities PBX | | | | | | | | | | | |
|-------------------------|------------------------------------|----------|----------|----------|-------------------------|----------|----------|---|---|---|---|--|
| Platform | N | <u>C</u> | <u>D</u> | <u>R</u> | $\overline{\mathbf{V}}$ | <u>S</u> | <u>B</u> | W | L | T | Y | |
| Resale | X | X | X | | X | | | X | | X | | |
| UNE-P | X | X | X | | X | | | | | | | |
| Stand- Alone Port | <u>X</u> | <u>X</u> | X | | | | | | | | | |

The Required, Conditional and Optional (R/C/O) fields on the LSR and EU forms/screens will be given for every valid ACT code in the **ACT Tables** section.



1.3.3ACT and TNA/TACT Tables

\\01gaf5142042011\bsc\Local Ordering Handbook\14\RCO Tables\n03t.doc

1.4Port Service (PBX Stand Alone Port)

1.4.1Product Listing

Port Service (PBX Stand Alone Port)

A port is a point of access facility for signal transmission from the distribution frame in the central office to the switch, including the line card.

1.4.2Ordering Forms/Screens

The following chart illustrates the required, conditional and optional forms/screens for ordering this service. Detailed information will follow to assist you in filling out each of these forms/screens.

The following chart illustrates the Required, Conditional and Optional forms/screens for ordering this service. Detailed information will follow to assist you in filling out each of these forms/screens.

| | Forms/Screens Port Service (PBX Stand Alone Port) | | | | | | | | | | | |
|--|---|--|--|--|--|--|--|--|--|--|--|--|
| LSR Hunting EU DL RS DRS PS NP LS LSNP RPL | | | | | | | | | | | | |
| R | R O R C | | | | | | | | | | | |
| | [1] [2] | | | | | | | | | | | |
| R = Require | R = Required C = Conditional O = Optional | | | | | | | | | | | |

[1] = Hunting is optional only when ACT is N or C. Otherwise, Hunting is prohibited.

[2] = DL form/screen is required when the ACT is N.

Completing the DL Form/Screen

If directory listings are required, refer to **REQTYP J** for more information on completing the DL form/screen.

Completing the Hunting Section on the LSR Form/Screen

Hunting is an optional feature only when the ACT is N, C or X. For more information on Hunting, refer to the Hunting Section.



Note: When ordering Hunting Service in conjunction with other service(s); refer to the hunting section of the LOH, for processing the hunting portion of the LSR request.

Completing the LSR and EU Forms/Screens

Account level activities (ACT) apply to the entire account. A complete list of ACTs and their definition can be found in the Data Dictionary entry for ACT.

The following chart shows all of the valid account level activities for this service.

| | Valid Account Level Activities | | | | | | | | | | |
|---------------------|--|---|---|---|---|---|---|---|---|--|--|
| | Port Service (PBX Stand Alone Port) | | | | | | | | | | |
| N C D T V S B W L Y | | | | | | | | | | | |
| X | X | X | _ | _ | _ | _ | _ | _ | _ | | |
| Note: "X | Note: "X" denotes valid account level activities. A dash () indicates a non-valid account level activity. | | | | | | | | | | |

The Required, Conditional and Optional (R/C/O) fields on the LSR and EU forms/screens will be given for every valid ACT code in the ACT Tables section.

Completing the PS Form/Screen

The Port Service (PS) form/screen may be required or invalid depending on the account level activity. Each account level activity has valid Line Level Activities (LNAs). These LNAs determine how, or if, the PS form/screen should be populated. A complete list of LNAs and their definition can be found in the Data Dictionary entry for LNA.

The following chart gives the valid LNAs for each account level activity (ACT) and the associated PS form/screen usage for this service.

| If ACT is: | Then LNA is: | And PS form/screen is: |
|----------------|----------------|------------------------|
| N _ | N- | Required - |
| C | C, X, P | Required - |
| D _ | D - | Required - |

The Required, Conditional and Optional (R/C/O) fields for the PS form/screen are listed according to the Line Level Activity (LNA) in the LNA Tables Section.



1.4.3ACT and TNA/TACT Tables

\\01gaf5142042011\bsc\Local Ordering Handbook\14\RCO Tables\n04t.doc

1.5PBX UNE Combo (2-wire Voice Grade Port and Voice Grade Loop Combination)

1.5.1Product Listing

PBX UNE Combo (2-wire Voice Grade Port and Voice Grade Loop Combination)

This service is defined as a combined unbundled 2-Wire line termination Loop and Port UNE Combination. The 2-Wire voice grade port and voice grade loop combination is an offering that combines a 2-Wire voice grade measured port switching functionality shared interoffice transport tandem switching accross a connect and a voice grade loop to create an end user to end user transmission path that provides basic local exchange service. This service includes access to all of the features, functions and capabilities that the central office switch is capable of providing. This service emulates the BellSouth® Retail PBX offering. This service is available for New, Subsequent Activity, Disconnect, Conversion/Switch-As-Is, and Conversion/Switch As Specified. This service will provide the equivalent of:

- 2-way PBX Business Combination Trunks
- 1-way PBX Business Out-Dial Trunks
- -1-way PBX Business Inward Trunks (Non-DID)
- Residence PBX Service (2-way Trunk).

Note: When both PBX and DID Trunks are on the same request, the second character of the TOS should be "J".

Based on the service, the following matrix indicates the proper department to receive the order request forms.

When ordering services through the LCSC, the CLEC should submit the LSR, EU, Port Service (PS) (or product specific form for complex services), and Directory Listing / Directory Service Caption Request forms/screens (if applicable).

The sections are ordered as follows:

- 2-wire Voice Grade Port, and
- **Voice Grade Loop Combination.**

1.5.2Ordering Forms/Screens

The following chart illustrates the required, conditional and optional forms/screens for ordering this service. Detailed information will follow to assist you in filling out each of these forms/screens.



| 4 | Forms/Screens PBX UNE Combo (2-wire Voice Grade Port and Voice Grade Loop | | | | | | | | | | |
|-------------|---|---|---|--|--|---|--|--|--|--|--|
| | Combination) | | | | | | | | | | |
| LSR | SR Hunting EU DL RS DRS PS NP LS LSNP RPL | | | | | | | | | | |
| R | 0 | R | C | | | R | | | | | |
| | [1] [2] | | | | | | | | | | |
| R = Require | R = Required C = Conditional O = optional | | | | | | | | | | |

[1] = Hunting is optional only when ACT is N, C, D or V. Otherwise, Hunting is prohibited.

[2] = DL form/screen is required when the ACT is N.

Completing the DL Form/Screen

If directory listings are required, refer to **REQTYP J** for more information on completing the DL form/screen

Completing the HUNTING Section on the LSR-HGI Form/Screen

Hunting is an optional feature only when the ACT is N, C, or V. For more information on Hunting, refer to the Hunting Section following Port Service (PBX UNE Combo) Section.

Completing the LSR and EU Forms/Screens

Account level activities (ACT) apply to the entire account. A complete list of ACTs and their definition can be found in the Data Dictionary entry for ACT.

The following chart shows all of the valid account level activities for this service.

| PBX | UNE | Combo | | re Voi c | unt Lev ce Gra nbinat | de Po i | | Voice C | Frade I | -00p | |
|-----------|--|-------|--|---------------------|-----------------------------|--------------------|--|--------------------|--------------------|-----------------|--|
| N | N C D T R V S B W L Y | | | | | | | | | | |
| X | X X X | | | | | | | | | | |
| Note: "X" | Note: "X" denotes valid account level activities. A dash () indicates a non valid account level activity. | | | | | | | | | | |

The Required, Conditional and Optional (R/C/O) fields on the LSR and EU forms/screens will be given for every valid ACT code in the ACT Tables section.



Completing the PS Form/Screen

The Port Service (PS) form/screen may be required or invalid depending on the account level activity. Each account level activity has valid Line Level Activities (LNAs). These LNAs determine how, or if, the PS form/screen should be populated. A complete list of LNAs and their definition can be found in the Data Dictionary entry for LNA.

The following chart gives the valid LNAs for each account level activity (ACT) and the associated PS form/screen usage for this service.

| If ACT is: | Then LNA is: | And PS form/screen is: |
|----------------|--------------------|------------------------|
| N - | N | Required - |
| C | N, V, X, P | Required - |
| D _ | D - | Required- |
| V _ | V, X, P | Required - |

The Required, Conditional and Optional (R/C/O) fields for the PS form/screen are listed according to the Line Level Activity (LNA) in the LNA Tables Section.

The following chart gives the valid TNA(S) for each account level activity (ACT)

| If ACT is: | Then TNA is: | DDPS Form/Screen is: |
|------------|----------------------|----------------------|
| <u>N</u> | <u>N</u> | <u>Required</u> |
| <u>C</u> | <u>N, C, D or X</u> | <u>Required</u> |
| <u>D</u> | <u>N/A</u> | <u>N/A</u> |
| V | <u>D</u> , N, V or X | Required |
| <u>T</u> | N or C | <u>Required</u> |
| W | N/A | N/A |

| If ACT is: | Then TACT is: | DDPS Form/Screen is: |
|------------|-------------------------------|----------------------|
| <u>N</u> | <u>N</u> | <u>Required</u> |
| <u>C</u> | <u>N, C, D, P or X</u> | Required |
| <u>D</u> | <u>N/A</u> | <u>N/A</u> |
| <u>V</u> | <u>D</u> , N, V, G, P, W or X | Required |
| <u>T</u> | N or C | Required |
| W | N/A | N/A |

Note: A combination of TNA and TACT may be used when the AD=C.





1.5.3ACT and TNA/TACT Tables

\\01gaf5142042011\bsc\Local Ordering Handbook\14\RCO Tables\n05t.doc



CCP 1419 Attachment Listed Below 14.0

CHC

Coordinated Hot Cut (LSR Page)

Definition

Indicates the customer is requesting near seamless cutover activity.

Definition Notes:

NOTE 1: This field may require manual intervention and coordination between BellSouth® and the Customer.

NOTE 2: This field is used with a cutover coordination of two services (e.g., switch lines to number portability).

Valid Entries

Manual: Y = Hot Cut Authorized, or blank

Electronic: Y = Yes, N = No

Valid Entry Notes:

None

Data Characteristics

1 alpha character

Examples

γ

Conditional Usage Notes

Note 1: Prohibited when the CC or NNSP field is populated with a wireless OCN. Electronic:

Note 2: This field is required when the REQTYP is A or B, and the information populated in the NC field begins with TY or TX, and the DFDT field is populated, otherwise prohibited.

Note 3: [BULK] Prohibited when the BOPI field is populated.

Note 4: Prohibited when the request is an LNP to Resale/UNE P Migration for REQTYP E, M, P, and N. And when the "SC" is "LSCP LCSL".

Business Rules

None



DFDT

Desired Frame Due Time (LSR Page)

Definition

Identifies the desired frame cutover time.

Definition Notes:

NOTE 1: The time indicated in this field will reflect the local time of the end user's location(s).

Valid Entries

HHMM, HHMM-HHMM

Military format: where HH must be numerics from 01-24 and MM must be numerics ranging from 00-59.

Valid Entry Notes:

NOTE 1: When the CHC field is populated with a Y, the DFDT must be a single time entry.

Data Characteristics

Manual: Up to 6 alpha/numeric characters Electronic: Up to 9 alpha/numeric characters

Examples

Manual: 1300

Electronic: 1300 1300-1700

Conditional Usage Notes

Note 1: This field is prohibited when the ACT is N.

Note 2: Prohibited when the REQTYP is A and the ACT = C and LNA is N.

Note 3: Prohibited when the REQTYP is E (Non-Complex) or M (Non-Complex) and the ACT is B, L, S, W or Y.

Note 4: Prohibited when the REQTYP is E with 2nd character TOS of H and the ACT is C, D, T, V or W.

Note 5: Prohibited when the REQTYP is N and the ACT is W.

Note 6: Prohibited when the CC or NNSP field is populated with a wireless OCN. Electronic:

Note 7: [BULK] Prohibited when the BOPI field is populated.

Note 8: Prohibited when the request is an LNP to Resale/UNE P Migration for REQTYP E, M, P, and N. And when the "SC" is "LSCP LCSL".

Business Rules

Rule 1: For projects, frame due times are negotiated with the CLEC.

Rule 2: For non-projects, frame due time indicates the specific time the request is to be worked.



ATTACHMENT SN91083858

Rule 3: When the CHC is populated and the DFDT is populated, the DFDT field must be a single entry; of an hour and minute and not a span of time.

Rule 4: When DFDT is populated with a time requested for time specific hot-cut, the time requested may be changed by BST to the next available time slot. This time slot assignment may be the same day or next business day. If assigned a different time and/or due date, the changed appointment will be reflected in the FOC.

Rule 5: When the REQTYP is A or B, and the information populated in the NC field begins with TY or TX, the CHC field is also required.



CCP 1432 Attachment Listed Below

14.0 PRE-ORDER TAG/LENS LOH

Telephone Number Availability Query (TNAQ)

This query requests and reserves telephone numbers up to a maximum of 180 days. This 180 day maximum is subject to telephone number availability in each central office. A maximum of 25 numbers may be selected per query. There is no cumulative maximum number of telephone numbers, which may be reserved by a customer.

| | Т | elephone | Number | r Avail | abil | ity Query-TN-(TN | A | Q- | TN) | |
|-----------------------|------------|-------------------------------|----------|--------------|---------------|---|---|----|--------------|--|
| Fi | ield Names | - | Usage | | | | | | | |
| BST | LSOG 4 | LSOG 6 | | Char Type | R/ C/ O | Business Rules | | | Valid Values | |
| TNAQ-TN | N Message | | | | | | | | | |
| INQ-NUM | INQNUM | TXNU M | Up to 16 | A/N | R | Transaction Number | | | | |
| | | | | | | Identifies the customer provided tracking number to link the inquiry with the response. | | | | |
| QTY- REQUEST ED | QNR | <mark>QNR</mark> <u>QR</u> | Up to 4 | N | R | Quantity Requested | | | | |
| | | | | | | Identifies the quantity of the telephone numbers requested. Maximum = 25. | | | | |



ATTACHMENT SN91083858

| | | | | | | | | |
|-----|---|--|--|--|-----|---------------|---|------|
| - 1 | | | | | | $\overline{}$ | | |
| | | | | | | - 1 | | |
| | | | | | | - 1 | | |
| | | | | | | - 1 | | |
| | | | | | | - 1 | | |
| | | | | | | - 1 | | |
| | | | | | | | 1 | |
| | 1 | | | | i I | - 1 | 1 | |



CCP 1433 Attachment Listed Below

14.0 PRE-ORDER TAG/LENS LOH (TAG/LENS Business Rules) (EDI Business Rules)

Estimated Service Date Query

This query will provide information to the Estimated Service Date Response in order to return the best available service date possible.

| Estimated Sevice Date Query | | | | | | |
|-----------------------------|--------|-------------------------|---|----------------------|-----|--|
| BST FIELD | | FIELD DESCRIPTION | Business Rule | R/C Length | | |
| LSOG 4 | LSOG 6 | | | | | |
| N/A | MI | Migration Indicator | Identifies the type of account level activity when lines/numbers are converting from one LSP to another LSP. | | 1A | |
| LSO | LSO | Local Service Office | Identifies the NPA/NXX of the local or alternate serving central office of the customer location or primary location of the end user. | <u>C</u> <u>O</u> | 6 N | |
| LQTY | LQTY | Loop Quantity | Identifies the quantity of loops involved in this service request. | 0 | 5 N | |



CCP 1437 Attachment Listed Below

LACT

Listing Activity Indicator (DL Page)

Identifies the activity involved for this listing request. **Definition**

Def Notes

Valid Entries Entry Description

New Listing Delete Listing D

Change Listing (new data to be inserted)

0 Change Listing (old data) Ζ No change to listing

ACT / LACT COMBINATIONS

If ACT is: Then LACT is: (If there is Listing activity)

Prohibited С N, D, I or O D Prohibited Prohibited L Ν R N, D, I or O S T Prohibited Ν ٧ N, D or Z Prohibited W Prohibited

VE Notes NOTE 1: An LACT entry of Z is prohibited if there is no existing listing for the LTN.

> NOTE 2: When the LNA, TACT or TNA is D, LACT must be D and the LTN must match the TNS. NOTE 3: When the LNA, TACT or TNA is N and the telephone number being added matches the LTN

then if LACT is populated the LACT data must be N.

NOTE4: The valid entry of D is only allowed for ACT V with REQTYP E or M, when it is being used

for

a listing other than the main listing for the account.

NOTE 5: When REQTYP is B or C and the ACT is V the only valid values are N or Z. NOTE 6: When the REQTYP is E or M and the ACT is V, the only valid values are D, N or Z.

NOTE 7: The valid entry of "D" is prohibited when the ACT is R and the 2nd and 3rd characters of the

RTY field are ML.

NOTE 8: The valid entry of "O" and "I" are prohibited when the ACT is "V". NOTE 9: When the ACT is "N" the only valid entry for this field is "N".

Data Charact 1 alpha character

Examples

Updated 9/27/2003 Page 34 of 98



ATTACHMENT SN91083858

CU Notes

Note 1: Required when establishing, deleting or changing data in the listing control, listing indicator or

listing instructions, otherwise prohibited.

Note 2: Required when the DLNUM is populated. Note 3: When the LACT is O, the LACT of I is required. Note 4: When the LACT is I, the LACT of O is required. Note 5: Prohibited when ELT is populated with A or B. Note 6: Required when ELT is populated with C.

Bus Rules

Rule 1: When changing an existing customer end user listing, two transactions listing segments are

required. The first transaction would have a LACT entry of O to specify the data to be deleted. The

second transaction would have a LACT entry of I to specify the new data.

Rule 2: When ACT=V and ELT = C and TOS = 1 or 3, and existing listings are changing or remaining the same, then LACT D & N must be used.



CCP 1440 Attachment Listed Below

BellSouth Local Ordering Handbook Section 3 – Ordering ELMS6 / LSOG6

Change Class of Service – Residence to Business or Business to Residence

Class of service change, residence to business, or business to residence, will allow a CLEC End-User to re-classify the type of service for an existing or new customer.

Restrictions

- Manual Ordering Process Only
- Disposition must be provided for each line and associated features on the existing account
- When the request is to change from a business to a residence account, the existing main account telephone number must change for all states **excluding** Florida and North Carolina

Business to Residence - Florida Only

- The existing main account telephone number is not required to change
- Transfer of Calls (TC OPT) is allowed

Business to Residence – North Carolina Only

- The existing main account telephone number must change when:
 - existing YPH data is anything other than **999001**,
 - Listing Instruction Code (LIC) data on the existing CSR is **anything** other than **LNR**, or
 - Existing business telephone number appears with a business designation (DGN) in the telephone directory
- Transfer of Calls (TC OPT), is allowed only when the above conditions are met

Ordering Guidelines

• R/C/O Tables: appropriate Product Guidelines

| If ACT is: | Then LNA is: | And MI is: |
|------------|---------------|------------|
| С | N, C, X, D | N/A |
| V | N, G, V, X, D | С |
| R | N/A | N/A |

Follow and use the Resale/UNE P

• FOC will be received from the LCSC



CCP 1434 Attachment Listed Below

CR3900a1v0/CCP-1434

Sequenced fields in 'alphabetical' order and added "LD1" and "LV1" fields. Also added "Valid Entries" tables to LD2 and LD3 fields.

TAG / LENS Data Dictionary

LD1

| Term | Definition |
|-------------------------|--|
| Description name: | Location Designator 1 |
| Definition: | Identifies additional specific information related to the address (e.g. building). |
| Characteristics: | Up to 4 A |

| Valid Value | Description |
|-------------|-------------|
| BLDG | Building |
| WNG | Wing |
| PIER | Pier |



LD2

| Term | Definition |
|-------------------------|---|
| Description name: | Location Designator 2 |
| Definition: | Identifies additional specific information related to the address (e.g. floor). |
| Characteristics: | Up to 4 A |

| Valid Value | Description |
|-------------|-------------|
| FLR | Floor |



LD3

| Term | Definition |
|--|---|
| Description name: | Location Designator 3 |
| Definition: | Identifies additional specific information related to the address (e.g., room). |
| Characteristics: | Up to 4 A |
| Corresponding Firm Order Field Name: | |

| Valid Value | Description |
|-------------|-------------|
| APT | Apartment |
| RM | Room |
| LOT | Lot |
| SLIP | Slip |
| SUIT | Suite |
| UNIT | Unit |



LV1

| Term | Definition | |
|--|---|--|
| Description name: | Location Value 1 | |
| Definition: | Identifies the value associated with the second location designator (LD1) of the address. | |
| Characteristics: | Up to 10 A/N | |
| Corresponding Firm Order Field Name: | | |

CR3900a2v0/CCP-1434

Sequenced fields in 'alphabetical' order.

EDI Pre-Order Data Dictionary



CCP 1441 Attachment Listed Below

BELLSOUTH **Local Ordering Handbook**

Section 6 BellSouth Responses

LSOG6 / ELMS6

Release 14.0 / Version 14.0A Posting Date September 19, 2003

Copyright 2003
© BellSouth® Telecommunications

Notice

BellSouth® Telecommunications reserves the right to revise this document for any reason, including but not limited to, conformity with techniques or procedures described or referred to herein. LIABILITY TO ANYONE ARISING OUT OF USE OR RELIANCE UPON ANY INFORMATION SET FORTH HEREIN IS EXPRESSLY DISCLAIMED, AND NO REPRESENTATIONS OR WARRANTIES EXPRESSED OR IMPLIED, ARE MADE WITH RESPECT TO THE ACCURACY OR UTILITY OF ANY INFORMATION SET FORTH HEREIN.

PUBLIC

Introduction

Note: The following information pertains to LSRs submitted electronically.

BellSouth® will send a variety of electronic responses to CLECs relating to Local Service Requests (LSRs) processed electronically.



The following responses may be received for electronically submitted LSR request(s):

- —**Firm Order Confirmation (FOC)** This response will be provided to indicate that the request(s) received are complete and accurate and have been processed by BellSouth® as a firm order. This response is returned on an original and/or supplemental request.
- —Completion Response Once the electronic LSR has all associated work done, a notice is sent to indicate the request has been completed.
- —Billing Completion Notification (BCN) Once the electronic LSR has processed through provisioning and cleared all errors, a notice is sent to indicate the request has processed and will post as a CRIS CSR.
- —Reject/Clarification Notification (R/C)-This type of response is generated to indicate the LSR is either incomplete, incorrect or contains conflicting information which results in BellSouth's inability to issue a service order.

Firm Order Confirmation (FOC)

This response provides the customer with information associated with the customer's request for service. This response can be either initial request or a supplement to a request. The following confirmation table includes Field Name, Field Definition and data characteristics, which may be returned on an FOC.

| FOC Responses | | | | | |
|---------------|-------------------------------------|---|--|--|--|
| Field Name | Field Definition | Data Characteristics | | | |
| ALI | Alpha Listing Identifier Code | Up to 3 alphas | | | |
| AN | Account Number | 10 or 13 alpha/numerics LNP = Up to 20 alpha/numerics | | | |
| ATN | Account Telephone Number | 10 numerics | | | |
| BAN1 | Billing Account Number 1 | 13 alpha/numerics | | | |
| BAN2 | Billing Account Number 2 | 13 alpha/numerics | | | |
| BI1 | Billing Account Number Identifier 1 | 1 alpha | | | |
| BI2 | Billing Account Number Identifier 2 | 1 alpha | | | |
| ВОРІ | Bulk Order Package Identifier | Up to 12 alpha/numerics | | | |
| BULK VER | Bulk Version Identification | 2 numerics | | | |
| CABLE ID | Cable ID | 5 alpha/numerics | | | |



| FOC Responses | | |
|----------------|---------------------------------------|--|
| Field Name | Field Definition | Data Characteristics |
| CABLE ID2 | Cable Identification 2 | 5 alpha/numerics |
| CC | Company Code | 4 alpha/numerics |
| CCNA | Customer Carrier Name Abbreviation | 3 alphas |
| CFA | Connecting Facility Assignment | Up to 42 alpha/numerics |
| CHAN/PAIR | Channel Pair | Up to 5 alpha/numerics |
| CHAN/PAIR2 | Channel Pair | Up to 5 alpha/numerics |
| СНС | Coordinated Hot Cut | 1 alpha |
| CKR | Customer Circuit Reference | Up to 41 alpha/numerics |
| D/TSENT | Date and Time Sent | 8 numerics |
| DD/CD | Due Date/Completion Date | Up to 10 alpha/numerics |
| DISC NBR | Disconnect Telephone Number | 10 numerics |
| DLNUM | Directory Listing Reference Number | 4 numerics |
| DLORD | Directory Listing Order Number | Up to 20 alpha/numerics |
| DNUM | Disconnect Reference Number | 5 numerics |
| DO | Digits Out | Up to 2 numerics |
| DOI | Degree of Indent | 1 numeric |
| DSGCON | Design/Engineering Contact | Up to 15 alpha/numerics |
| DSGCON-TEL NO. | Telephone Number DSGCON | Min 10 numerics or Max of 15 alpha/numerics |
| DTGN | Trunk Group Number | Min 3 numerics Max 4 numerics |
| EAN | Existing Account Number | 10 numerics or 13 alpha/numerics |
| EATN | Existing Account Telephone Number | 10 numerics |
| EBD | Effective Bill Date | 8 numerics |
| ECCKT | Exchange Company Circuit ID | Up to 41 alpha/numerics |
| FDT | Frame Due Time | Up to 9 alpha/numerics |
| FOC/CN-REMARKS | FOC/CN Remarks | Up to 320 alpha/numerics |



| FOC Responses | | |
|---------------|---|---|
| Field Name | Field Definition | Data Characteristics |
| НА | Hunt Group Activity | 1 alpha |
| HID | Hunt Group Identifier | Up to 3 alpha or 4 numerics |
| HNUM | Hunt Line Number | 5 numerics |
| HTN | Hunt Telephone Number | Up to 15 alpha/numerics |
| HTSEQ | Hunt Sequence | 4 numerics |
| IBT | ISDN BRI Type | 1 numeric |
| INIT | Initiator Identification | Up to 15 alpha/numerics |
| INIT-TEL NO. | Initiator Telephone Number | Min 10 numerics or Max 15 alpha/numerics |
| ISPID | ISDN Service Profile Identification | Up to 14 numerics |
| LACT | Listing Activity Code | 1 alpha |
| LEAN | Line Existing Account Number | 10 or 13 alpha/numerics |
| LEATN | Line Existing Account Telephone Number | 10 numerics |
| LISTADR | Listed Address | Up to 150 alpha/numerics |
| LISTNM | Listed Name | Up to 252 alpha/numerics |
| LNEX | Line Number Extension Number- Svcs | 5 numerics |
| LNUM | Line Number Svcs | 5 numerics |
| LOCNUM (DID) | Location Number (DID) | 3 numerics |
| LOCNUM (HUNT) | Location Number (Hunt) | 3 numerics |
| LOCNUM (SVCS) | Location Number (SVCs) | 3 numerics |
| L-ORD | Loop Order Number | 8 alpha/numerics |
| LPHARSE | Listing Phrase | Up to 3 alpha/numerics |
| LSR NO. | Local Service Request Number | Up to 18 alpha/numerics |
| LST | Local Service Termination | 11 alpha/numerics |
| LTEXT | Line of Text | Up to 250 alpha/numerics |
| LTLI | Lead Telephone Line Identifier | 10 numerics |
| LTN | Listed Telephone Number | 10 numerics |



| FOC Responses | | |
|---------------|---|---|
| Field Name | Field Definition | Data Characteristics |
| LTXNUM | Line of Text Reference Number | 2 numerics |
| LTXTY | Listing Text Type | Up to 3 alphas |
| LTY | Listing Type | 1 numeric |
| MATN | Main/Alternate Telephone Number | 1 alpha |
| NNSP | New Network Service Provider Identification | 4 alpha/numerics |
| NOTYP | Number Type | 1 alpha |
| NPORD | Number Portability Order Number | Up to 20 alpha/numerics |
| NSTN | Non-Standard Telephone Number | 11 or 12 alpha/numerics or 3 numerics |
| ORD | Order Number | 8 alpha/numerics |
| OTN | Old Telephone Number | 10 numerics |
| OTNS | Old Telephone Numbers | 10 numerics or 15 alpha/numerics |
| PID | Personal Identifier | 4 numerics |
| PON | Purchase Order Number | Up to 16 alpha/numerics |
| PORTED NBR | Ported Telephone Number | Up to 15 alpha/numerics 10 NUMERICS |
| RELAY RACK | Relay Rack | Up to 10 alpha/numerics |
| REP | Provider Contact Representative | Up to 15 alpha/numerics |
| REP TEL-NO. | Telephone Number | 10 numerics |
| RESID | Response Identifier | Up to 20 alpha/numerics |
| RIN | Route Index Number | Min 3 numerics Max of 4 numerics |
| RNUM | Reference Number | 5 numerics |
| RTI | Route Index | Up to 6 alpha/numerics |
| SAT | Subscriber Access Telephone Number | 10 numerics |
| SHELF | Shelf | Up to 6 alpha/numerics 2 numerics or 6 alpha/numerics |



| FOC Responses | | |
|----------------------------|------------------------------|---|
| Field Name | Field Definition | Data Characteristics |
| SLOT | Slot | 2 numeries or 6 alpha/numeries Up to 6 alpha/numerics |
| SLTN | Shared Line Telephone Number | 12 alpha/numerics |
| STATUS-CODE | Status Code | 2 alpha/numerics |
| STATUS-MSG | Status MSG | Up to 100 alpha/numerics |
| STYC | Style Code | 2 alphas |
| SYSTEM ID | System Identification | 5 alpha/numerics |
| TER | Terminal Numbers | Up to 10 alpha/numerics |
| TERS | Terminal Numbers | Up to 10 alpha/numerics |
| TGN | Trunk Group Number | Min 3 numerics Max 4 numerics |
| TKID | Trunk ID | Up to 10 alpha/numerics |
| TKQ | DID Trunk Quantity | Up to 4 numerics |
| TLI | Telephone Line Identifier | 10 numerics |
| TNS | Telephone Numbers | Up to 10 numerics or 15 alpha/numerics 10 numerics or 15 alpha/numerics |
| TOA | Type of Account | Up to 2 alphas |
| TRAN-ACK-TYPE | Tran-Ack-Type | 2 alpha/numerics |
| TRANS-SET- PURPOSE-CODE | Trans-Set-Purpose-Code | 2 alpha/numerics |
| VER | Version Identification | 2 numerics |
| WPP | White Page Products | Up to 3 alphas |



Completion

This response provides the customer with information associated with the customer's request for service after all provisioning work has been completed. The following confirmation table includes Field Name, Field Definition and data characteristics, which may be returned on an completion response.

| Completion Responses | | |
|----------------------|---------------------------------------|---|
| Field Name | Field Definition | Data Characteristics |
| ALI | Alpha Listing Identifier Code | Up to 3 alphas |
| AN | Account Number | 10 or 13 alpha/numerics LNP = Up to 20 alpha/numerics |
| ATN | Account Telephone Number | 10 numerics |
| BAN1 | Billing Account Number 1 | 13 alpha/numerics |
| BAN2 | Billing Account Number 2 | 13 alpha/numerics |
| BI1 | Billing Account Number Identifier 1 | 1 alpha |
| BI2 | Billing Account Number Identifier 2 | 1 alpha |
| BOPI | Bulk Order Package Indicator | Up to 12 alpha/numerics |
| BULK VER | Bulk Version Identification | 2 numeric characters |
| CABLE ID | Cable ID | 5 alpha/numerics |
| CABLE ID2 | Cable Identification 2 | 5 alpha/numerics |
| CC | Company Code | 4 alpha/numerics |
| CCNA | Customer Carrier Name Abbreviation | 3 alphas |
| CFA | Connecting Facility Assignment | Up to 42 alpha/numerics |
| CHAN/PAIR | Channel Pair | Up to 5 alpha/numerics |
| CHAN/PAIR2 | Channel Pair | Up to 5 alpha/numerics |
| СНС | Coordinated Hot Cut | 1 alpha |
| CKR | Customer Circuit Reference | Up to 41 alpha/numerics |
| D/T SENT | Date and Time Sent | 8 numerics |
| DD/CD | Due Date/Completion Date | 8 numerics |
| DISC NBR | Disconnect Telephone Number | 10 numerics |



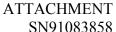
| Completion Responses | | |
|----------------------|---------------------------------------|---|
| Field Name | Field Definition | Data Characteristics |
| DLNUM | Directory Listing Reference Number | 4/numerics |
| DLORD | Directory Listing Order Number | Up to 20 alpha/numerics |
| DNUM | Disconnect Reference Number | 5 numerics |
| DO | Digits Out | Up to 2 numerics |
| DOI | Degree of Indent | 1 numeric |
| DSGCON | Design/Engineering Contact | Up to 15 alpha/numerics |
| DSGCON-TEL NO. | Telephone Number DSGCON | Min 10 numerics or Max 15 alpha/numerics |
| DTGN | Trunk Group Number | Min 3 numerics Max 4 numerics |
| EAN | Existing Account Number | 10 numerics or 13 alpha/numerics |
| EATN | Existing Account Telephone Number | 10 numerics |
| EBD | Effective Bill Date | 8 numerics |
| ECCKT | Exchange Company Circuit ID | Up to 41 alpha/numerics |
| FDT | Frame Due Time | Up to 9 alpha/numerics |
| FOC/CN-REMARKS | FOC/CN Remarks | Up to 320 alpha/numerics |
| НА | Hunt Group Activity | 1 alpha |
| HID | Hunt Group Identifier | Up to 3 alpha or 4 numerics |
| HNUM | Hunt Line Number | 5 numerics |
| HTN | Hunt Telephone Number | Up to 15 alpha/numerics |
| HTSEQ | Hunt Sequence | 4 numerics |
| IBT | ISDN BRI Type | 1 numeric |
| INIT | Initiator Identification | Up to 15 alpha/numerics |
| INIT-TEL NO. | Initiator Telephone Number | Min 10 numerics or Max15 alpha/numerics |
| ISPID | ISDN Service Profile Identification | Up to 14 numerics |
| LACT | Listing Activity Code | 1 alpha |



| Completion Responses | | |
|----------------------|---|---------------------------------------|
| Field Name | Field Definition | Data Characteristics |
| LEAN | Line Existing Account Number | 10 or 13 alpha/numerics |
| LEATN | Line Existing Account Telephone Number | 10 numerics |
| LISTADR | Listed Address | Up to 150 alpha/numerics |
| LISTNM | Listed Name | Up to 252 alpha/numerics |
| LNEX | Line Number Extension Number- Svcs | 5 numerics |
| LNUM | Line Number Svcs | 5 numerics |
| LOCNUM (DID) | Location Number (DID) | 3 numerics |
| LOCNUM (HUNT) | Location Number (Hunt) | 3 numerics |
| LOCNUM (SVCS) | Location Number (SVCs) | 3 numerics |
| L-ORD | Loop Order Number | 8 alpha/numerics |
| LPHRASE | Listing Phrase | Up to 3 alpha/numerics |
| LSR NO. | Local Service Request Number | Up to 18 alpha/numerics |
| LST | Local Service Termination | 11 alpha/numerics |
| LTEXT | Listing Text | Up to 250 alpha/numerics |
| LTLI | Lead Telephone Line Identifier | 10 numerics |
| LTN | Listed Telephone Number | 10 numerics |
| LTXNUM | Line of Text Reference Number | 2 numerics |
| LTXTY | Listing Text Type | Up to 3 alphas |
| LTY | Listing Type | 1 numeric |
| MATN | Main/Alternate Telephone Number | 1 alpha |
| NNSP | New Network Service Provider Identification | 4 alpha/numerics |
| NOTYP | Number Type | 1 alpha |
| NPORD | Number Portability Order Number | Up to 20 alpha/numerics |
| NSTN | Non-Standard Telephone Number | 11 or 12 alpha/numerics or 3 numerics |
| ORD | Order Number | 8 alpha/numerics |
| OTN | Old Telephone Number | 10 numerics |



| Completion Responses | | |
|----------------------|---------------------------------------|---|
| Field Name | Field Definition | Data Characteristics |
| OTNS | Old Telephone Numbers | 10 numerics or 15 alpha/numerics |
| PID | Personal Identifier | 4 numerics |
| PON | Purchase Order Number | Up to 16 alpha/numerics |
| PORTED NBR | Ported Telephone Number | Up to 15 alpha/numerics 10 numerics |
| RELAY RACK | Relay Rack | Up to 10 alpha/numeric |
| REP | Provider Contact Representative | Up to 15 alpha/numerics |
| REP TEL-NO. | Telephone Number | 10 numerics |
| RESID | Response Identifier | Up to 20 alpha/numerics |
| RIN | Route Index Number | Min 3 numerics Max 4 numerics |
| RTI | Route Index | Up to 6 alpha/numerics |
| SAT | Subscriber Access Telephone Number | 10 numerics |
| SHELF | Shelf | Up to 6 alpha/numerics 2 numerics or up to 6 alpha/numerics |
| SLOT | Slot | 2 numeries or 6 alpha/numeries Up to 6 alpha/numerics |
| SLTN | Shared Line Telephone Number | 12 alpha/numerics |
| STATUS-CODE | Status Code | 2 alpha/numerics |
| STATUS-MSG | Status MSG | Up to 100 alpha/numerics |
| STYC | Style Code | 2 alphas |
| SYSTEM ID | System Identification | 5 alpha/numerics |
| TER | Terminal Numbers | Up to 10 alpha/numerics |
| TERS | Terminal Numbers | Up to 10 alpha/numerics |
| TGN | Trunk Group Number | Min 3 numerics Max 4 numerics |
| TKID | Trunk ID | Up to 10 alpha/numerics |
| TKQ | Trunk Quantity | Up to 4 numerics |





| Completion Responses | | |
|----------------------------|---------------------------|--|
| Field Name | Field Definition | Data Characteristics |
| TLI | Telephone Line Identifier | 10 numerics |
| TNS | Telephone Numbers | Up to 10 numerics or 15 alpha/numerics 10 numerics or 15 alpha/numeric |
| TOA | Type of Account | Up to 2 alphas |
| TRAN-ACK-TYPE | Tran-Ack-Type | 2 alpha/numerics |
| TRANS-SET- PURPOSE-CODE | Trans-Set-Purpose-Code | 2 alpha/numerics |
| VER | Version Identification | 2 numerics |
| WPP | White Page Products | Up to 3 alphas |



Billing Completion Notification (BCN)

This response provides the customer with information associated with the customers request for service after all provisioning work has been completed, passed all error checks and is processing to the CSR.

| BCN Responses | | |
|---------------|---------------------------------------|--|
| Field Name | Field Definition | Data Characteristics |
| ALI | Alpha Listing Identifier Code | Up to 3 alphas |
| AN | Account Number | 10 or 13 alpha/numerics LNP = 20 alpha/numerics |
| ATN | Account Telephone Number | 10 numerics |
| BAN1 | Billing Account Number 1 | 13 alpha/numerics |
| BAN2 | Billing Account Number 2 | 13 alpha/numerics |
| BI1 | Billing Account Number Identifier 1 | 1 alpha |
| BI2 | Billing Account Number Identifier 2 | 1 alpha |
| BOPI | Bulk Order Package Identifier | Up to 12 alpha/numerics |
| BULK VER | Bulk Version Identification | 2 numeric characters |
| CABLE ID | Cable ID | 5 alpha/numerics |
| CABLE ID2 | Cable Identification 2 | 5alpha/numerics |
| CC | Company Code | 4 alpha/numerics |
| CCNA | Customer Carrier Name Abbreviation | 3 alphas |
| CFA | Connecting Facility Assignment | Up to 42 alpha/numerics |
| CHAN/PAIR | Channel Pair | Up to 5 alpha/numerics |
| CHAN/PAIR2 | Channel Pair | Up to 5 alpha/numerics |
| СНС | Coordinated Hot Cut | 1 alpha |
| CKR | Customer Circuit Reference | Up to 41 alpha/numerics |
| D/TSENT | Date and Time Sent | 8 numerics |
| DD/CD | Due Date/Completion Date | Up to 10 alpha/numerics |
| DISC NBR | Disconnect Telephone Number | 10 numerics |
| DLNUM | Directory Listing Reference Number | 4 numerics |



| BCN Responses | | |
|----------------|---|---|
| Field Name | Field Definition | Data Characteristics |
| DLORD | Directory Listing Order Number | Up to 20 alpha/numerics |
| DNUM | Disconnect Reference Number | 5 numerics |
| DO | Digits Out | Up to 2 numerics |
| DOI | Degree of Indent | 1 numeric |
| DSGCON | Design/Engineering Contact | Up to 15 alpha/numerics |
| DSGCON TEL-NO. | Telephone Number DSGCON | Min 10 numerics or Max 15 alpha/numerics |
| DTGN | Trunk Group Number | Min 3 numerics Max 4 numerics |
| EAN | Existing Account Number | 10 numerics or 13 alpha/numerics |
| EATN | Existing Account Telephone Number | 10 numerics |
| EBD | Effective Bill Date | 8 numerics |
| ECCKT | Exchange Company Circuit ID | Up to 41 alpha/numerics |
| FDT | Frame Due Time | Up to 9 alpha/numerics |
| НА | Hunt Group Activity | 1 alpha |
| HID | Hunt Group Identifier | Up 3 alpha or 4 numerics |
| HNUM | Hunt Line Number | 5 numerics |
| HT | Hunt Telephone Number | Up to 15 alpha/numerics |
| HTSEQ | Hunt Sequence | 4 numerics |
| IBT | ISDN BRI Type | 1 numeric |
| INIT | Initiator Identification | Up to 15 alpha/numerics |
| INIT TEL-NO. | Initiator Telephone Number | Min 10 numerics or Max 15 alpha/numerics |
| ISPID | ISDN Service Profile Identification | Up to 14 numerics |
| LACT | Listing Activity Code | 1 alpha |
| LEAN | Line Existing Account Number | 10 or 13 alpha/numerics |
| LEATN | Line Existing Account Telephone Number | 10 numerics |
| LISTADR | Listed Address | Up to 150 alpha/numerics |



| BCN Responses | | |
|---------------|---|---------------------------------------|
| Field Name | Field Definition | Data Characteristics |
| LISTNM | Listed Name | Up to 252 alpha/numerics |
| LNEX | Line Number Extension Number- Svcs | 5 numerics |
| LNUM | Line Number Svcs | 5 numerics |
| LOCNUM (DID) | Location Number (DID) | 3 numerics |
| LOCNUM (HUNT) | Location Number (Hunt) | 3 numerics |
| LOCNUM (SVCS) | Location Number (SVCs) | 3 numerics |
| L-ORD | Loop Order Number | 8 alpha/numerics |
| LPHARSE | Listing Phrase | Up to 3 alpha/numerics |
| LSR NO. | Local Service Request Number | Up to 18 alpha/numerics |
| LST | Local Service Termination | 11 alpha/numerics |
| LTEXT | Listing Text | Up to 250 alpha/numerics |
| LTLI | Lead Telephone Line Identifier | 10 numerics |
| LTN | Listed Telephone Number | 10 numerics |
| LTXNUM | Line of Text Reference Number | 2 numerics |
| LTXTY | Listing Text Type | Up to 3 alphas |
| LTY | Listing Type | 1 numeric |
| MATN | Main/Alternate Telephone Number | 1 alpha |
| NNSP | New Network Service Provider Identification | 4 alpha/numerics |
| NOTYP | Number Type | 1 alpha |
| NPORD | Number Portability Order Number | Up to 20 alpha/numerics |
| NSTN | Non-Standard Telephone Number | 11 or 12 alpha/numerics or 3 numerics |
| ORD | Order Number | 8 alpha/numerics |
| OTN | Old Telephone Number | 10 numerics |
| OTNS | Old Telephone Numbers | 10 numerics or 15 alpha/numerics |
| PID | Personal Identifier | 4 numerics |
| PON | Purchase Order Number | Up to 16 alpha/numerics |



| BCN Responses | | | |
|---------------|---------------------------------------|---|--|
| Field Name | Field Definition | Data Characteristics | |
| PORTED NBR | Ported Telephone Number | Up to 15 alpha/numerics 10 numerics | |
| RELAY RACK | Relay Rack | Up to 10 alpha/numerics | |
| REP | Provider Contact Representative | Up to 15 alpha/numerics | |
| REP TEL-NO. | Telephone Number | 10 numerics | |
| RESID | Response Identifier | Up to 20 alpha/numerics | |
| RIN | Route Index Number | Min 3 numerics Max 4 numerics | |
| RTI | Route Index | Up to 6 alpha/numerics | |
| SAT | Subscriber Access Telephone Number | 10 numerics | |
| SHELF | Shelf | Up to 6 alpha/numerics 2 numerics or 6 alpha/numerics | |
| SLOT | Slot | 2 numeries or 6 alpha/numeries Up to 6 alpha/numeries | |
| SLTN | Shared Line Telephone Number | 12 alpha/numerics | |
| STATUS-CODE | Status Code | 2 alpha/numerics | |
| STATUS-MSG | Status MSG | Up to 100 alpha/numerics | |
| STYC | Style Code | 2 alphas | |
| SYSTEM ID | System Identification | 5 alpha/numerics | |
| TER | Terminal Numbers | Up to 10 alpha/numerics | |
| TERS | Terminal Numbers | Up to 10 alpha/numerics | |
| TGN | Trunk Group Number | Min 3 numerics Max 4 numerics | |
| TKID | Trunk ID | Up 10 alpha/numerics | |
| TKQ | Trunk Quantity | Up to 4 numerics | |
| TLI | Telephone Line Identifier | 10 numerics | |





| BCN Responses | | |
|----------------------------|------------------------|---|
| Field Name | Field Definition | Data Characteristics |
| TNS | Telephone Numbers | Up to 10 numerics or 15 alpha/numerics 10 numerics or 15 alpha/numerics |
| TOA | Type of Account | Up to 2 alphas |
| TRAN-ACK-TYPE | Trans-Ack-Type | 2 alpha/numerics |
| TRANS-SET- PURPOSE-CODE | Trans-Set-Purpose-Code | 2 alpha/numerics |
| VER | Version Identification | 2 numerics |
| WPP | White Page Products | Up to 3 alphas |



Reject / Clarification Notification (R/C)
This response provides the customer with information associated with an LSR which has been rejected or placed in clarification.

| Reject / Clarification Responses | | | |
|----------------------------------|---------------------------------------|---|--|
| Field Name | Field Definition | Data Characteristics | |
| ALI | Alpha Listing Identifier Code | Up to 3 alphas | |
| AN | Account Number | 10 or 13 alpha/numerics LNP = Up to 20 alpha/numerics | |
| ATN | Account Telephone Number | 10 numerics | |
| BAN1 | Billing Account Number 1 | 13 alpha/numerics | |
| BAN2 | Billing Account Number 2 | 13 alpha/numerics | |
| BI1 | Billing Account Number Identifier 1 | 1 alpha | |
| BI2 | Billing Account Number Identifier 2 | 1 alpha | |
| BOPI | Bulk Order Package Identifier | Up to 12 alpha/numerics | |
| BULK VER | Bulk Version Identification | 2 numeric characters | |
| CABLE ID | Cable ID | 5 alpha/numerics | |
| CABLE ID2 | Cable Identification 2 | 5 alpha/numerics | |
| CC | Company Code | 4 alpha/numerics | |
| CCNA | Customer Carrier Name Abbreviation | 3 alphas | |
| CFA | Connecting Facility Assignment | Up to 42 alpha/numerics | |
| CHAN/PAIR | Channel Pair | Up to 5 alpha/numerics | |
| CHAN/PAIR2 | Channel Pair | Up to 5 alpha/numerics | |
| СНС | Coordinated Hot Cut | 1 alpha | |
| CKR | Customer Circuit Reference | Up to 41 alpha/numerics | |
| D/TSENT | Date and Time Sent | 8 numerics | |
| DD/CD | Due Date/Completion Date | Up to 10 alpha/numerics | |
| DISC NBR | Disconnect Telephone Number | 10 numerics | |
| DLNUM | Directory Listing Reference Number | 4 numerics | |



| Reject / Clarification Responses | | | |
|----------------------------------|---------------------------------------|--|--|
| Field Name | Field Definition Data Characteristics | | |
| DLORD | Directory Listing Order Number | Up to 20 alpha/numerics | |
| DNUM | Disconnect Reference Number | 5 numerics | |
| DO | Digits Out | Up to 2 numerics | |
| DOI | Degree of Indent | 1 numeric | |
| DSGCON | Design/Engineering Contact | Up to 15 alpha/numerics | |
| DSGCON-TEL NO. | Telephone Number DSGCON | Min 10 numerics or Max of 15 alpha/numerics | |
| DTGN | Trunk Group Number | Min 3 numerics Max 4 numerics | |
| EAN | Existing Account Number | 10 numerics or 13 alpha/numerics | |
| EATN | Existing Account Telephone Number | 10 numerics | |
| EBD | Effective Bill Date | 8 numerics | |
| ECCKT | Exchange Company Circuit ID | Up to 41 alpha/numerics | |
| ERROR-CODE | Error Code | 5 alpha/numerics | |
| ERROR-MSG | Error Msg | Up to 264 alpha/numerics | |
| FDT | Frame Due Time | Up to 9 alpha/numerics | |
| FOC/CN-REMARKS | FOC/CN Remarks | Up to 320 alpha/numerics | |
| НА | Hunt Group Activity | 1 alpha | |
| HID | Hunt Group Identifier | Up to 3 alpha or 4 numerics | |
| HNUM | Hunt Line Number | 5 numerics | |
| HTN | Hunt Telephone Number | Up to 15 alpha/numerics | |
| HTSEQ | Hunt Sequence | 4 numerics | |
| IBT | ISDN BRI Type | 1 numeric | |
| INIT | Initiator Identification | Up to 15 alpha/numerics | |
| INIT-TEL NO. | Initiator Telephone Number | Min 10 numerics or Max 15 alpha/numerics | |
| ISPID | ISDN Service Profile Identification | Up to 14 numerics | |
| LACT | Listing Activity Code | 1 alpha | |



| Reject / Clarification Responses | | | |
|----------------------------------|--|---------------------------------------|--|
| Field Name | Field Definition | Data Characteristics | |
| LEAN | Line Existing Account Number | 10 or 13 alpha/numerics | |
| LEATN | Line Existing Account Telephone Number 10 numerics | | |
| LISTADR | Listed Address | Up to 150 alpha/numerics | |
| LISTNM | Listed Name | Up to 252 alpha/numerics | |
| LNEX | Line Number Extension Number- Svcs | 5 numerics | |
| LNUM | Line Number Svcs | 5 numerics | |
| LOCNUM (DID) | Location Number (DID) | 3 numerics | |
| LOCNUM (HUNT) | Location Number (Hunt) | 3 numerics | |
| LOCNUM (SVCS) | Location Number (SVCs) | 3 numerics | |
| L-ORD | Loop Order Number | 8 alpha/numerics | |
| LPHARSE | Listing Phrase | Up to 3 alpha/numerics | |
| LSR NO. | Local Service Request Number | Up to 18 alpha/numerics | |
| LST | Local Service Termination | 11 alpha/numerics | |
| LTEXT | Line of Text | Up to 250 alpha/numerics | |
| LTLI | Lead Telephone Line Identifier | 10 numerics | |
| LTN | Listed Telephone Number | 10 numerics | |
| LTXNUM | Line of Text Reference Number | 2 numerics | |
| LTXTY | Listing Text Type | Up to 3 alphas | |
| LTY | Listing Type | 1 numeric | |
| MATN | Main/Alternate Telephone Number | 1 alpha | |
| NNSP | New Network Service Provider Identification | 4 alpha/numerics | |
| NOTYP | Number Type | 1 alpha | |
| NPORD | Number Portability Order Number | Up to 20 alpha/numerics | |
| NSTN | Non-Standard Telephone Number | 11 or 12 alpha/numerics or 3 numerics | |
| ORD | Order Number | 8 alpha/numerics | |
| OTN | Old Telephone Number | 10 numerics | |



| Reject / Clarification Responses | | | |
|----------------------------------|---------------------------------------|---|--|
| Field Name | Field Definition | Data Characteristics | |
| OTNS | Old Telephone Numbers | 10 numerics or 15 alpha/numerics | |
| PID | Personal Identifier | 4 numerics | |
| PON | Purchase Order Number | Up to 16 alpha/numerics | |
| PORTED NBR | Ported Telephone Number | Up to 15 alpha/numerics 10 numerics | |
| RELAY RACK | Relay Rack | Up to 10 alpha/numerics | |
| REP | Provider Contact Representative | Up to 15 alpha/numerics | |
| REP TEL-NO. | Telephone Number | 10 numerics | |
| RIN | Route Index Number | Min 3 numerics Max of 4 numerics | |
| RNUM | Reference Number | 5 numerics | |
| RTI | Route Index | Up to 6 alpha/numerics | |
| SAT | Subscriber Access Telephone Number | 10 numerics | |
| SHELF | Shelf | Up to 6 alpha/numerics 2 numerics or 6 alpha/numerics | |
| SLOT | Slot | 2 numerics or 6 alpha/numerics Up to 6 alpha/numerics | |
| SLTN | Shared Line Telephone Number | 12 alpha/numerics | |
| STATUS-CODE | Status Code | 2 alpha/numerics | |
| STATUS-MSG | Status MSG | Up to 100 alpha/numerics | |
| STYC | Style Code | 2 alphas | |
| SYSTEM ID | System Identification | 5 alpha/numerics | |
| TER | Terminal Numbers | Up to 10 alpha/numerics | |
| TERS | Terminal Numbers | Up to 10 alpha/numerics | |
| TGN | Trunk Group Number | Min 3 numerics Max 4 numerics | |
| TKID | Trunk ID | Up to 10 alpha/numerics | |
| TKQ | DID Trunk Quantity | Up to 4 numerics | |
| | | | |





| Reject / Clarification Responses | | | |
|----------------------------------|---------------------------|---|--|
| Field Name | Field Definition | Data Characteristics | |
| TLI | Telephone Line Identifier | 10 numerics | |
| TNS | Telephone Numbers | Up to 10 numerics or 15 alpha/numerics 10 numerics or 15 alpha/numerics | |
| TOA | Type of Account | Up to 2 alphas | |
| TRAN-ACK-TYPE | Tran-Ack-Type | 2 alpha/numerics | |
| TRANS-SET- PURPOSE-CODE | Trans-Set-Purpose-Code | 2 alpha/numerics | |
| VER | Version Identification | 2 numerics | |
| WPP | White Page Products | Up to 3 alphas | |



CCP 1438 Attachment Listed Below

RNUM LOH Version 14.0A Data Dictionary: DID/PBX/DOD Resale Page

(Common Section)

Reference Number (DIDPBXDOD Page)

Identifies the first line or trunk as a unique number and each additional occurrence as a unique **Definition**

number.

Def Notes None

Valid Entries Manual: 0-9999

Electronic: 0-99999

VE Notes None

Data Charact Manual: 4 alpha/numeric characters

Electronic: 5 alpha/numeric characters

Examples 0023 Manual: Electronic: 00023

Note 1: RNUM is required for REQTYP N. **CU Notes**

Bus Rules Rule 1: The RNUM is Customer assigned.

Rule 2: Once RNUM is generated it cannot be changed and is retained through completion of the

Rule 3: The values are to be assigned consecutively and must be unique throughout the request.

RNUM (DID Telephone Number Section)

Reference Number (DIDPBXDOD Page)

Identifies the first line or trunk as a unique number and each additional occurrence as a unique Definition

number.

Def Notes None

Valid Entries Manual: 0-9999

Electronic: 0-99999

VE Notes None

Data Charact Manual: 4 alpha/numeric characters

Electronic: 5 alpha/numeric characters

Examples Manual: 0023

Electronic: 00023





LOH Version 14.0A Data Dictionary: DID/PBX/DOD Resale Page

CU Notes None

Bus Rules Rule 1: The RNUM is Customer assigned.

Rule 2: Once RNUM is generated it cannot be changed and is retained through completion of the

Rule 3: The values are to be assigned consecutively and must be unique throughout the request. Rule 4: When RNUM is populated at the DID/DOD Telephone Number Section Level it must match

RNUM

in the common secton.

Rule 5: When RNUM is not populated at the DID/DOD Telephone Number Section Level it will default

to

the RNUM in the common section.

RNUM (Feature Section)

Reference Number (DIDPBXDOD Page)

Identifies the first line or trunk as a unique number and each additional occurrence as a unique **Definition**

number.

Def Notes None

Valid Entries Manual: 0-9999

Electronic: 0-99999

VE Notes None

Manual: 4 alpha/numeric characters Electronic: 5 alpha/numeric characters **Data Charact**

Examples Manual: 0023

Electronic: 00023

Note1: Prohibited when the TACT is D or P. **CU Notes**

Note 2: Prohited when the TACT is G and the AD is A. Note 3: Prohibited when the TACT is W and the AD is B.

Note 4: Prohibited when the TNA is D.

Bus Rules Rule 1: The RNUM is Customer assigned.

Rule 2: Once RNUM is generated it cannot be changed and is retained through completion of the

Rule 3: The values are to be assigned consecutively and must be unique throughout the request.

Rule 4: When RNUM is populated at the DID/DOD Telephone Number Section Level it must match

RNUM

in the common section.

Rule 5: Additional DID/DOD/PBX forms must be completed for each RNUM.





LOH Version 14.0A Data Dictionary: DID/PBX/DOD Resale Page

RNUM (Transfer Of Calls Detail Section)

Reference Number (DIDPBXDOD Page)

Definition Identifies the first line or trunk as a unique number and each additional occurrence as a unique

number.

Def Notes None

Valid Entries Manual: 0-9999

Electronic: 0-99999

VE Notes None

Manual: 4 alpha/numeric characters
Electronic: 5 alpha/numeric characters **Data Charact**

Examples 0023 Manual:

Electronic: 00023

CU Notes None

Bus Rules Rule 1: The RNUM is Customer assigned.

Rule 2: Once RNUM is generated it cannot be changed and is retained through completion of the

Rule 3: The values are to be assigned consecutively and must be unique throughout the request.

Rule 4: When RNUM is populated at the DID/DOD Telephone Number Section Level it must match

RNUM in the common section.

RNUM (Trunk Service Detail Section)

Reference Number (DIDPBXDOD Page)

Identifies the first line or trunk as a unique number and each additional occurrence as a unique **Definition**

number.

Def Notes None

Valid Entries Manual: 0-9999

Electronic: 0-99999

VE Notes None

Data Charact

Manual: 4 alpha/numeric characters
Electronic: 5 alpha/numeric characters

0023 **Examples** Manual:

Electronic: 00023





LOH Version 14.0A Data Dictionary: DID/PBX/DOD Resale Page

CU Notes None

Bus Rules Rule 1: The RNUM is Customer assigned.

Rule 2: Once RNUM is generated it cannot be changed and is retained through completion of the

Rule 3: The values are to be assigned consecutively and must be unique throughout the request. Rule 4: When RNUM is populated at the DID/DOD Telephone Number Section Level it must match

RNUM

in the common secton.



CCP 1431 Attachment Listed Below

RORD

Related Order Number (LSR Page)

Definition Identifies a related provider order number

Def Notes None

Valid Entries None

VE Notes None

Data Charact Up to 17 alpha/numeric characters

Examples 1234
CU Notes None

Bus Rules Rule 1: If related PONs are sent separately, and the customer has already received the FOC on the

first PON, then the related order number should be populated in this field.

Manual:

Rule 2: When the 2nd character of the TOS is P or R and the end user is moving this field must be populated with LSTNPSO.





LOH Version 14.0A Data Dictionary: Local Service Request Page

REMARKS

Remarks (LSR Page)

Definition Identifies a free flowing field which can be used to expand upon and clarify other data on this

form/screen.

Def Notes None Valid Entries None

VE Notes NOTE 1: Virgules (/) and asterisks (*) are not allowed in this field.

Data Charact Manual: Up to 160 alpha/numeric characters

Electronic: Up to 240 alpha/numeric characters

Examples SUP DELETED ESX ESF TN 111-456-7890

CU Notes Note 1: Required when the 2nd character of the TOS is "R" and the ACT = C, N, P, Q or V.

Bus Rules Rule 1: Virgules (/) and asterisks (*) are not allowed in this field.

Rule 2: The CLEC may enter Remarks which is a free flowing field which may be used to expand or

text data on the LSR.

Rule 3: BellSouth® does not edit this field for alpha/numeric content.

Rule 4: On REQTYP A where TOS 2nd character = P or R and the splitter resides inside the

DLEC cage (Splitter LOC I), populate this field with CTI = B.
Rule 5: On REQTYP A where TOS 2nd character = P or R and the splitter resides inside the DLEC cage (Splitter LOC I), populate this field with CABLE ID2. (DLEC Collocated Cable ID-

indicates CA for voice only cross connect).

Rule 6: On REQTYP A where TOS 2nd character = P or R and the splitter resides inside the

DLEC cage (Splitter LOC I), populate with CHAN/PR2 (DLEC Collocated Cable ID indicates CA

for voice only cross connect).

Rule 7: On REQTYP A where TOS 2nd character = P or R and the splitter resides inside the

age (Splitter LOC I), populate this field with RESID = FRN.

Rule <u>84</u>: When ordering SynchroNet®, populate this field with CKL2 information;

i.e.- End User Name, End User Address, Contact Person, Contact Telephone Number.



TOS

Type of Service (LSR Page)

Definition Identifies the type of service for the line ordered.

Def Notes NOTE 1: The type of service identifies the end user account as business, residential or government.

Valid Entries 1st Character (type)

1 = Business * 2 = Residence 3 = Government 4 = Coin**

2nd Character (product)

A = Multi-Line (Not Applicable for Complex Service.) B = Single Line (Not Applicable for Complex Service.)*

C = Coin**

D = All other complex services

E = BellSouth® Centrex ®, ESSX®, and MultiServ®

H = ISDN-BRI J = PBX Trunk P = LINE SPLITTING

Q = DIDR = Line Share

- (hyphen) = not applicable

9 = EELs

3rd Character (class) M = Measured F = Flat Rate * G = Message

- (hyphen) = not applicable

4th Character

Based DLEC Owned Splitter

W = WATS

S = Toll Free Dialing

R = Remote Call Forwarding

F = FXS (Foreign Exchange Service)

Y = Hotel/Motel Z = Hospital

- (hyphen) = not applicable

VE Notes

NOTE 1: The 4th character of TOS values of W, S or R is not valid for electronic ordering.

NOTE 2: The 3rd character of this field must not be F when the REQTYP is F.

NOTE 3: The 2nd character of TOS must be a (Hyphen) when the REQTYP is J.

NOTE 4: The 3rd character of TOS must be a (Hyphen) when the REQTYP is J or A. NOTE 5: When the 1st character of TOS is 2, the only valid entry for the 2nd character is A, B, H, J,

NOTE 6: When the 1st character of the TOS is 3 the 2nd character of TOS must not be R.

NOTE 7: When 1st character of the TOS is 1, 2 or 3, the 2nd character must not be C.

NOTE 8: When the 1st character of the TOS is '4', then the 2nd character must be C.

NOTE 9: If a request is submitted and the RPON field is populated, the TOS must be as follows:

Note 10: When the 4th character of this field is N, the LSR must be submitted manually. Note 11: The fourth character of N is prohibited in this field when the 2nd character of this field is not P or R.

Data Charact - 1st character 1, 2 or 4 4 alpha/numeric characters

- 2nd character A, B, C, H, J, P or R

- 3rd character M, F, G or - (Hyphen) 1AM-Examples

- 4th Character - (Hyphen)

CU Notes None

Rule 1: For REQTYP A, Designed Loops, the 2nd character of the TOS should indicate multi-line



ATTACHMENT SN91083858

or single line based on the number of circuits being requested on the LSR, except for Line Sharing, Line Splitting and EELs.

Rule 2: For REQTYP B and C, the TOS field must reflect the service that is currently on the BellSouth CSR.

Rule 3: If the data in the LNECLS SVC field is a business class of service then the first character of the TOS must be 1.

Rule 4: If the data in the LNECLS SVC field is a residence class of service, then the first character of the TOS must be 2.

Rule 5: The Fourth Character in the this field is only valid on Manually processed LSRs, prohibited with REQTYP B and C/NPT = D (LNA).

Electronic:

Rule 6: [BULK] For UNE to UNE BULK Ordering, TOS (Default) field is required once for every UNE to UNE.

BULK request. Note: If there is a mixture of account classes of service, TOS (Override) may be shown per EATN.

Rule 7: [BULK] TOS (Default) For UNE to UNE BULK Ordering Note: If TOS entered at the BULK [Header] level, then all EATNs on BULK request will default to this TOS value.

Rule 8: [BULK] TOS (Override) is optional for UNE BULK Ordering. Note: Overridable at the Account level.





CTI

Connection Type Indicator (LS Page)

Definition Identifies the configuration of the facility connection assignment.

NOTE 1: This information is provided when the customer has assignment control. **Def Notes**

NOTE 2: Up to four iterations may be requested.

Valid Entries Entry Description

Data and Voice

В Voice С Data

VE Notes None

Data Charact 1 alpha character

Examples

CU Notes Manual

Note 1: Required when the 2nd character of the TOS is "P" of "R" and the product is CO Based

DLEC

Owned Splitter.

Bus Rules Manual

Rule 1: When the CTI field is populated, for each occurrence of CTI, there must be a matching occurrence of CABLE ID and CHAN/PAIR.



CCP 1435 Attachment Listed Below

pages 8-22 and 8-23

LSR Processing Interval Calculation

The table below identifies the targeted LSR processing interval for the LSR based on the submittal method.

| LSR Submittal Method* | Targeted LSR Processing Interval |
|--|----------------------------------|
| Electronic flow-through | 3 business hours |
| Electronic fallout to center | 10 business hours |
| Manual | 24 business hours |
| *When Standard Interval is shown as "negotiated" | Two business days |

Version 13.0C. TCIF9 / LSOG4

DDD Calculation

- 1. For LSRs submitted electronically and qualifying for flow-through/electronic processing, the CLEC should reflect the standard interval as the desired due date.
- 2. If an LSR is submitted manually or electronically and requires manual intervention, the LCSC will apply the standard interval that is applicable when the LSR is processed.
- (a) If the DDD requested is less than the standard interval, the LCSC will apply the standard interval.

BellSouth Local Ordering Handbook

Section 8 – Interval Guide

- (b) If the DDD requested is equal to or greater than the standard interval, the LCSC will apply the DDD from the LSR.
- 3. Intervals are based on business days, excluding Saturdays for business lines and Sunday and holidays for all lines.

- 1. For LSRs submitted electronically and qualifying for flow-through/electronic processing, the CLEC should reflect the standard interval as the desired due date.
- 2. If an LSR is submitted manually or electronically and requires manual intervention, the LCSC will apply the standard interval that is applicable when the LSR is processed.
- (a) If the DDD requested is less than the standard interval, the LCSC will apply the standard interval.
- (b) If the DDD requested is equal to or greater than the standard interval, the LCSC will apply the DDD from the LSR.



3. Intervals are based on business days, excluding Saturdays for business lines and Sunday and holidays for all lines.

| Product Quantity Standard | | |
|----------------------------------|-------------|-------------------|
| Interval | | |
| Number Changes | Per account | Same business day |
| Line Features (see Note) | Per account | Same business day |
| Call Waiting Deluxe | Per account | |
| | | Same business day |
| Caller ID Per account | Per account | Same business day |
| Enhanced Caller ID | Per account | Same business day |
| MemoryCall | Per account | Same business day |
| RingMaster | Per account | Same business day |
| Non-Dispatch Switch with Changes | Per account | Same business day |

Intervals are based on business days, excluding Saturday, Sunday and holidays.

DDD Calculation

- 1. For LSRs submitted electronically and qualifying for flow-through/electronic processing, the CLEC should reflect the standard interval as the desired due date.
- 2. If an LSR is submitted manually or electronically and requires manual intervention, the LCSC will apply the standard interval that is applicable when the LSR is processed.
- (a) If the DDD requested is less than the standard interval, the LCSC will apply the standard interval.
- (b) If the DDD requested is equal to or greater than the standard interval, the LCSC will apply the DDD from the LSR.
- Intervals are based on business days, excluding Saturdays for business lines and Sunday and holidays for all lines.

- 1. For LSRs submitted electronically and qualifying for flow-through/electronic processing, the CLEC should reflect the standard interval as the desired due date.
- 2. If an LSR is submitted manually or electronically and requires manual intervention, the LCSC will apply the standard interval that is applicable when the LSR is processed.
- (a) If the DDD requested is less than the standard interval, the LCSC will apply the standard interval.
- (b) If the DDD requested is equal to or greater than the standard interval, the LCSC will apply the DDD from the LSR.



Intervals are based on business days, excluding Saturdays for business lines and Sunday and holidays for all lines.

DDD Calculation

- 1. For LSRs submitted electronically and qualifying for flow-through/electronic processing, the CLEC should reflect the standard interval as the desired due date.
- 2. If an LSR is submitted manually or electronically and requires manual intervention, the LCSC will apply the standard interval that is applicable when the LSR is processed.
- (a) If the DDD requested is less than the standard interval, the LCSC will apply the standard interval.
- (b) If the DDD requested is equal to or greater than the standard interval, the LCSC will apply the DDD from the LSR.
- 3. Intervals are based on business days, excluding Saturdays for business lines and Sunday and holidays for all lines.

The table below identifies the DDD intervals.

ACT of C, P, V, W (Lines and Line Features)

| Product | Quantity | Standard Interval | Project Managed |
|------------------------|------------|-------------------|-----------------|
| Local Exchange Line- | 1-25 lines | | |
| Residence and Business | | Same business | |
| | | Day | |
| | 25 + lines | Negotiated | Y |
| UNE P Remote Call | 1+ | Negotiated | N |
| Forwarding | | | |

- 1. For LSRs submitted electronically and qualifying for flow-through/electronic processing, the CLEC should reflect the standard interval as the desired due date (DDD).
- 2. The LCSC will apply the standard interval as follows:
- (a) When DDD is less than the standard interval, BellSouth will apply the standard interval.
- (b) When the DDD is equal to or greater than the standard interval, BellSouth will apply the DDD as shown on the LSR.
- 3. In all cases, a later due date than the standard interval may be requested by the CLEC and indicated in the DDD field of the LSR.
- 4. When a targeted LSR processing interval is listed on the interval chart, it should be added to the standard interval when calculating the DDD. (See UNE interval table.)



Intervals are based on business days, excluding Saturday, Sunday and holidays.

DDD Calculation

- 1. For LSRs submitted electronically and qualifying for flow-through/electronic processing, the CLEC should reflect the standard interval as the desired due date (DDD).
- 2. The LCSC will apply the standard interval as follows:
- (a) When DDD is less than the standard interval, BellSouth will apply the standard interval.
- (b) When the DDD is equal to or greater than the standard interval, BellSouth will apply the DDD as shown on the LSR.
- 3. In all cases, a later due date than the standard interval may be requested by the CLEC and indicated in the DDD field of the LSR.
- 4. When a targeted LSR processing interval is listed on the interval chart it should be added to the standard interval when calculating the DDD.
- 5. All complex services with the exception of PBX trunks are project managed. Please contact your project manager.
- Intervals are based on business days, excluding Saturday, Sunday and holidays.

- 1. For LSRs submitted electronically and qualifying for flow-through/electronic processing, the CLEC should reflect the standard interval as the desired due date (DDD).
- 2. The LCSC will apply the standard interval as follows:
- a. When DDD is less than the standard interval, BellSouth will apply the standard interval.
- b. When the DDD is equal to or greater than the standard interval, BellSouth will apply the DDD as shown on the LSR.
- 3. In all cases, a later due date than the standard interval may be requested by the CLEC and indicated in the DDD field of the LSR.
- 4. When a targeted LSR processing interval is listed on the interval chart it should be added to the standard interval when calculating the DDD.
- 5. Intervals are based on business days, excluding Sunday and holidays.



CCP 1443 Attachment Listed Below

MI

Migration Indicator (LSR Page)

Identifies the type of account level activity when lines/numbers are converting from one LSP to another LSP.

None

Entry Description

A Partial migration converting lines/numbers to a new account

B Partial migration converting lines/numbers to an existing account

C Full migration converting lines/numbers to a new account

D Full migration converting lines/numbers to an existing account

Manual:

NOTE 1: Valid entries of "A" and "B" are prohibited when the MEU field is populated and the request is for a UNE P-Complex PBX ON/OFF Premise extension/DPA.

NOTE 2: When A or B is populated in this field and the REQTYP N, the LSR must be submitted manually.

Electronic:

NOTE 1: When the valid entry is A or B there must be at least one line remaining (not migrating) on the existing CSR.

NOTE 2: When the valid entry is "C" or "D" all lines must either migrate, or be disconnected, there must not be any lines remaining on the existing CSR.

NOTE 3: For the following products the only valid entries for this field are C or D

- Digital Data Designed (DS1)
- NON-Designed UCL-ND
- EELs
- Line Share
- DID

NOTE 4: For a Wireless Type 1 Port, the MI field valid values must be A or B.

Manual:

NOTE 5: Valid entries of "A" and "B" are prohibited when the MEU field is populated and the request is for a UNE P-Complex PBX ON/OFF Premise extension/DPA.

1 alpha character

Α

Note 1: Required when the ACT is V.

Note 2: Prohibited when the ACT is W.

Manual¹

Note 3: Prohibited when the REOTYP is M and the TOS is 1DM-, 1EM- or 1HM.

Note 4: Prohibited when the REQTYP is N and the valid values of B or C is indicated in the P field

Note 5: Prohibited with REQTYP E for Frame Relay, SMARTRing and LightGate.

Note 6: Prohibited with REQTYP K.

None

Definition

Definition Notes:

Valid Entries

Valid Entry Notes:





Data Characteristics Examples Conditional Usage Notes Business Rules